# **Public Accountability Board**



Meeting Date: 29<sup>th</sup> October 2019 13:30



## Agenda



## **C**aring About the Vulnerable





0

## Ambitious Collaboration

**R**einforcing Local Policing

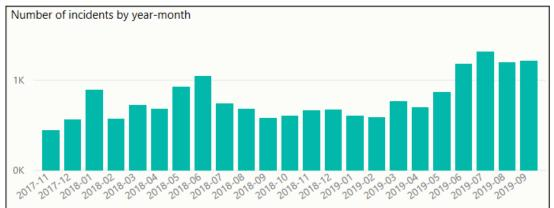




Enhancing the Customer Experience

### **Mental Health**

#### Occurrences involving a person(s) with a mental health qualifier



- There are significant increases in occurrences with Mental Health tags in the last 4 months. This is in part due to increased tagging of these incidents, allowing for a better, more tailored approach in initial response.
- Incidents with a Mental Health tag have accounted for 10.5% of all incidents in the last 22 months

#### Incidents with highest number of Mental Health Tag (Nov '17 – Sep '19)

Description	Volume with mental health tag	% of All Type of Incidents
CONC SAFETY/TRAPPED/INJ/ILL	9970	41.34%
MISSING PERSON	1046	30.61%
DOMESTIC INCIDENT	1505	15.01%
VIOLENCE	1661	10.96%
ASB NUISANCE	1206	6.21%

Incident data (left) relates to the initial police response where Mental health presented and was tagged on the incident

#### Use of police custody as a place of safety

Police custody must only be used for s136 MHA detainees in highly exceptional circumstances, e.g. genuinely unmanageable risks of resistance, aggression, violence or escape, or if also detained for an offence. We scrutinise every use of custody in these circumstances. Further details are included on the following slide.

s136 Detentions (Police Custody)	Oct-18	Nov-18	Dec-18	Jan-19	Feb-19	Mar-19	Apr-19	May-19	Jun-19	Jul-19	Aug-19	Sep-19
Under 18	0	0	0	0	0	0	0	0	0	0	0	0
Aged 18 or Over	0	1	4	2	2	3	0	2	1	1	1	2
Total	0	1	4	2	2	3	0	2	1	1	1	2

## s136 – September 2019



#### By Occurrence Type

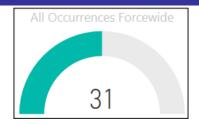
Closing Code Desc	Occs
CONC SAFETY/TRAPPED/INJ/ILL	22
VIOLENCE	4
DOMESTIC INCIDENT	2
NUISANCE	1
POLICE GENERATED ACTIVITY	1
SUS CIRCS/INSECURE PREM/VEH	1
Total	31

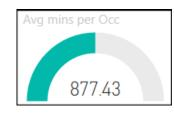
#### Gender/Age Breakdown and Repeat Nominals



#### Mode of Transport

Method of Transport to HBPoS			
Ambulance	Caged police vehicle	Uncaged P	
			1
15	9	5	1



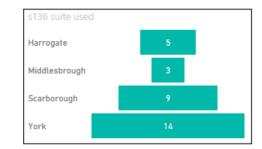


- September 2019 was higher in volume than the average incident volume levels
- There were 3 detainees required to be taken out of the county this month
- 2 individuals had repeat s136 detentions in September 2019.
- 14 incidents required Police transportation:
  - 12 following Risk assessment
  - 1 Ambulance refused to convey due to aggressive behaviour
  - 1 No Ambulance available within 30mins

#### Outcomes

Outcome	Totals
Formal Admission	11
Open to services, returned to the community with follow up by current service	8
Returned to the community with follow up arranged at assessment	6
Informal Admission	4
Not open to services. Returned to the community without follow up	2
Total	31

#### **HBPoS Usage**

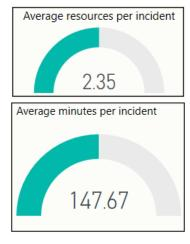


## Force Levels (Incidents and Crimes Committed September 2019)

#### Count of all Incidents and type



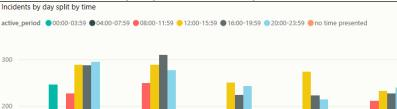
#### **Average Officers and Time Spent**



#### **Incident Volumes by Date**



#### **Incident Volumes by Day and Time Group**



Sunday Monday Thursday Saturday Tuesday Wednesday Friday

#### Volume by Crime type

Chine	2013 03
Arson & Criminal Damage	431
Burglary	309
Drug Offences	114
Fraud	305
Misc Crimes Against Society	41
Possession Of Weapons	24
Public Order Offences	260
Robbery	19
Sexual Offences	77
Theft	856
Vehicle Offences	190
Violence Against The Person	1211
Total	3837

Crime

#### **Highest Wards by volume of Crime**

Guildhall Inner (NYP)	Low Harr	Selby South	Clifton
212	123	Westfield	Central
Castle	Huntingt		TL C
179		Heworth	The Gro

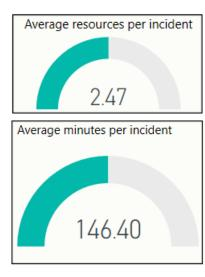
100

## City Command (Incidents and Crimes Committed September 2019 – York and Selby)

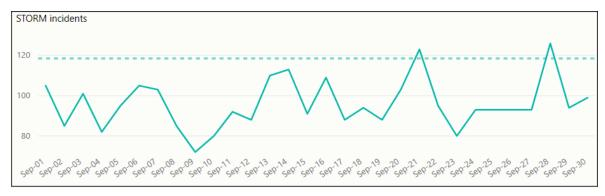
#### Count of all Incidents and type



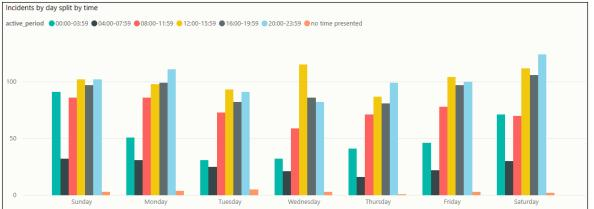
#### **Average Officers and Time Spent**



#### **Incident Volumes by Date**



#### **Incident Volumes by Day and Time Group**



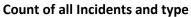
#### Volume by Crime type

Crime	2019-09
Arson & Criminal Damage	153
Burglary	120
Drug Offences	47
Fraud	95
Misc Crimes Against Society	15
Possession Of Weapons	13
Public Order Offences	119
Robbery	7
Sexual Offences	15
Theft	390
Vehicle Offences	74
Violence Against The Person	457
Total	1505

#### **Highest Wards by Crime Volume**

Guildhall Inner (NYP)	Huntington and New Ea	Westfield	Clifton
	91		69
	Selby South	Heworth	The Groves (NYP)
212	86	77	62

## **Coastal Command (Incidents and Crimes Committed September 2019 – Scarborough and Ryedale)**





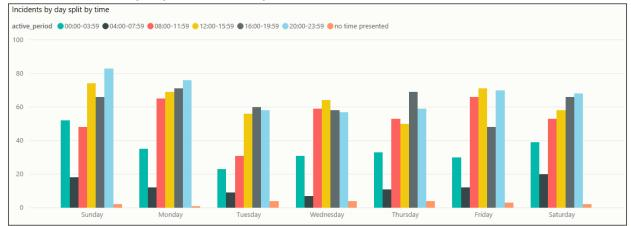
#### Average Officers and Time Spent



#### Incident Volumes by Date



#### **Incident Volumes by Day and Time Group**



#### Volume by Crime type

Crime	2019-09
Arson & Criminal Damage	113
Burglary	43
Drug Offences	18
Fraud	70
Misc Crimes Against Society	10
Possession Of Weapons	5
Public Order Offences	74
Robbery	4
Sexual Offences	26
Theft	150
Vehicle Offences	35
Violence Against The Person	327
Total	875

#### **Highest Wards by Crime Volume**

Castle	Central	Eastfield	North Bay
			43
			Woodlands
179	64	59	36



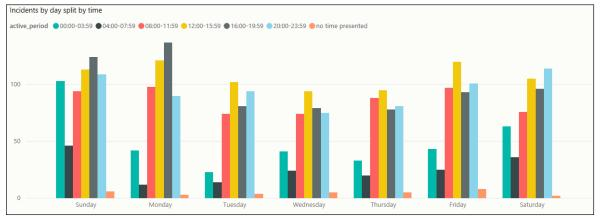
#### **Average Officers and Time Spent**



**Incident Volumes by Date** 



#### **Incident Volumes by Day and Time Group**



#### Volume by Crime type

Cri Ar

D

Mi

Pu Ro Se Τŀ

Total

ime	2019-09
son & Criminal Damage	165
irglary	146
ug Offences	49
aud	140
isc Crimes Against Society	16
ssession Of Weapons	6
blic Order Offences	66
bbery	8
xual Offences	37
eft	317
hicle Offences	80
olence Against The Person	424

2010 00

1454

#### **Highest Wards by Crime Volume**

Low Harrogate	Starbeck	Thirsk	Knaresb	Granby
	50	39	38	37
	High Harrog	Northall	Ripon M	Woodfi
123	48	39	37	35

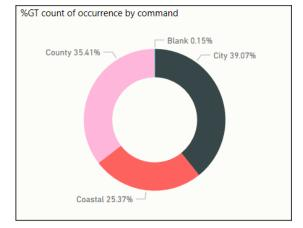
## **CRIME – Financial Year to Date Comparison (Crimes Committed)**

	Apr-Sep '17	Apr-Sep '18	Apr-Sep '19	% Diff (2019 compared 2018)
Arson & Criminal Damage	3032	3138	2907	-7.4%
Burglary	1809	1902	1963	3.2%
Drug Offences	767	870	796	-8.5%
Misc Crimes Against Society	408	328	394	20.1%
Possession Of Weapons	106	155	159	2.6%
Public Order Offences	854	1214	1588	30.8%
Robbery	82	117	111	-5.1%
Sexual Offences	614	635	640	0.8%
Theft: All Other Theft	2268	2535	2324	-8.3%
Theft: Bicycle Theft	603	675	589	-12.7%
Theft: Shoplifting	2401	2279	2321	1.8%
Theft: Theft From Person	189	253	283	11.9%
Vehicle Offences	1196	1243	1137	-8.5%
Violence Against The Person	5504	7065	7747	9.7%
Grand Total	19833	22409	22959	2.5%

#### % Split of Crime Types

Violence Against The Person	Theft	Arson & Criminal Damage	Vehicle Offences	Public O	
			5.42%	4.85%	
		13.94%	Drug Offences		Mi
		Burglary			
		burgiary	3.58%		
			Sexual Offences		1
29.70%	25.00%	8.93%	2.92%	Posse	Ro

#### % split of all crimes by Command



## **CRIME FOCUS – Financial Year To Date**

				& RICH SNC	Apr-Sep '19	% diff Same Period '18					0	SCAR & RYE SNC	Apr-Sep '19	% diff Same Period '18
			CRIME		2768	7.3%	en	n.A					A	Pe
	1		Burgla		224	-3.9%	8		5			CRIME	5977	7.6%
	1		Theft:		337	5.3%			5-			Burglary	369	-0.8%
	3			Shoplifting	191	3.8%			in i			Theft: Other	562	-10.8%
-	6			al Damage	394	-7.1%			e har			Theft: Shoplifting	538	7.0%
	2		•	Offences	94	34.3%			1 6			Criminal Damage	814	2.5%
	1		Violen	ce Offences	1025	16.2%			<u>``</u>			Drug Offences	228	-9.2%
-	<u>}.</u>				, and the second				5		~	Violence Offence	s 225(	9.3%
CRAVEN SNC	Apr-Sep '19	% diff Same rriod '18	~			la	m		YORK SNC	Apr-Sep '19	% diff Same Period '18		~	2
CRAVENSIVE	Apr.	% dif Same Period	~~~~~~~~~~~~~~~~~~~~~~~~~~~~~~~~~~~~~~	1				C	RIME	6636	-0.1%	2		Second Second
CRIME	1164	-0.9%		and the second sec				1	Burglary	443	-5.1%			
Burglary	183	7.0%		5				1	Theft: Other	656	-4.5%			
Theft: Other	116	-29.3%		É					Theft: Shoplifting	916	16.8%	~ ć		
Theft: Shoplifting	95	6.7%		- 1		•	8		Criminal Damage	743	-10.7%			
Criminal Damage	128	-12.9%		HARROO	ATE	Apr-Sep '19	% diff Same Period '18	1	Drug Offences	224	-17.3%			8
Drug Offences	31	-27.9%	f	HANNOC		Apr ,1	% Sal	- 1	Violence Offences	2042	2.1%	SELBY SNC	Sep 9	liff ne d '1
Violence Offences		23.5%		CRIME		4131	<b>م</b> -2.1%		13.	1		SELBY SINC	Apr-Sep '19	% diff Same Period '18
	001	2010/0	L	Burglary		434	-3.1%	- {	× ~~	~~7			· ·	
			A	Theft: Oth	≏r	456	-0.9%	S.		1			2250	2.3%
				Theft: Sho		418	-0.3%			- 7		Burglary	308	48.1%
				Criminal D		547	-12.3%					Theft: Other	194	-28.1%
				Drug Offer	-	150	-12.5%		2	5		Theft: Shoplifting	162	-37.2%
				Violence C			-3.8% 14.1%		L.	3	3	Criminal Damage	281	-10.2%
				violence C	nences	1200	14.1/0		- P - A	and the second second		Drug Offences	68	-9.3%
									(mo			Violence Offences	765	11.2%

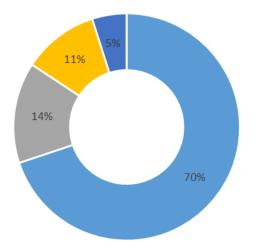
## ANTI SOCIAL BEHAVIOUR, PUBLIC SAFETY & WELFARE

## AND CASUALTIES FROM ROAD TRAFFIC COLLISIONS THAT ARE KILLED & SERIOUSLY INJURED

				HAM & RICH SNC	٩	% diff Same Period '18				$\sim$	~	eb	ff e 18
			AS PS	SB SW	1319 6554	-23.7%	um .	5	<u>~</u>	-5	SCAR & RYE SNO	Apr-Sep '19	% diff Same Period '18
	100			Missing Person	137	2.2%	100		ن		ASB	3279	
	5			Concern Safety	1395	4.7%					PSW	11047	
	<i>b</i>		1	Domestic Inc	317	-4.2%		m i			Missing Person	450	20.0%
<			К	51	175	13.6%		6 57			Concern Safety	2689	
	7							l, T			Domestic Inc	709	-16.5%
	ł										кы	205	-1.4%
~~^~	ep be	% diff Same Period '18	Û		2	M	_	YORK SNC	Apr-Sep '19	% diff Same Period '18		~	5
CRAVEN SNC	Apr-Sep '19	% diff Same eriod '1	C	<u>`</u>			1	ASB	3506	-17.4%		3 ~	·
					0	8	1	PSW	11754	4.2%		r	
ASB	461	-32.1%		HARROGATE	Apr-Sep '19	% diff Same Period '18	- T.	Missing Person	346	3.6%			
PSW	2366	1.6%			, Apr	% Sa Perio		Concern Safety	2790	-3.5%	5	_	00
Missing Person	54	-8.5%		ASB	2231	-11.6%		Domestic Inc	609	-23.9%	SELBY SNC	Apr-Sep '19	% diff Same Period '18
Concern Safety	530	-13.5%		PSW	8176	3.1%	-	KSI	236	4.0%	SELDT SINC	Apr. ,1	% c Saı erio
Domestic Inc <b>KSI</b>	102 83	-16.4% -24.5%		Missing Person	298	-17.7%	and the	\	1		ASB	1169	<b>م</b> -14.5%
KJI	05	-24.3%		Concern Safety	1703	-8.8%	Ľ.,	17-1	7		PSW	4173	-2.0%
		- N		Domestic Inc	431	-9.3%		1 w	~~?		Missing Person	107	-13.0%
			<b>V</b> .	KSI	189	0.0%	5		1		Concern Safety	949	-6.2%
								2	2		Domestic Inc	279	-9.1%
								L.			KSI	87	0.0%
								5	5	L			
	lents co . Howe	ntinue to ver, Dom	be th	n all SNCs le long term increa: ncident type occur	•		I	Frank S	1	5			

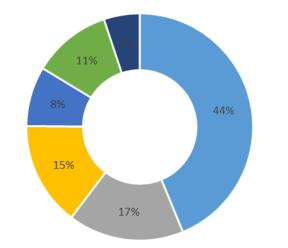
## Proactivity: How has proactive policing contributed to control strategies? (September 2019)

### Split of 1016 hours appointed to FSU





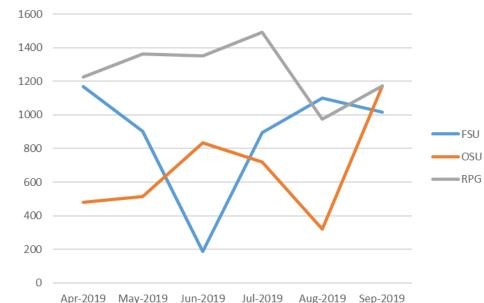
- Drugs Production and Supply
- Organised Acquisitive Crime
- Public Order
- RTCs
- Cyber enabled Sexual Crime



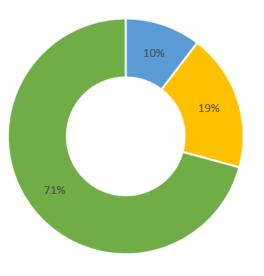
- Border Vulnerabilities
- Counter Terrorism
- Drugs Production and Supply
- Organised Acquisitive Crime
- Public Order
- RTCs
- Cyber enabled Sexual Crime

### Last 6 months Proactive Hours undertaken

Split of 1174 hours appointed to OSU



## Split of 1173 hours appointed to RPG



- Border Vulnerabilities
- Counter Terrorism
- Drugs Production and Supply
- Organised Acquisitive Crime
- Public Order
- RTCs
- Cyber enabled Sexual
- Domestic Abuse

## **Rural Task Force**

#### Caring for the Vulnerable

"Down on the Farm" developed in collaboration with NHS Tees, Esk, Wear Valley Trust, Yorkshire Agricultural Society, NFU, NYCC, to increase self-referrals and awareness of mental health support and intervention available to those suffering with mental health issues in rural communities .

Rural Vulnerability forum being developed to address concerns about various aspects of vulnerability in the rural community, and how support can be given to rural victims.

Training around domestic abuse is being delivered to RSPCA partners in late October. This may lead to a roll out of similar training; nationally to the RSPCA, to other relevant partners, and on other areas of vulnerability.

Op Woollen, Op Woodchip and Op Crucible aim to provide proactive prevention advice to farms, businesses and historic assets at risk.

Property Marking Events are regularly held to provide reassurance and a deterrent against theft.

#### Ambitious Collaboration

National week of action on rural crime 6<sup>th</sup>-13<sup>th</sup>. NE Region activity coordinated by NYP, including activity from all seven NE forces, and agencies including the RSPCA, Environment Agency, Angling Trust and Natural England.

Operation Checkpoint will take place with seven other forces, and supported by Proactive Policing, NPT and Volunteers in NYP.

Local meetings with neighbouring forces occur monthly between PC's / PCSO's on area, and neighbouring force NPT's, to share intelligence and operational activity. Op Owl conducted on the weekend of 21<sup>st</sup> / 22<sup>nd</sup> September with gamekeepers, NYMMO, NYMNPA, YDNPA, RSPB, RSPCA, raising awareness on bird crime. PS512 Grainger coordinated this nationally which involved 26 forces, resulting in over 7.5million social media interactions in the weekend.

Op Galileo is a national operation to tackle poaching, which involves collaboration with 12 other forces affected by poaching. This has developed a national plan to looking at prevention, intelligence and enforcement opportunities.

Work ongoing with partners to disrupt criminal activity of OCG's especially Existence, involving National Food Crime Unit and Trading Standards.

#### **Reinforcing Local Policing**

Identify and support local priorities including proactive patrol, in particular in response to recent issues in craven, Selby and Hambleton areas.

Op Extractor is an ongoing OCG management into group committing rural burglaries in the north of county. Recent arrests have been made, and prison visits are due to be conducted imminently.

Op Existence investigation into livestock theft and subsequent sale, OCG management and working with partners such as NFCU to tackle OCG. Recent arrests have been made in regards to this group.

Further arrests have been made in Cleveland, South Yorkshire and West Yorkshire recently, with officers proactively following up enquiries rather than waiting for neighbouring forces to act on information. This has also resulted in stolen property including quad bikes, motor bikes and agricultural equipment being returned to owners.

#### Enhancing Customer Experience

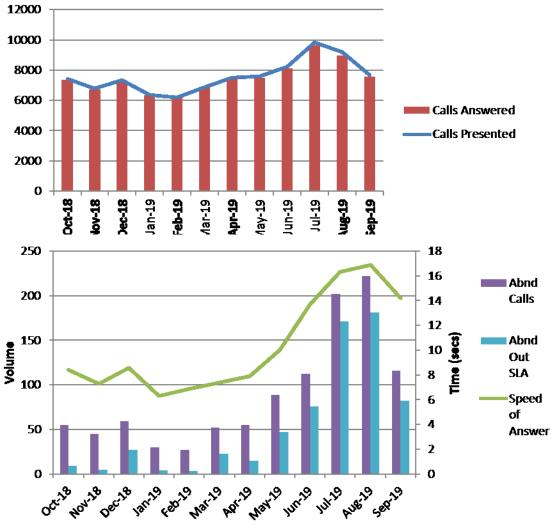
Mobile Rural Watches are now established in all districts of North Yorkshire, their activity being collated under Op Harvester. An event is scheduled for the 16<sup>th</sup> October in Thirsk to train and update some of the 200+ mobile rural watch PSV's. WhatsApp is being used to support these groups and has been successful in both gathering intelligence and providing reassurance to communities. This will soon be across all Watch schemes.

Numerous local events are still being attended on area, ranging from shows, to local marts, to farm open days, enabling contact, engagement with, and information flow between the tam and rural public. Recent events attended include Farm Open days, York Agri Mart and local shows.

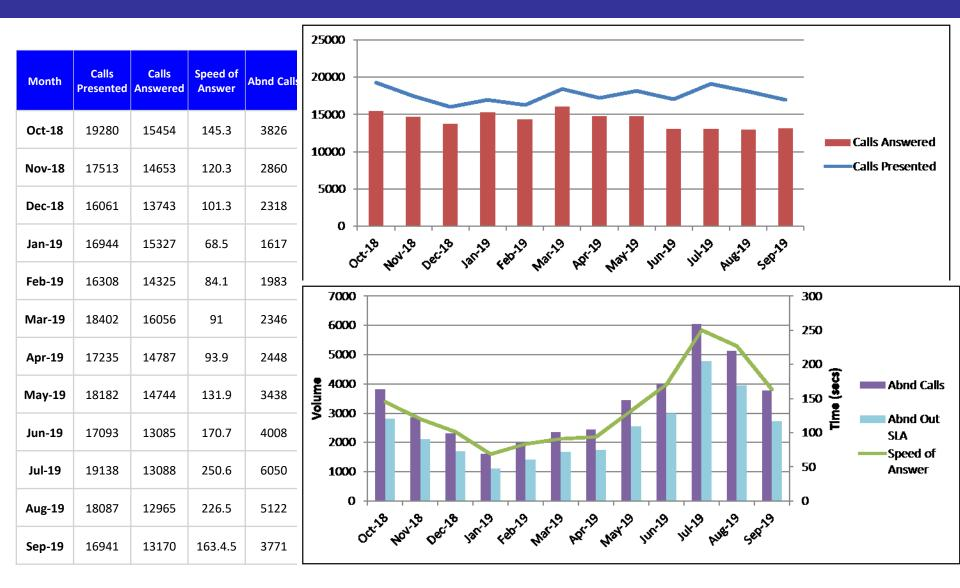
Internal SharePoint and Intranet sites are up and running to communicate the work of RTF to police colleagues.

## Initial Contact – 999 (12 month rolling data)

Month	Calls Presented	Calls Answered	Speed of Answer	Abnd Calls	
Oct-18	7413	7358	8.4	55	
Nov-18	6788	6743	7.3	45	
Dec-18	7340	7281	8.6	59	
Jan-19	6383	6353	6.3	30	
Feb-19	6203	6176	6.9	27	
Mar-19	6888	6836	7.4	52	
Apr-19	7494	7439	7.9	55	
May-19	7598	7509	10	89	
Jun-19	8218	8106	13.7	112	
Jul-19	9826	9624	16.3	202	
Aug-19	9211	8989	16.9	222	
Sep-19	7687	7571	14.2	116	



**Initial Contact - 101** 



## Local Policing – Police and Crime Plan 2017-2021

Hambleton	Apr-Sep 18	Apr-Sep 19	Diff
Burglary	175	155	-11.4%
Road	2938	2032	-30.8%
 Mental Health	695	812	16.8%

Richmondshire	Apr-Sep 18	Apr-Sep 19	Diff
Drug Offences	16	30	87.5%
Burglary	58	69	19.0%
ASB	554	445	-19.7%

	6	~		
×,	Scarborough	Apr-Sep 18	Apr-Sep 19	Diff
r	Burglary	288	293	1.7%
2.	Drug Offences	215	206	-4.2%
	ASB	3272	2775	-15.2%

	Ryedale	Apr-Sep 18	Apr-Sep 19	Diff
	Burglary	84	76	-9.5%
٩.,	Drug Offences	36	22	-38.9%
	ASB	604	504	-16.6%
	Road	1859	1320	-29.0%
	-			

- 10 h

and the second se			
Harrogate	Apr-Sep 18	Apr-Sep 19	Diff
Burglary -	448	434	-3.1%
ASB	2523	2231	-11.6%
Road	3 4844	3191	-34.1%
Cyber	62	56	-9.7%

Craven	Apr-Sep 18	Apr-Sep 19	Diff
Burglary	171	183	7.0%
Road	1381	1054	-23.7%
Crime	1174	1164	-0.9%

	1.	and the second sec	-	
	York	Apr-Sep 18	Apr-Sep 19	Diff
	Violence	2000	2042	2.1%
	Burglary	467	443	-5.1%
	ASB	4247	3506	-17.4%
e.	Cyber	81	75	-7.4%

			r	
Selby	Apr-Sep 18	Apr-Sep 19	Diff	
Drugs	75	68	-9.3%	
Burglary	208	308	48.1%	
ASB	1368	1169	-14.5%	
Cyber	37	32	-13.5%	

## GLOSSARY

#### Glossary

- ASB = <u>Anti-S</u>ocial <u>B</u>ehaviour
- CMS = Community Messaging System
- Concern Safety = Concern for Safety includes all occurrences where there is a concern for an individuals safety or welfare
- Fraud Offences = These are not included in the crime statistics as they are not reported by forces to the Home Office. Instead these crimes are passed to Action Fraud and statistics are collated by that agency
- FSU = Firearms Support Unit
- I Grade = priority assigned by control room for an incident requiring Immediate police response
- KSI = A casualty <u>K</u>illed or <u>Seriously Injured as a result of a Road Traffic Collision on a public road</u>
- MCU = <u>Major Crime Unit</u>
- Miss Pers = Missing Person
- MO = <u>M</u>odus <u>O</u>perandi
- NPS = <u>New P</u>sychoactive <u>Substances</u> is the official term for Legal Highs
- NTE = <u>N</u>ight <u>T</u>ime <u>E</u>conomy
- OCG = Organised Crime Group
- OSU = Operational <u>Support Unit a specialist unit which is deployed around the force through tactical bidding process</u>
- OPL = Over Prescribed Limit typically the term used to describe failing a breath test
- PCSO = <u>P</u>olice <u>C</u>ommunity <u>S</u>upport <u>O</u>fficer
- PSW = Personal Safety and Welfare
- Resolved Outcome = A crime where an offender has been dealt with through sanction or restorative justice.
- RPG = <u>R</u>oads <u>P</u>olicing <u>T</u>eam
- RTF = Rural Task Force
- SNC = Safer Neighbourhood Command Area of Policing attributed to
- Sus Circs = Suspicious Circumstances includes Insecure premises and Vehicles
- TIC = <u>Taken Into Consideration</u> is typically where an offender admits to further offences to avoid potentially being pursued for these at a later date.