



# Public Accountability Board

Meeting: 23<sup>rd</sup> October 2018

Reporting Period: April - Sept 2018





### **Proactivity – Proactive Policing** Stalking and Harassment Reducing Victim Domestic Abuse Child Abuse and Neglect Modern Slavery and Human Trafficking Missing People Fraud (Personal) Cyber enabled sexual crime Reducing Community Organised Immigration Crime Organised Acquisitive Crime Drugs Production and Supply DOGS RTC's FSU Public Order Counter Terrorism/Domestic Extremism OSU **Border Vulnerabilities** ■ RPG

600

800

1000

					Proactive Hours									
		Reducing Community Harm					Reducing Victim Harm							
	Border Vulnerabilitie s	Counter Terrorism/D omestic Extremism	Public Order	RTC's	Drugs Production and Supply	Organised Acquisitive Crime	Organised Immigration Crime	Cyber enabled sexual crime	Fraud (Personal)	Missing People	Modern Slavery and Human Trafficking	Child Abuse and Neglect	Domestic Abuse	Stalking and Harassment
DOGS	46	0	0	36	12	44	0	0	0	0	0	0	0	0
FSU	798	0	48	180	118	100	0	0	0	0	0	0	80	0
OSU	408	0	148	0	397	88	0	0	0	64	0	51	0	40
RPG	298.5	0	0	514	128	303	0	0	0	0	0	0	0	0
RTF	213	0	0	0	0	100	0	0	0	0	0	0	0	0

400

200

0

Search Warrants Carried Out	28
ANPR Related Stops	101
Vehicles Seized/Recovered/Traffic Offences	89
Counter Terrorism Searches	0
Arrests	138

	Total
Released Under Investigation	48
Charge Bail	22
Charge Custody	8
Charge with Conditions	12
Postal Charge	3
Adult Caution	3
No Further Action	24
Penalty Notice	1
Other Disposal	17
Grand Total	138

1200

1400

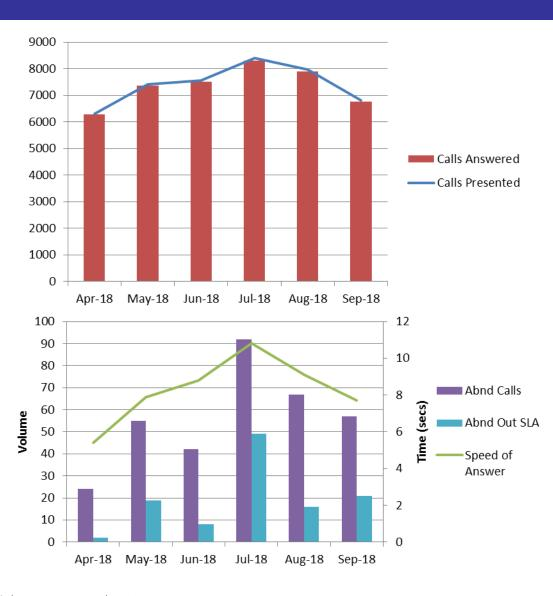
1600

1800

RTF

# **Initial Contact – 999**

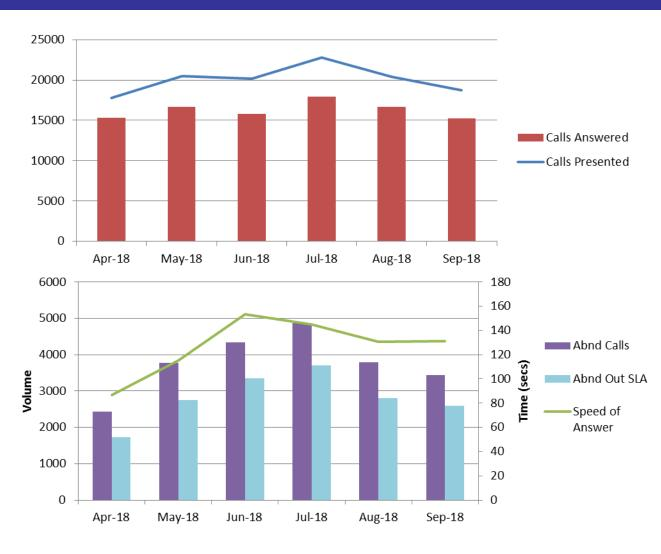
Month	Calls Presented	Calls Answered	Speed of Answer	Abnd Calls
Apr-18	6304	6280	5.4	24
May-18	7409	7354	7.9	55
Jun-18	7563	7521	8.8	42
Jul-18	8400	8308	10.8	92
Aug-18	7961	7894	9.1	67
Sep-18	6811	6754	7.7	57



- $\bullet~$  14% decrease in volume of 999 calls since August 2018 and 19% decrease since July 2018
- Transfer to secondary and alternate lines continues to be under national 2% guideline

# **Initial Contact - 101**

Month	Calls Presented	Calls Answered	Speed of Answer	Abnd Calls
Mar-18	18256	15107	107.4	3149
Apr-18	17782	15347	86.9	2435
May-18	20469	16697	115.5	3772
Jun-18	20153	15807	153.2	4346
Jul-18	22796	17927	145.2	4869
Aug-18	20420	16627	130.6	3793



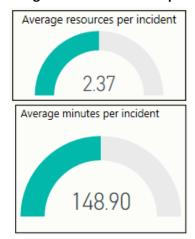
- Abandonment rate has reduced from 22.71% in September 2017 to 16.09% in September 2018.
- Answer time has improved by 40 seconds compared to August 2018.
- 48% of 101 calls are answered in under 5 seconds.

# City Command (Incidents and Crimes – September 2018 – York and Selby)

# Count of all Incidents and type

Count of incidents				
2,600				
ADMIN	181			
ASB	442			
CRIME	593			
PSW	1123			
TRANSPORT	261			

# **Average Officers and Time Spent**



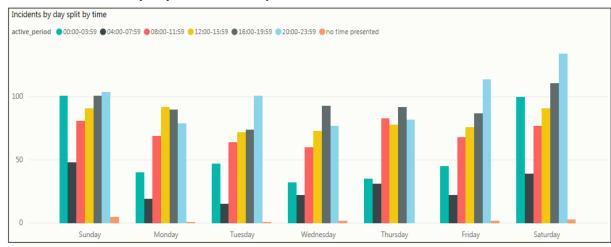
### **Total Crimes Committed**

**1370 Crimes** 

# **Incident Volumes by Date**



### **Incident Volumes by Day and Time Group**



# **Highest Wards by Crime Volume**

Guildhall Inner (NYP)	Selby South	Huntington and New E
	87	80
	Westfield	Clifton
196		74

# **Coastal Command (Incidents and Crimes September 2018 – S'boro and Ryedale)**

# Count of all Incidents and type

Count of incidents				
1,730				
ADMIN	122			
ASB	272			
CRIME	380			
PSW	743			
TRANSPORT	213			

# **Average Officers and Time Spent**



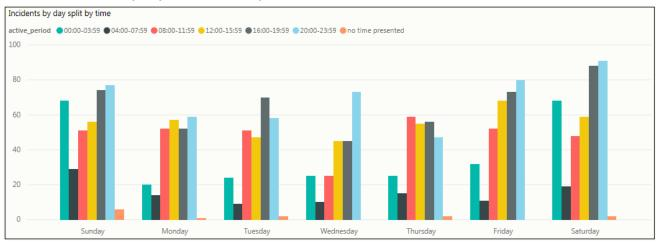
#### **Total Crimes Committed**

826 Crimes

# **Incident Volumes by Date**



# **Incident Volumes by Day and Time Group**



# **Highest Wards by Crime Volume**

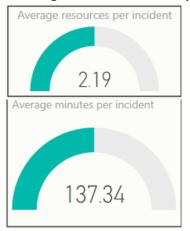
Castle	Eastfield	North Bay	Woodlands
		42	36
		Ramshill	Streonshalh
180	58	39	36

# County Command (Incidents and Crimes September 2018 – Hamb, Rich, H'gate and Craven)

# Count of all Incidents and type

Count of incidents				
2,886				
ADMIN	237			
ASB	378			
CRIME	521			
PSW	1241			
TRANSPORT	509			

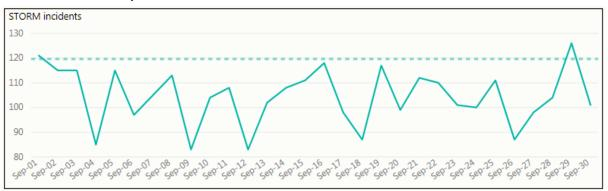
# **Average Officers and Time Spent**



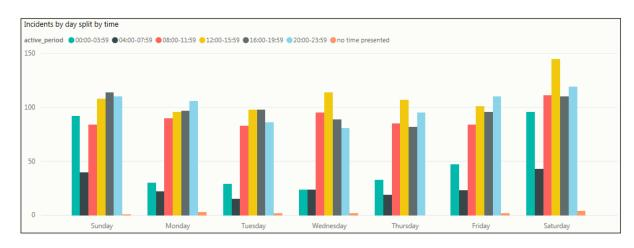
**Total Crimes Committed** 

1103 Crimes

# **Incident Volumes by Date**



### **Incident Volumes by Day and Time Group**

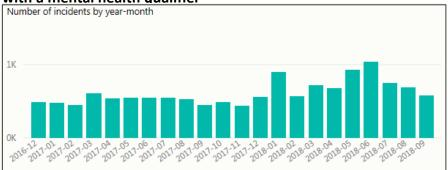


**Highest Wards by Crime Volume** 

Low Harrogate	Northallerton	Skipton W	Ribston
	48	36	29
	High Harrogate	Thirsk	New Park
89	40	31	27

# **Mental Health**

Occurrences involving a person(s) with a mental health qualifier



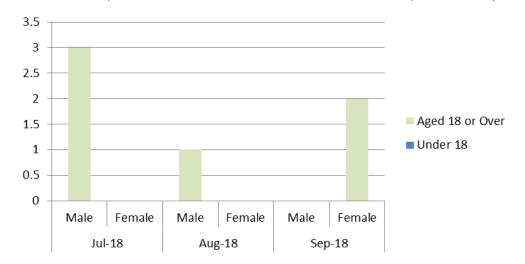
# Incidents with highest number of Mental Health Tag (Sep 18)

Description	Volume with mental health tag
CONC SAFETY/TRAPPED/INJ/ILL	355
DOMESTIC INCIDENT	33
VIOLENCE	36
MISSING PERSON	30
NUISANCE	42

Incident data (left) relates to the initial police response where Mental health presented and was tagged on the incident

# Use of police custody as a place of safety

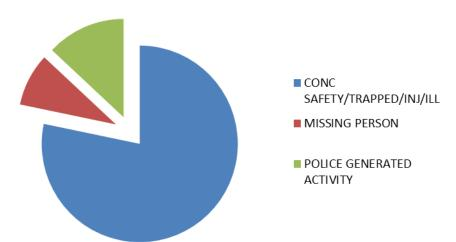
Police custody must only be used for s.136 MHA detainees in highly exceptional circumstances, e.g. genuinely unmanageable risks of resistance, aggression, violence or escape, or if also detained for an offence. We scrutinise every use of custody in these circumstances.



# Use of mental health street triage teams

Street Triage (STORM Tag)	Jul-18	Aug-18	Sep-18
Hambleton	0	1	0
Scarborough	95	82	73
York & Selby	12	6	5
Total	107	90	78

# Occurrence Type



	Sep-18				
LIPDoC	< 18		18 and Over		Total
HBPoS	Male	Female	Male	Female	TOLAI
Scarborough	0	0	0	1	1
Northallerton	0	0	1	9	10
Harrogate	0	0	4	1	5
York	0	1	2	5	8
Total	24				

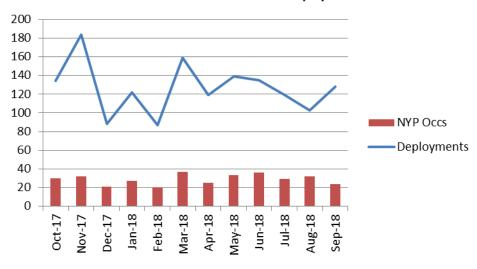
# Time Spent Sept '18

Av Officers per job	5.3
Av time per job (hh:mm)	11:55
Total time (hh:mm)	286:11
Total Officers	128
Total NYP Occurrences	24

# Mode of Transport Sep '18

Mode of Transport	Total
Ambulance	18
Caged police vehicle	5
Uncaged police vehicle	1
Not Recorded/Other	0
Grand Total	24

# s136 Occurrences and Officer Deployments



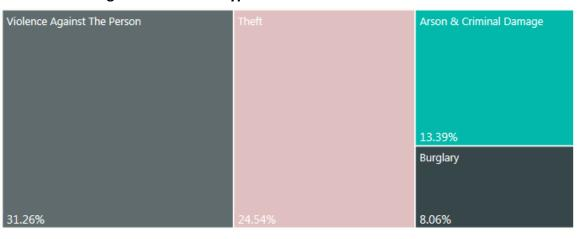
# **CRIME – Apr - Sept 2018 (Crimes committed)**

	Apr to Sep-17	Apr to Sep-18	% Diff
Arson & Criminal Damage	3036	3165	4.25%
Burglary	1799	1906	5.95%
Drug Offences	723	898	24.20%
Fraud	250	293	17.20%
Misc Crimes Against Society	366	383	4.64%
Possession Of Weapons	103	153	48.54%
Public Order Offences	776	1246	60.57%
Robbery	82	115	40.24%
Sexual Offences	758	1034	36.41%
Theft: All Other Theft	2285	2582	13.00%
Theft: Bicycle Theft	601	669	11.31%
Theft: Shoplifting	2409	2294	-4.77%
Theft: Theft From Person	189	255	34.92%
Vehicle Offences	1187	1257	5.90%
<b>Grand Total</b>	14564	16250	11.58%

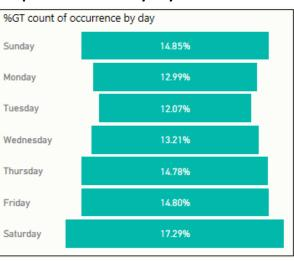
	Apr to Sep-17	Apr to Sep-18	% Diff
Violence Against The Person	5345	7391	38.28%

NB. Due to changes in Crime recording legislation the above figures cannot be compared due to new recording requirements for Stalking Type Crimes (Apr 2018)

# **Year to Date highest % of Crime Types**

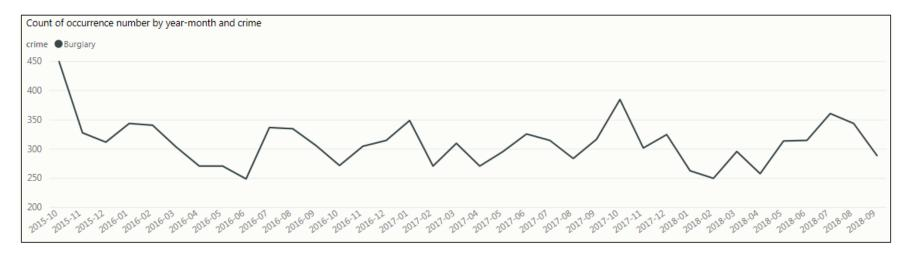


# % split of all crimes by day of the week

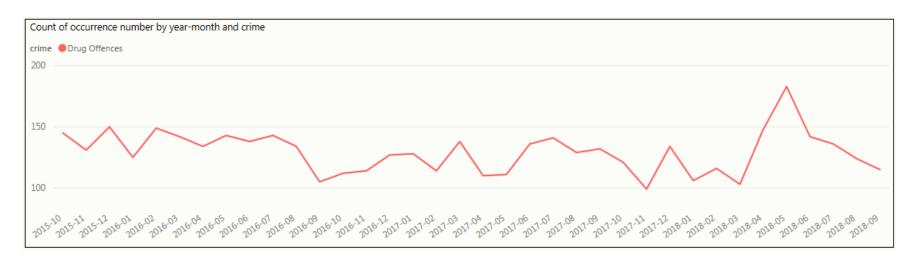


# **CRIME Trends – Last 3 Years**

### **Burglary - Force wide**

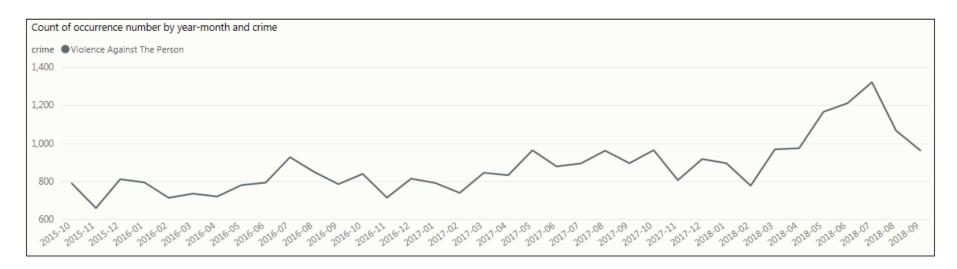


# **Drug Crimes – Force wide**

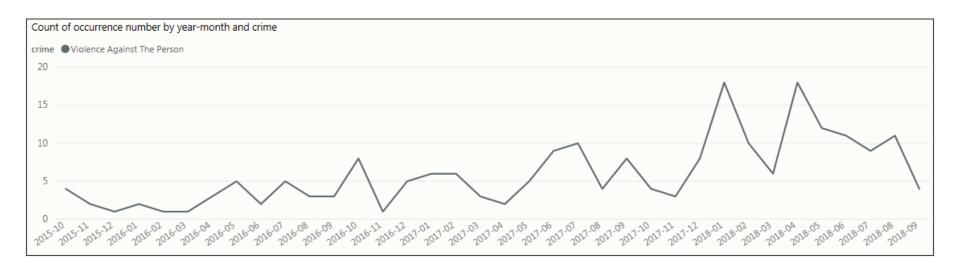


# **CRIME Trends – Last 3 Years**

# Violence Against The Person Crimes – Force wide



# Stalking Crimes (Sub set of Violence Against the Person) – Force wide



# ANTI SOCIAL BEHAVIOUR, PUBLIC SAFETY & WELFARE AND CASUALTIES FROM ROAD TRAFFIC COLLISIONS THAT ARE KILLED & SERIOUSLY INJURED

HAM & RICH SNC	Apr to Sept-18	% Same Period '17
ASB	733	-33%
PSW	6039	3.7%
Miss Person	134	-14%
Concern Safety	1334	-1.5%
Domestic Inc	336	-13.9%
Sus Circs	1965	7.9%
PSW Other	2270	8%
KSI	151	-15.9%

**CRAVEN SNC** 

Miss Person

Domestic Inc

Sus Circs

**PSW Other** 

Concern Safety

680

2343

60

617

123

731

812

111

6.6%

14.7%

15.4%

18.4%

1.7%

2.7%

27.7%

15.6%

**ASB** 

**PSW** 

KSI

)		
HARROGATE	Apr to Sept-18	% Same Period '17
ASB	2536	-12.7%
PSW	7937	3.3%
Miss Person	361	5.2%
Concern Safety	1869	4.2%
Domestic Inc	480	3.9%
Sus Circs	2432	16.1%
PSW Other	2795	-6.4%
KSI	187	-17.3%

	YORK SNC	Apr to Sept-18	% Same Period '17
	ASB	4260	-5.3%
	PSW	11268	5.2%
	Miss Person	330	-22.2%
	Concern Safety	2894	-1%
	Domestic Inc	800	-2.1%
	Sus Circs	3039	8.6%
	PSW Other	4205	12.1%
١	KSI	225	-6.6%

SCAR & RYE SNC	Apr to Sept-18	% Same Period '17
ASB	3895	-4%
PSW	10722	2%
Miss Person	376	-30.6%
Concern Safety	2795	-1.9%
Domestic Inc	859	2.1%
Sus Circs	2867	14.2%
PSW Other	3825	1.5%
KSI	207	-13.6%

SELBY SNC	Apr to Sept-18	% Same Period '17
ASB	1384	-14.1%
PSW	4273	12.9%
Miss Person	123	1.7%
Concern Safety	1010	12%
Domestic Inc	314	14.6%
Sus Circs	1371	5.2%
PSW Other	1455	22.7%
<b>(SI</b>	85	-8.6%

# **Local Policing – Police and Crime Plan 2017-2021**

Hambleton	Apr to Sep 17	Apr to Sep 18	Diff
Burglary	145	178	22.8%
Road	2791	2537	-9.1%
Mental Health	548	751	37%

		t.		
	Scarborough	Apr to Sep 17	Apr to Sep 18	Diff
-	Burglary	227	291	28.2%
	Drug Offences	165	227	37.6%
	ASB	3426	3285	-4.1%

Richmondshire	Apr to Sep 17	Apr to Sep 18	Diff
Drug Offences	23	18	-21.7%
Burglary	104	63	-39.4%
ASB	739	555	-24.9%

Harrogate	Apr to Sep 17	Apr to Sep 18	Diff
Burglary	327	451	37.9%
ASB	2906	2536	-12.7%
Road	3822	4070	6.5%
Cyber	42	70	66.7%

	Ryedale	Apr to Sep 17	Apr to Sep 18	Diff		
	Burglary	66	84	27.3%		
4	Drug Offences	31	38	22.6%		
	ASB	632	609	-3.6%		
	Road	1919	1461	-23.9%		

Craven	Apr to Sep 17	Apr to Sep 18	Diff
Burglary	104	63	-39.4%
Road	1430	1262	-11.7%
Crime	1004	1262	25.7%

York	Apr to Sep 17	Apr to Sep 18	Diff		
Violence	1589	2103	32.3%		
Burglary	513	466	-9.2%		
ASB	4498	4260	-5.3%		
Cyber	45	101	124.4%		

Selby	Apr to Sep 17	Apr to Sep 18	Diff
Drugs	65	70	7.7%
Burglary	286	207	-27.6%
ASB	1611	1384	-14.1%
Cyber	17	46	170.6%

# **Rural Task Force – August 2018**

#### Prevention

Op Woollen continues to offer proactive prevention advice to all farms in North Yorkshire. Op Woodchip owned by PCSO's on area offering prevention to rural businesses. Regular property marking schemes being conducted by PCSO's at rural business, sports clubs, livery yards, auction marts, etc. Follow up visits and enquiries to victims of crime, and those at risk in the vicinity following criminal activity.

Op Byway (illegal off roading) dates are planned in the Calendar to actively work with National Parks to prevent this issue, and enforce where necessary.

Use of Volunteers as within Mobile Rural Watch schemes assists in prevention as well through the OP Harvester scheme as they are briefed with suspect vehicles prior to events, and call in on future dates. Over the past month these have run in Hambleton, Richmondshire, Selby, and Harrogate. Schemes are almost at fruition in Scarborough, Ryedale and Craven, with dates planned in the Calendar. Prevention work based around poaching has enabled a reduction in the number of incidents from over 1500 in 2016-2017 to under 1000 in 2017-2018. Training for 2 of the RTF is planned in November to be able to use a drone, which will enable us to offer a greater response to incidents.

#### Intelligence

Intelligence collection plans are in place for two new OCG's, Op Extractor and Op Existence, with use of various intelligence sources, including open source. Regional links, and links with partner agencies allow for sharing of intelligence for those involved in wildlife crime, particularly poaching, and for rural crime. The establishment of Mobile Rural Watches in various areas also increases the flow of intelligence, with sightings of suspect vehicles regularly called in under the Op Harvester banner. Attendance at shows, and other local events, have also proved to be a suitable source of intelligence.

#### Enforcement

An OCG residing in the Cleveland area, but committing crime within North Yorkshire, predominantly Hambleton, has been scored as an OCG, and a plan to tackle them has been developed under Op Extractor. Three arrests have been made as part of this group, the investigation is being managed in conjunction with Northallerton Investigation Hub, more arrests are planned, and an intelligence collection plan is in place. Proactive days of actions have taken place, with focus on plant and machinery theft (Op Sidekick), poaching (Op Galileo), flytipping and associated crime (Op Eyeball), and working with neighbouring forces, with more planned in through October-December. A national day of action against rural crime is planned for November.

Another group thought to be actively involved in the theft of livestock, has been developed as an OCG, and activity against this group is planned.

Training for another 25 WCO's is planned for November. This training will be delivered with partners, at no cost to the force, and mirrors the national course. This will double the amount of WCO's across the force, and will ensure delivering a response to rural crime becomes business as usual.

#### Reassurance

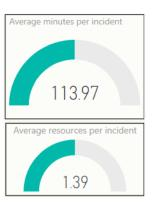
The team are continuing to utilise social media and traditional media to get various messages across. RTF usage of Community Messaging compares favourably when set against entire districts (~30 messages per month). The local footprint provided by PCSO's and PC's at meetings, marts, etc., continues to ensure feedback is provided to rural communities.

# Incidents where RTF dispatched

Count of incidents



Animals/Wildlife	2
Burglary Business & Community	3
Burglary Residential	3
Conc Safety/Trapped/Inj/III	10
Criminal Damage	1
Domestic Incident	1
Drugs	1
Highway Disruption	4
Lost/Found Property & Persons	1
Missing Person	3
Nuisance	9
Personal	1
Police Generated Activity	11
Pre Planned Events	2
Road Related Offence	7
Rtc Damage Only	1
Rtc Death/Injury	2
Smv	1
Sus Circs/Insecure Prem/Veh	18
Theft General	1
Violence	6
	l .



# **GLOSSARY**

#### Glossary

- ASB = Anti-Social Behaviour
- CMS = Community Messaging System
- Concern Safety = Concern for Safety includes all occurrences where there is a concern for an individuals safety or welfare
- Fraud Offences = These are not included in the crime statistics as they are not reported by forces to the Home Office. Instead these crimes are passed to Action Fraud and statistics are collated by that agency
- FSU = Firearms Support Unit
- I Grade = priority assigned by control room for an incident requiring Immediate police response
- KSI = A casualty Killed or Seriously Injured as a result of a Road Traffic Collision on a public road
- MCU = Major Crime Unit
- Miss Pers = Missing Person
- MO = Modus Operandi
- NPS =  $\underline{N}$ ew  $\underline{P}$ sychoactive  $\underline{S}$ ubstances is the official term for Legal Highs
- NTE = Night Time Economy
- OSU = Operational Support Unit a specialist unit which is deployed around the force through tactical bidding process
- OPL = Over Prescribed Limit typically the term used to describe failing a breath test
- PCSO = Police Community Support Officer
- PSW = Personal Safety and Welfare
- Resolved Outcome = A crime where an offender has been dealt with through sanction or restorative justice.
- RPG = Roads Policing Team
- SNC = Safer Neighbourhood Command Area of Policing attributed to
- Sus Circs = Suspicious Circumstances includes Insecure premises and Vehicles
- TIC = <u>Taken Into Consideration</u> is typically where an offender admits to further offences to avoid potentially being pursued for these at a later date.





# Public Accountability Board

Part b) People

Meeting: 23<sup>rd</sup> October 2018

Reporting Period: As at end of September 2018

NB: Statistics remain provisional and subject to change



# **HR OVERVIEW**

### **Police Officers**

	Apr 18	May 18	Jun 18	Jul 18	Aug 18	Sep 18	Oct 18	Nov 18	Dec 18	Jan 19	Feb 19	Mar 19	Mar 20
Officer Long Term FTE Target	1,400.0	1,400.0	1,400.0	1,400.0	1,400.0	1,400.0	1,400.0	1,400.0	1,400.0	1,400.0	1,400.0	1,400.0	1,400.0
Officer FTE Budget for the month after vacancy factor	1,359.5	1,355.5	1,370.5	1,389.5	1,380.5	1,373.5	1,367.5	1,391.5	1,386.5	1,401.5	1,395.5	1,394.5	1,372.0
Actual/ Projected Officer Numbers (includes recruitment)	1342.22	1,338.10	1340.70	1359.45	1,350.16	1,356.80	1,359.80	1,352.80	1,345.80	1,385.80	1,376.80	1,398.80	1403.80

The above figures have been amended to include the Officer FTE Budget for the month after vacancy factor and also what the projected numbers are for the rest of the financial year (figures in shaded boxes).

The actual number of Officers has increased by 6.64 FTE from the previous month. The 8 leavers are broken down as 3 retirements, 1 resignation and 4 transferred to another force. The number of leavers was in line with leaver projections.

14 Student Officers commenced with NYP in September 18. The next intake of 14 Transferees is planned for October 2018, with further intakes being planned in order to meet the target figure of 1400.

#### **PCSO**

	Apr 18	May 18	Jun 18	Jul 18	Aug 18	Sep 18	Oct 18	Nov 18	Dec 18	Jan 19	Feb 19	Mar 19	Mar 20
PCSO Long Term FTE Target	200.0	200.0	200.0	200.0	200.0	200.0	200.0	200.0	200.0	200.0	200.0	200.0	200.00
PCSO FTE Budget for the month after vacancy factor	200.00	200.00	200.00	200.00	200.00	200.00	200.00	200.00	200.00	200.00	200.00	200.00	200.00
Actual/ Projected PCSO Numbers (includes recruitment)	208.51	206.52	206.43	202.07	201.05	196.11	194.11	193.11	193.11	191.11	191.11	190.11	196.11

The actual number of PCSOs has decreased by 4.94 FTE from the previous month. The PCSO leavers were part of the September intake of Student Officers.

The next intake of PCSO's is scheduled for April 2019.

# **HR OVERVIEW**

# **Staff**

BUDGET:	Apr 18	May 18	Jun 18	Jul 18	Aug 18	Sep 18	Oct 18	Nov 18	Dec 18	Jan 19	Feb 19	Mar 19	Mar 20
ОРСС	13.0	13.0	13.0	13.0	13.0	13.0	13.0	13.0	13.0	13.0	13.0	13.0	11.0
Project Staff (incl Agency)	20.0	20.0	20.0	20.0	20.0	20.0	20.0	20.0	20.0	20.0	20.0	20.0	3.0
Commissioned Services	13.8	13.8	13.8	13.8	13.8	13.8	13.8	13.8	13.8	13.8	13.8	13.8	11.8
Corporate Services	192.1	192.1	192.1	192.1	192.1	192.1	192.1	192.1	192.1	192.1	192.1	192.1	202.8
Chief Constable	889.4	889.4	889.4	889.4	889.4	889.4	889.4	889.4	889.4	889.4	889.4	889.4	920.8
Total Staff FTE Budget for the month (after vacancy factor)	1128.0	1128.0	1128.0	1128.0	1128.0	1128.0	1128.0	1128.0	1128.0	1128.0	1128.0	1128.0	1149.5
ACTUAL:													
OPCC	10.74	10.74	10.74	9.24	8.24	10.24	10.74	10.74	10.74	10.74	10.74	10.74	10.74
Project Staff (incl Agency)	37.19	31.41	32.41	9.00	7.00	7.00	2.99	1.99	1.99	1.99	1.99	1.99	1.99
Commissioned Services	11.24	12.24	12.24	11.74	12.24	12.24	11.43	11.43	11.43	11.43	11.43	11.43	11.43
Corporate Services	201.8	197.51	195.58	194.58	195.58	191.58	202.33	203.33	203.33	204.33	204.33	205.33	205.33
Chief Constable	911.14	909.43	902.94	892.18	890.25	877.19	886.60	883.60	883.10	884.60	883.60	884.60	884.60
Total Staff against budget FTE	1172.11	1161.35	1153.91	1116.74	1113.31	1098.25	1114.09	1111.09	1110.59	1113.09	1112.09	1114.09	1114.09
Permanent Staff FTE	1066.91	1062.60	1056.59	1048.01	1045.50	1035.43	1050.75	1047.75	1048.25	1050.75	1049.75	1052.75	1052.75
Temporary Staff FTE (not including agency)	74.21	69.76	69.76	52.16	51.24	46.24	46.76	46.76	45.76	45.76	45.76	44.76	44.76
Agency Staff FTE	30.99	28.99	27.58	16.58	16.58	16.58	16.58	16.58	16.58	16.58	16.58	16.58	16.58
Total Staff against budget FTE	1172.11	1161.35	1153.93	1116.75	1113.32	1098.25	1114.09	1111.09	1110.59	1113.09	1112.09	1114.09	1114.09

The Staff Budget has been adjusted for 2017/2018. The budget is managed on a monthly basis depending upon business requirements and therefore is likely to change during the financial year. The projections remain static as the majority of current recruitment is internal, therefore we are unlikely to see a significant increase in staff numbers over all.

OPCC figures do not include the PCC, DPCC or Fraser Sampson

The total number of actual Staff has decreased by 15.07 FTE from the previous month

7.00 x agency staffs are in supernumerary posts.

9.58 x agency staff are backfill or interim postings against established posts (includes part time agency staff).

# **HR OVERVIEW**

	Apr 18	May 18	Jun 18	Jul 18	Aug 18	Sep 18	Oct 18	Nov 18	Dec 18	Jan 19	Feb 19	Mar 19	Mar 20
Total Budget of all Officers, PCSO and Staff	2687.5	2683.5	2698.5	2717.5	2708.5	2701.5	2695.5	2719.5	2714.5	2729.5	2723.5	2722.5	2700.00
Total Actual Number of all Officers, PCSO and Staff	2721.82	2705.98	2701.06	2678.27	2664.53	2651.16	2668.01	2666.91	2649.51	2690.01	2680.01	2703.01	2714.01

# Citizens in Policing

	Apr 18	May 18	Jun 18	Jul 18	Aug 18	Sep 18	Oct 18	Nov 18	Dec 18	Jan 19	Feb 19	Mar 19
Actual Specials FTE	142.00	137.00	131.00	131.00	130.00	127.00	130.00	130.00	130.00	130.00	130.00	130.00
Actual Volunteers (including Police Cadets)	266.00	268.00	246.00	240.00	265.00	290.00	265.00	265.00	265.00	265.00	265.00	265.00

The actual number of Special Constables has decreased by 3 from the previous month.

We currently have 290 volunteers in the following roles;

Volunteer Advisors

Front Counter Support

Safer Neighbourhood Support

Rural Watch Patrol

Tape and information facilitator

Police Cadets

Police Cadet Leaders

PSV Driver

Neighbourhood Support Volunteer

Vehicle Checker