

Stop and Search / Use of Force

Public Accountability Meeting

Opportunities and improvements



- Mobile Data project
- Body Worn Video
- Best use of Stop and Search 2015
- NYP Working Groups
- Area SPOCs
- Dip Sampling
- Community Review Groups created 2019
- Scrutiny Panel
- Lay visitors

Challenges to progress



- Lammy Report BME in criminal justice system.
- Community Review groups representation currently not reflective of communities.
- Training of officers in Mobile Working in infancy
- Data formats difficult to process due to complexity. Especially with Use of force.

Our Priorities



- Used effectively against County Lines (Vulnerable Youths)
- OFPCC / Police / Communities
- Technology / Training / Development / Feedback
- Ethical / Transparency / Accountable / Reviews



- Caring about the vulnerable
 - Ambitious collaboration

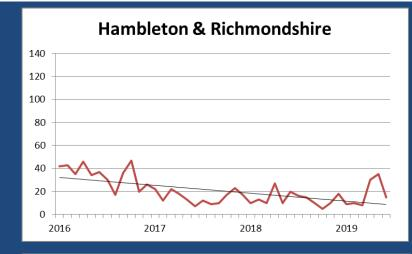




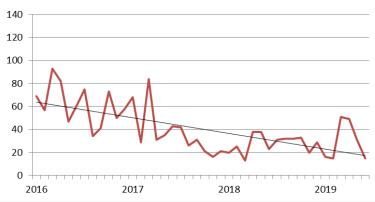
- Reinforcing local policing
 - Enhancing customer experience

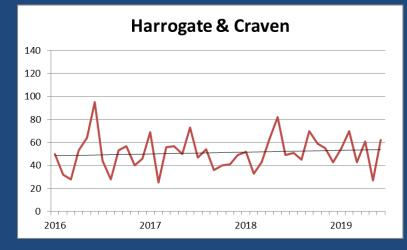
Stop and Search – Trend data

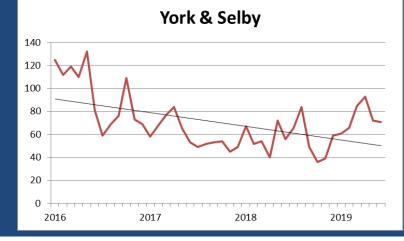












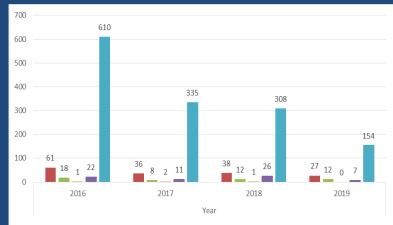
Stop and Search Data – Self-defined ethnicity by home address 2016 - 2019



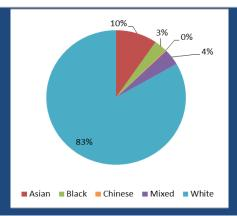


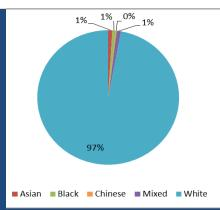
NYP resident











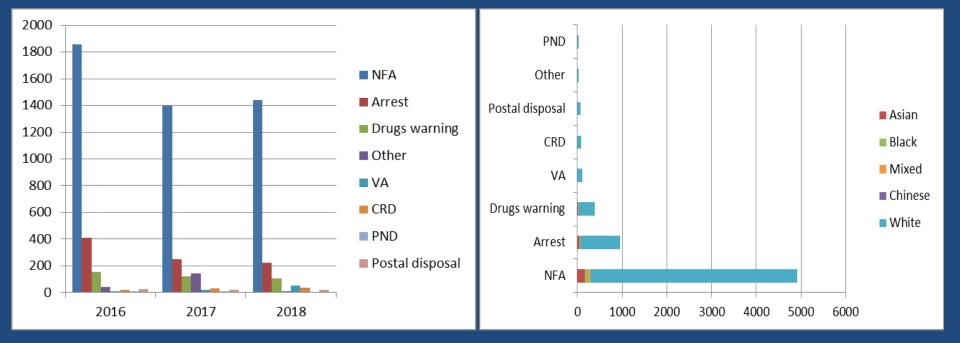
Stop and Search Data – Reasons



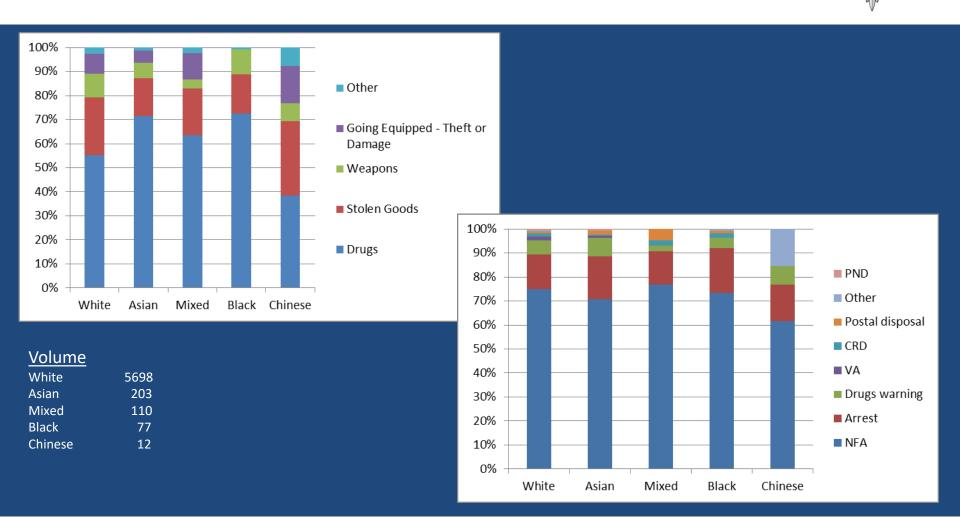


Stop and Search Data – Outcomes





Stop and Search Data – Reasons and Outcomes by self-defined ethnicity as % of total



Use of Force



- Potential upscale in taser officers
- Annual Training an opportunity with regards to Use of force issues.

Use of force



- Total data 01/04/2018 to 31/07/2019
- #1-7 shows priority of uses of force used by officers

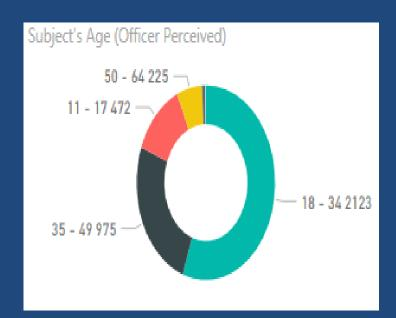
| Tactical Option | #1 | #2 | #3 | #4 | #5 | #6 | #7 | Total |
|-----------------------------|------|------|------|-----|-----|----|----|--------------|
| Tactical communications | 2647 | 69 | 57 | 23 | 7 | з | 2 | 2724 |
| Unarmed Skills | 399 | 1185 | 290 | 79 | 30 | 12 | 4 | 1900 |
| Compliant handcuffing | 761 | 597 | 85 | 30 | з | 1 | | 1467 |
| Non-compliant handcuffing | 151 | 451 | 391 | 141 | 40 | 12 | 6 | 1171 |
| Ground restraint | 115 | 307 | 348 | 124 | 21 | 9 | з | 903 |
| TASER | 84 | 177 | 35 | 7 | 2 | 1 | | 301 |
| Limb/Body restraints | 28 | 47 | 50 | 52 | 25 | 8 | 1 | 208 |
| Irritant spray - PAVA used | 13 | 52 | 76 | 37 | 18 | з | 4 | 198 |
| Other/improvised | 24 | 50 | 32 | 13 | 6 | з | | 126 |
| Irritant spray - PAVA drawn | 11 | 54 | 40 | 12 | з | з | | 123 |
| Spit guard | 8 | 11 | 18 | 19 | 13 | 9 | 1 | 79 |
| Firearms | 22 | 28 | 5 | | | | | 51 |
| Baton drawn | 5 | 20 | з | з | 1 | 1 | | 33 |
| AEP (Baton gun) drawn | 10 | 14 | | | | | | 24 |
| Baton used | | 2 | 6 | 6 | 1 | | | 14 |
| Dog deployed | 2 | 4 | | | | | | 6 |
| Dog biting | 1 | 1 | з | | | | | 5 |
| Shield | | 1 | | | 1 | | | 2 |
| Total | 4281 | 3070 | 1439 | 546 | 171 | 65 | 21 | 4281 |

Use of force



• Data 01/04/2018 to 31/07/2019

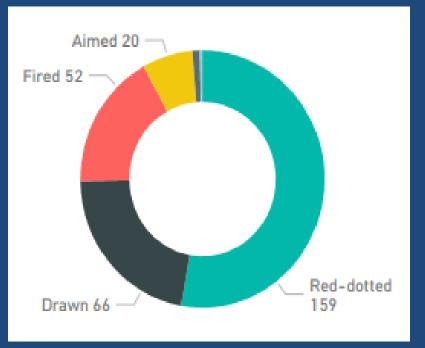
| Subject's Ethnicity (Officer Perceived) | | | | |
|---|--------|--|--|--|
| White | 93.69% | | | |
| Black (or Black | 2.10% | | | |
| Asian (or Asian | 1.87% | | | |
| Mixed | 1.19% | | | |
| Other | 0.93% | | | |
| Don't know | 0.16% | | | |
| Chinese | 0.05% | | | |



Taser



• Data 01/04/2018 to 31/07/2019





Way Forward – next 12 months +



- HMICFRS recommendations
- Supervisor Reviews
- Annual Training
- Publish Qualitative Data

- Utilise the Dashboard's
- Increase use of Mobile Data
- Increase the use of BWV
- Dedicated campaign to increase diverse CRG's/Scrutiny



Any questions ?