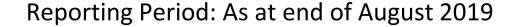
Public Accountability Board

Part b) People



NB: Statistics remain provisional and subject to change





Police Officers

Police Officer													
	Apr-19	May-19	Jun-19	Jul-19	Aug-19	Sep-19	Oct-19	Nov-19	Dec-19	Jan-20	Feb-20	Mar-20	Apr-20
Officer Long-term FTE Target	1450	1450	1450	1450	1450	1450	1450	1450	1450	1450	1450	1450	1450
Actual/ Projected Officer Numbers (includes recruitment)	1,380.88	1,378.60	1,394.28	1,414.90	1,408.81	1416.93	1,443.89	1,441.89	1,460.89	1,452.89	1,465.89	1,486.89	1,475.89

The above figures have been amended to include the Officer FTE Budget for the month after vacancy factor and also what the projected numbers are for the rest of the financial year (figures in shaded boxes).

The actual number of Officers has increased by 8.12 FTE from the previous month. The 16 starters are transferees. The 8 FTE leavers are broken down to 7 retirements and 1 resignation. The number of transferee starters is less than projected and the number of leavers is more than projected.

The next intake of Student Officers is planned for September 2019, with further intakes being planned in order to meet the target figure of 1450. The next intake of transferees is planned for October 2019, with further intakes planned into 2020.

PCSO

PCSO													
	Apr-19	May-19	Jun-19	Jul-19	Aug-19	Sep-19	Oct-19	Nov-19	Dec-19	Jan-20	Feb-20	Mar-20	Apr-20
PCSO Long-term FTE Target	200	220	220	220	220	220	220	220	220	220	220	220	220
Actual/Projected PCSO Numbers (includes recruitment)	183.37	183.39	178.33	188.31	186.00	184.04	185.33	211.33	208.33	206.33	234.33	231.33	229.33
,													

The actual number of PCSOs has decreased by 1.96 FTE, there was 1 resignation.

The next intake of PCSOs is scheduled for October 2019.

Staff

BUDGET:	Apr-19	May-19	Jun-19	Jul-19	Aug-19	Sep-19	Oct-19	Nov-19	Dec-19	Jan-20	Feb-20	Mar-20	Apr-20
OPFCC	11.00												
Project Staff (incl Agency)	3.00												
Commissioned Services	11.8												
Corporate Services	202.8												
Chief Constable	920.8												
Total Staff FTE Budget for the month (after vacancy factor)	1149.5												
ACTUAL:													
OPFCC	12.10	12.10	11.10	11.10	9.61								
Project Staff (incl Agency)	6.00	6.00	6.00	6.00	6.00								
Commissioned Services	13.63	13.41	13.41	13.03	12.45								
Corporate Services	187.97	185.39	176.53	178.48	176.47								
Chief Constable	879.92	875.01	870.03	864.18	858.99								
Total Staff against budget FTE	1099.62	1091.91	1077.07	1072.79	1063.51								
Permanent Staff FTE	1039.46	1029.98	1016.05	1008.01	1006.71								
Temporary Staff FTE (not including agency)	53.67	54.45	53.53	58.28	49.31								
Agency Staff FTE	6.49	7.49	7.49	6.49	7.49								
Total Staff against budget FTE	1099.62	1091.92	1077.07	1072.78	1063.51								

The Staff Budget has been adjusted for 2017/2018. The budget is managed on a monthly basis depending upon business requirements and therefore is likely to change during the financial year.

The projections remain static as the majority of current recruitment is internal; therefore we are unlikely to see a significant increase in staff numbers over all. OPCC figures do not include the PCC / DPCC. The total number of actual Staff has decreased by 32.77 FTE from the previous month.

No agency staffs are in supernumerary posts.

6.49 x agency staff are backfill or interim postings against established posts (includes part time agency staff).

	Apr 18	May 18	Jun 18	Jul 18	Aug 18	Sep 18	Oct 18	Nov 18	Dec 18	Jan 19	Feb 19	Mar 19	Apr 19
Total Budget of all Officers, PCSO and Staff	2722.5	2722.5	2722.5	2722.5	2722.5								
Total Actual Number of all Officers, PCSO and Staff	2657.38	2646.39	2642.17	2669.50	2650.84								

Citizens in Policing

Citizens in Policing													
	Apr-18	May-18	Jun-18	Jul-18	Aug-18	Sep-18	Oct-18	Nov-18	Dec-18	Jan-19	Feb-19	Mar-19	Apr-19
Specials long-term FTE Target	286.00	286.00	286.00	286.00	286.00	286.00	286.00	286.00	286.00	286.00	286.00	286.00	286.00
Actual Specials FTE	114.00	125.00	122.00	117.00	110.00								
Actual Volunteers (including Police	224.00	224.00	200.00	200.00	200.00								
Cadets)	331.00	331.00	308.00	308.00	308.00								

The actual number of Special Constables 2 less than the previous month.

We currently have 296 volunteers in the following roles;

Volunteer Advisors

Front Counter Support

Safer Neighbourhood Support

Rural Watch Patrol

Tape and information facilitator

Police Cadets

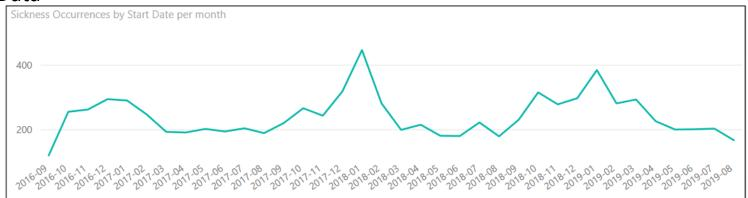
Police Cadet Leaders

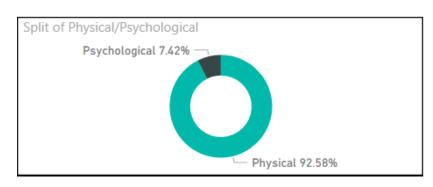
PSV Driver

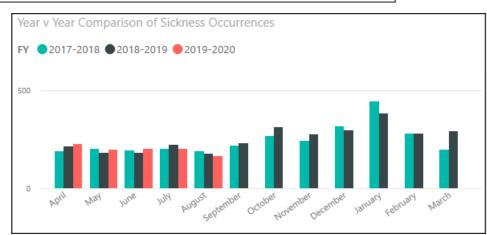
Neighbourhood Support Volunteer

Vehicle Checker

Sickness Data







Current initiatives

- New interactive management information dashboard for better absence and well-being insights including trends, reason for sickness and comparisons to previous years developed by nexus team on behalf of HR.
- Latest phase of attendance management workshops now concluded and an evaluation is anticipated.
- Managing attendance on line toolkit is being developed as part of T2020 work stream.
- Local Policing County Well Being Passports pilot being evaluated.
- New sick pay case conference process launched in April 2019 currently being monitored however there is a marked decrease in the number of cases being considered each month.
- TRiM evaluation survey to be undertaken to complement other TRiM related work already in course including a new on line referral form.

Absence – National vs NYP

(days lost on average per employee)

