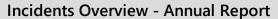
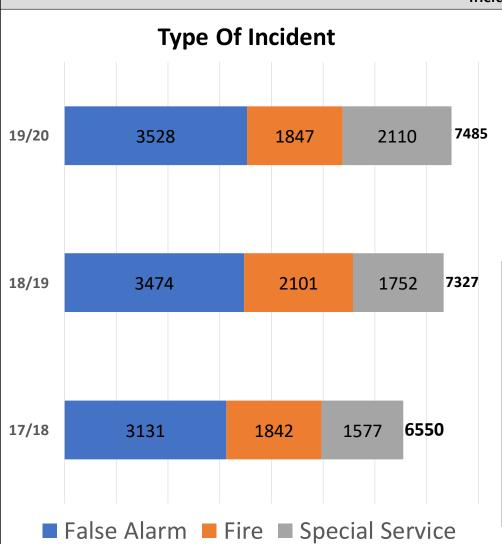


# **Annual Performance Summary**

April 2019 – March 2020







and Overview - Annual is
19/20
7485
18/19
7327
17/18
6550

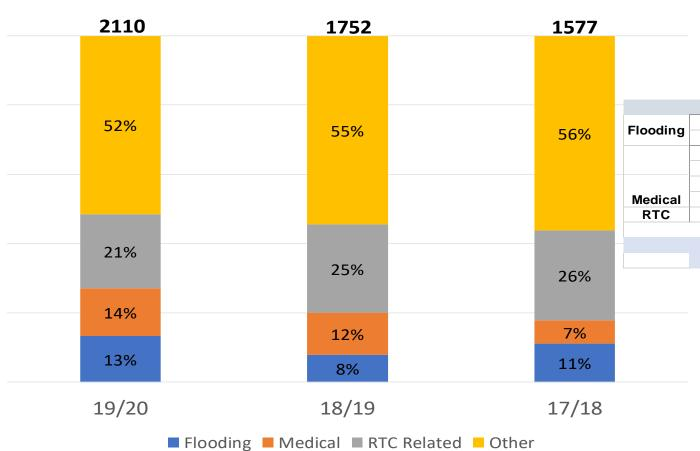
Rank	Top 10 Incidents	19/20	18/19	17/18
1	Misc - False Alarm From Automatic Fire Alarm	2703	2500	2320
2	Misc - False Alarm Good Intent	798	872	772
3	Fire - In Open - Small	705	935	697
4	Fire - Residential	289	288	325
5	RTC Scene Safety	223	187	167
6	Flooding - Inside Premises	216	127	158
7	Fire - Vehicle Small	174	205	179
8	Rescue - Persons Trapped Non Emergency	134	139	97
9	Fire - Chimney (Occupier)	127	118	149
9	Rescue - Lift	127	114	98
10	Rescue - RTC Persons Trapped Small Vehicle	125	137	130
	Overall			5092



### Special Service Breakdown & RTC Fatalities - Annual Report

**Years Incidents Involving Special Service** 

Category	19/20	18/19	17/18
Total No Of Reported	65	59	55
Fatalities By NYFRS	65	59	
Total No Of Reported			
Road Traffic Collision	24	24	27
Fatalities By NYFRS			



	Special Services	19/20	18/19	17/18
Flooding	S09 - SS - Flooding - Inside Premises	212	126	156
riodaing	S08 - SS - Flooding - In Open	67	13	18
	S02 - SS - Assist Ambulance - Gain Entry	116	53	10
	S02 - SS - Assist Other Agency - Emergency	99	89	77
	S02 - SS - Assist Police - Gain Entry - Medical	47	56	No Recorded Data
Medical	S02 - SS - Person Collapsed	30	15	20
RTC	RTC Related Incidents	452	445	409
	Flooding, Medical and RTC	1023	797	690
	Other	1087	955	887
	Total Special Service Incidents	2110	1752	1577



#### Fires Overview - Annual Report

**Primary Fires** are generally more serious fires that harm people or cause damage to property, meeting one of the following conditions: building fires, vehicle fire or some outdoor structure; any fire involving fatalities, casualties or rescues; or fire attended by at least 5 pumping appliances.

**Secondary Fires** are generally small outdoor fires, not involving people or property, refuse fires, grassland fires and fires in derelict buildings or vehicles.

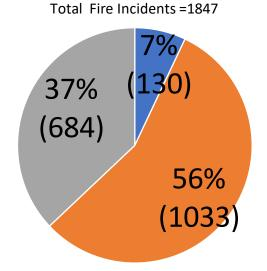
Category	19/20	18/19	17/18
Number of Accidental	429	406	503
Dwelling Fires	429		

- Chimney Fire
- **Primary Fire**
- Secondary Fire

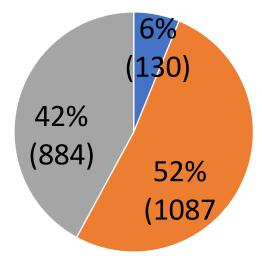
19/20 | 18/19 | 17/18 **Number Of Reported Fire** 44 51 59 **Injuries By NYFRS** Accidental 41 42 50 3 Not known Deliberate 6 8

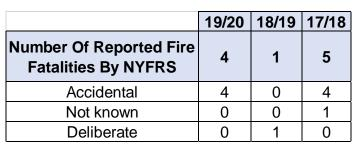
## Type Of Fires 18/19

Total Fire Incidents = 2101



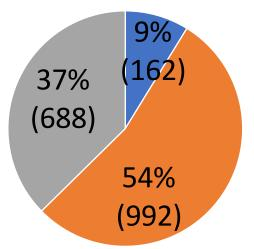
Type Of Fires 19/20





# Type Of Fires 17/18

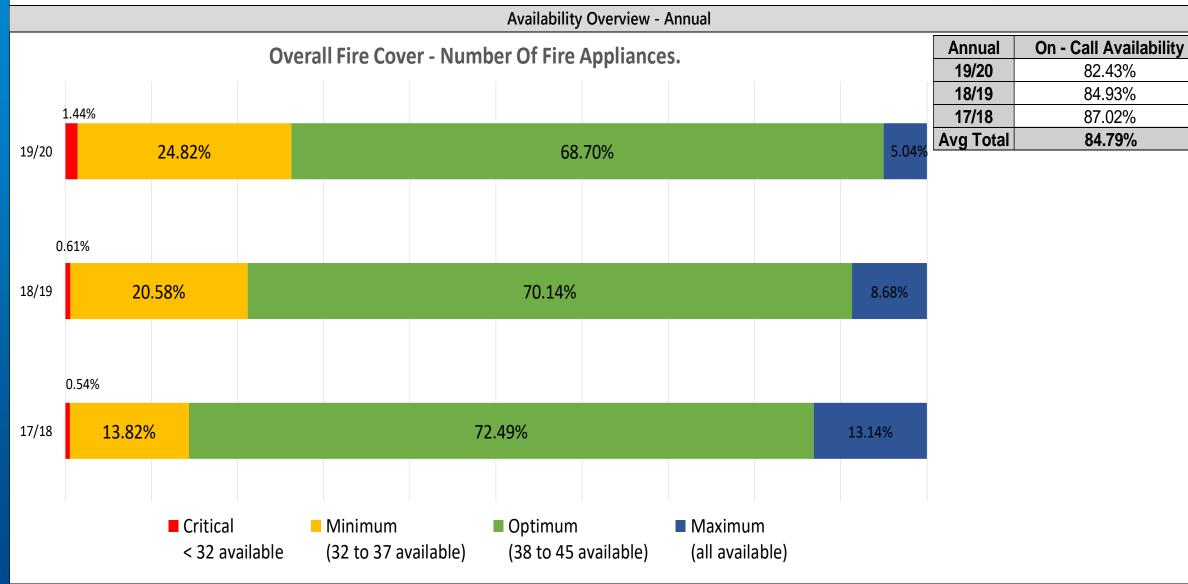
Total Fire Incidents = 1842



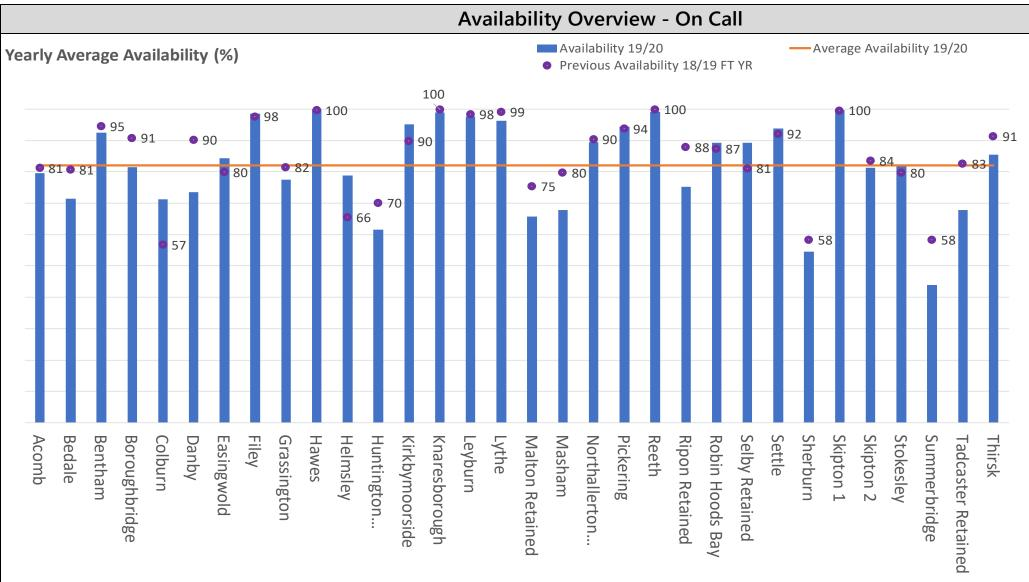












On Call Fire Engines Average Availability 19/20

82.43%

On Call Fire Engines Average Availability 18/19

84.93%



