## **Public Accountability Board**



Meeting Date: 31<sup>st</sup> March 2020



BE SAFE FEEL SAFE

## Agenda



## **C**aring About the Vulnerable





0

## Ambitious Collaboration

**R**einforcing Local Policing

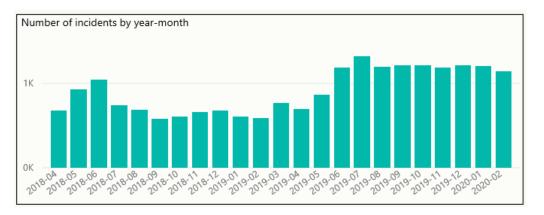




Enhancing the Customer Experience

#### **Mental Health**

#### Occurrences involving a person(s) with a mental health qualifier



- The increases in Mental Health related incidents previously reported have now become static as we start to see the a more prevalent volume of demand.
- Incidents with a Mental Health tag have accounted for 12.3% of all incidents in the last 22 months

#### Incidents with highest number of Mental Health Tag (Apr '18 - Feb '20)

Description	Volume with mental health tag	% of All Type of Incidents
CONC SAFETY/TRAPPED/INJ/ILL	10288	44.25%
MISSING PERSON	1318	41.09%
DOMESTIC INCIDENT	1901	19.22%
VIOLENCE	2275	13.83%
ASB NUISANCE	1272	7.07%

Incident data (left) relates to the initial police response where Mental health presented and was tagged on the incident

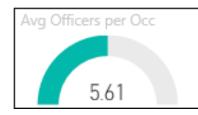
#### Use of police custody as a place of safety

Police custody must only be used for s136 MHA detainees in highly exceptional circumstances, e.g. genuinely unmanageable risks of resistance, aggression, violence or escape, or if also detained for an offence. We scrutinise every use of custody in these circumstances.

The below volumes have been reviewed and changed. Previously any s136 detention that occurred in custody has been counted, however, all but the below incidents, custody was not actually used as a place of safety, the incident occurred whilst in custody before the individual was transferred to a recognised Health Based Place of Safety and as such custody was never used as a Place of Safety. In these cases, the mental ill-health of the detainee was identified after their arrival at a custody suite.

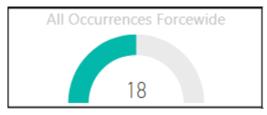
s136 Detentions (Police Custody)	May-19	Jun-19	Jul-19	Aug-19	Sep-19	Oct-19	Nov-19	Dec-19	Jan-20	Feb-20
Under 18	0	0	0	0	0	0	0	0	0	0
Aged 18 or Over	0	0	0	0	0	1	1	1	0	0
Total	0	0	0	0	0	1	1	1	0	0
Presented whilst in Custody and taken to HBPoS	2	1	1	2	3	0	4	7	5	5

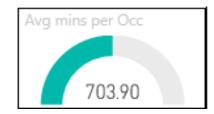
#### s136 – February 2020



#### By Occurrence Type

Closing Code Desc	Occs
CONC SAFETY/TRAPPED/INJ/ILL	14
VIOLENCE	2
AUTOCRIME	1
POLICE GENERATED ACTIVITY	1
Total	18





- February 2020 was significantly lower in volume than the average incident volume levels
  previously seen
- 0 detainees required to be taken out of the county this month
- 4 incidents required Police transportation:
  - 4 following Risk assessment
- 39% of detentions resulted in Admission

#### Gender/Age Breakdown and Repeat Nominals

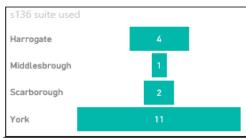


#### Mode of Transport

Method of Transport to HBPoS		
Ambulance	Caged po	Unca
		1
		Not
13	3	1

#### Outcomes

Outcome	Distinct Occs
Open to services. Returned to the community with follow up by current service	9
Formal Admission	6
Not open to services. Returned to the community without follow up	2
Informal admission	1
Total	18



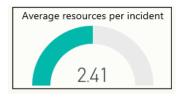
#### **HBPoS Usage**

#### Force Levels (Incidents and Crimes Committed February 2020)

#### Count of all Incidents and type



#### **Average Officers and Time Spent**

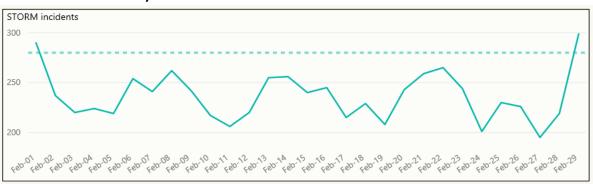




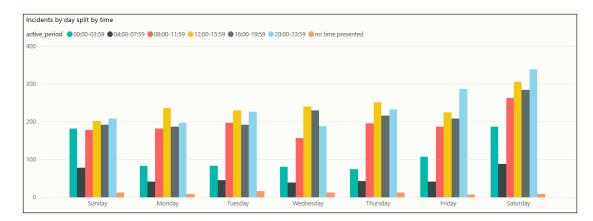
#### Highest Wards by volume of Crime

Castle	Low Harro	Selby North
173 Guildhall Inner (NYP)	145	Micklegat
166		Selby South

#### **Incident Volumes by Date**



#### Incident Volumes by Day and Time Group



#### Volume by Crime type

▲	2020 02
Arson & Criminal Damage	367
Burglary	252
Drug Offences	122
Fraud	383
Misc Crimes Against Society	56
Possession Of Weapons	22
Public Order Offences	181
Robbery	16
Sexual Offences	86
Theft	765
Vehicle Offences	217
Violence Against The Person	1067
Total	3534

2020-02

Crime

#### City Command (Incidents and Crimes Committed February 2020 – York and Selby)

#### Count of all Incidents and type



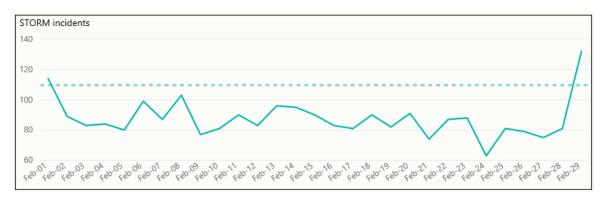
#### **Average Officers and Time Spent**



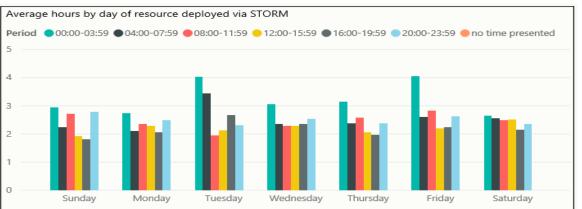
#### **Highest Wards by Crime Volume**

# Guildhall Inner (NYP)WestfieldMicklegate Outer (...Skelton, Rawcliffe a...817068Selby NorthSelby SouthHeworth166716968

#### Incident Volumes by Date



#### **Incident Volumes by Day and Time Group**



#### Volume by Crime type

Arson & Criminal Damage	126	126
Burglary	92	92
Drug Offences	39	39
Fraud	141	141
Misc Crimes Against Society	18	18
Possession Of Weapons	7	7
Public Order Offences	86	86
Robbery	7	7
Sexual Offences	24	24
Theft	363	363
Vehicle Offences	84	84
Violence Against The Person	406	406
Total	1393	1393

Crime

2020-02 Total

#### **Coastal Command (Incidents and Crimes Committed February 2020 – Scarborough and Ryedale)**

#### Count of all Incidents and type



#### Average Officers and Time Spent

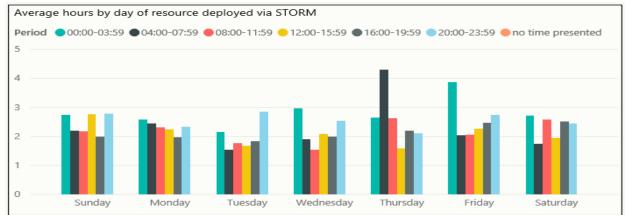




#### **Incident Volumes by Date**



Incident Volumes by Day and Time Group



#### Volume by Crime type

Arson & Criminal Damage	367	367
Burglary	252	252
Drug Offences	122	122
Fraud	383	383
Misc Crimes Against Society	56	56
Possession Of Weapons	22	22
Public Order Offences	181	181
Robbery	16	16
Sexual Offences	86	86
Theft	765	765
Vehicle Offences	217	217
Violence Against The Person	1067	1067
Total	3534	3534

2020-02

Crime

#### **Highest Wards by Crime Volume**

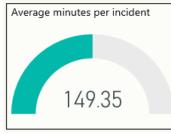
Castle	North Bay	Ramshill	Woodlands
	49	47	40
		Eastfield	Falsgrave Park
173	49	45	38

#### Count of all Incidents and type

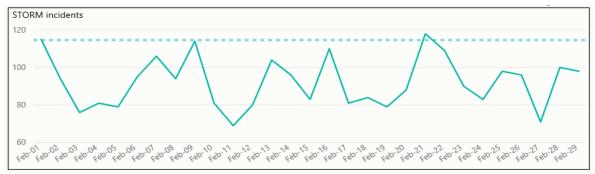


#### **Average Officers and Time Spent**

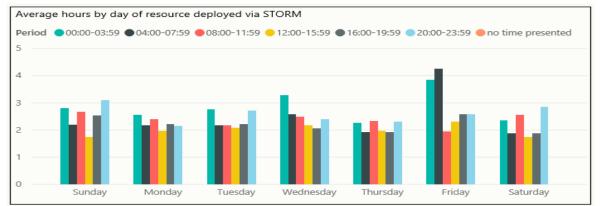




#### **Incident Volumes by Date**



#### Incident Volumes by Day and Time Group



#### Volume by Crime type

Arson & Criminal Damage	152
Burglary	114
Drug Offences	56
Fraud	153
Misc Crimes Against Society	21
Possession Of Weapons	9
Public Order Offences	48
Robbery	5
Sexual Offences	31
Theft	252
Vehicle Offences	104
Violence Against The Person	345
Total	1290

2020-02

Crime

#### **Highest Wards by Crime Volume**

Low Harrogate	Northallert	New Park	Starbeck
	42	35	31
	Granby	Knaresbo	Skipton
145	37	35	31

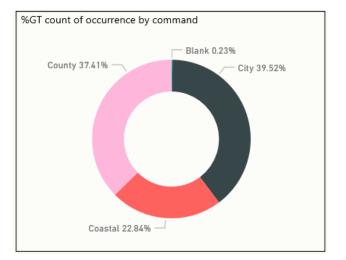
#### **CRIME – Financial Year to Date Comparison (Crimes by Committed Date)**

	2017/2018	2018/2019	2019/2020	% Diff (18/19 compared 19/20)
Arson & Criminal Damage	5392	5660	5038	-10.99%
Burglary	3333	3659	3426	-6.37%
Drug Offences	1355	1440	1472	2.22%
Misc Crimes Against Society	694	726	767	5.65%
Possession Of Weapons	228	268	296	10.45%
Public Order Offences	1415	2184	2667	22.12%
Robbery	150	205	211	2.93%
Sexual Offences	1096	1230	1180	-4.07%
Theft: All Other Theft	3973	4400	4008	-8.91%
Theft: Bicycle Theft	1059	1144	1024	-10.49%
Theft: Shoplifting	4286	4124	4090	-0.82%
Theft: Theft From Person	369	449	437	-2.67%
Vehicle Offences	2262	2191	2184	-0.32%
Violence Against The Person	10087	13188	14416	9.31%
Grand Total	35699	40868	41216	0.85%

#### % Split of Crime Types

Violence Against The Person	Theft	Arson & Criminal Damage	Burglary	Public Or	Dru
		10.38%	6.93%	4.88%	3.1
		Fraud	Vehicle Offences		1is
30.86%			5.15%	2.18%	.4

#### % split of all crimes by Command



#### **CRIME FOCUS – Financial Year To Date**

			HAM 8	& RICH SNC	<mark>0202/6102</mark> 5744	12:60% period '18	e Jam			~		SCAR & RYE SNC	2019/2020	% diff Same Period '18
	1		Burgla	rv	416	-9.37%	-		5				1102	-
	- (		Theft:	•	586	5.40%						Burglary	631	-9.34%
	2			Shoplifting	390	9.55%			mi			Theft: Other	903	-14.16%
~				al Damage	711	-4.05%			< 5			Theft: Shoplifting	876	-7.10%
	2			offences	159	52.88%			- <u>L</u>			Criminal Damage	1337	
	1			ce Offences	1864	10.49%						Drug Offences	378	-6.20%
~~~~~~~~~~~~~~~~~~~~~~~~~~~~~~~~~~~~~~~	Au	····		7-	500	2				0	~	Violence Offences		0.00%
CRAVEN SNC	2019/2020	% diff Same Period '18	$\searrow$			la	M	~	YORK SNC	2019/2020	% diff Same Period '18		<u></u>	2
CRAVEN SNC	019/	diff erio						С	RIME	12905	3.39%	5		
CRIME	⊼ 2308	-		~				1	Burglary	804	-13.92%	James -		
Burglary	307	<b>11.44%</b> -4.06%		2					Theft: Other	1125	10.00%	5		
Theft: Other		-14.84%		5. C					Theft: Shoplifting	1594	8.14%	2.5		
Theft: Shoplifting	190	25.83%				20	пе 18		Criminal Damage	1294	-14.02%			
Criminal Damage		-13.08%		HARROO	GATE	2019/2020	% diff Same Period '18		Drug Offences	439	-0.68%		0	8 8
Drug Offences	78	18.18%				019	diff eric		Violence Offences	3911	3.08%	SELBY SNC	/202	San d '1
Violence Offences				CRIME		∾ 8295	% <b>-</b> 6.31%	- {	No have	n he		SELDT SINC	2019/2020	% diff Same Period '18
	0.1	2010070	200	Burglary		789	-4.94%	si.		15				-
				Theft: Oth	er	13	1.63%	3	5	- L		CRIME	<b>4329</b> 470	<b>5.59%</b> 13.25%
				Theft: Sho		732	-8.96%			- 1		Burglary	470 363	-24.22%
				Criminal D		1032	-12.84%		2	2		Theft: Other		-24.22%
				Drug Offer	•	289	2.48%		<u></u>	-	5	Theft: Shoplifting Criminal Damage		-22.42% -21.14%
				Violence C			13.90%		PA	a part and		Drug Offences	435 125	-6.02%
							_0.00,0		5 50			•	125	-0.02% 13.90%
									Same			violence Offences	1433	13.30/0

#### **CRIME FOCUS – Domestic Abuse (Last 3 years)**



District	Total
Blank	33
Craven	868
Hambleton	1503
Harrogate	2901
Richmondshire	901
Ryedale	1009
Scarborough	4326
Selby	1980
York	4948
Total	18469

- There has been a year on year increase in the volume of Domestic Abuse related recorded crimes since 2016/17. There was a 43.4% increase in the volume of Domestic Abuse recorded crimes between 2017/18 and 2018/19, from 4,402 to 6,311. The volume of Domestic Abuse related non-crime occurrences has decreased by 2.3% between 2017/18 and 2018/19, from 4,395 to 4,295.
- Cases spike at weekends and in the summer months. The majority of reports consist of violence, either with or without injury. Increases are being seen across most age groups but most noticeably in the 16-18 range and also child on parent offending. The changes to the definition and scope of domestic abuse have in part contributed to the increase. For example, the reduction of the lower age limit from 18 to 16, and the introduction of offences of controlling or coercive behaviour have affected recording levels.
- Domestic abuse related stalking and harassment is also prevalent with continued frequent contact by telephone or online continuing the controlling elements of the former relationship after it has ended. Increases are also being noted in the reporting of non-recent offending in a domestic setting but this remains less than 10%. There is no longer a time limit on abuse evidence, which previously stood at five years. Additionally, the range of documents accepted as evidence of abuse has been widened to include statements from domestic violence support organisations and housing support officers. It has been noted that investigations are tending to deal with multiple crime reports as non-recent crimes are increasingly reported as part of current investigations.

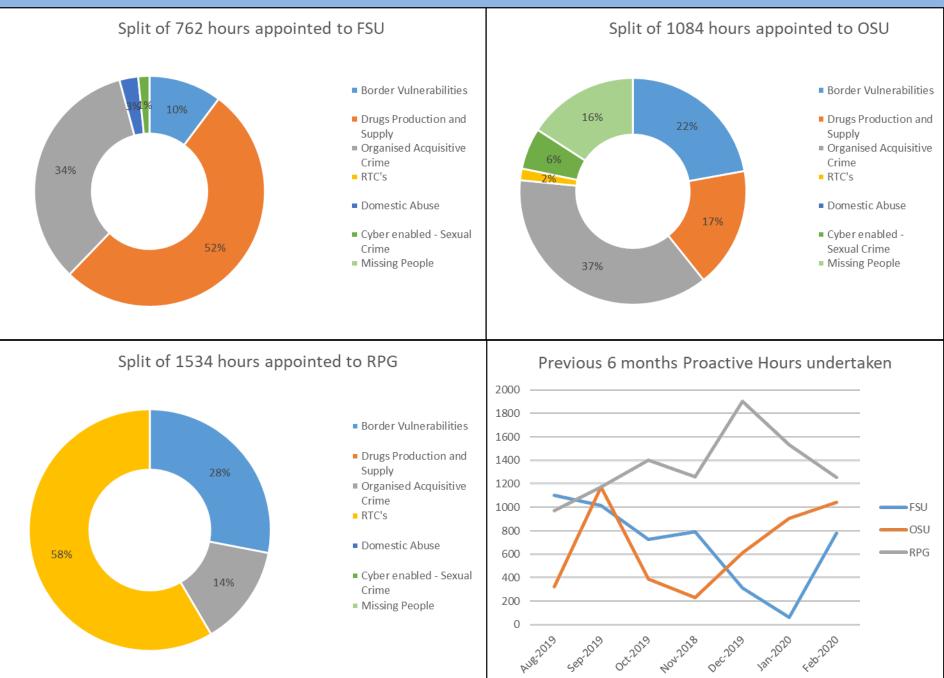
#### ANTI SOCIAL BEHAVIOUR, PUBLIC SAFETY & WELFARE

#### AND CASUALTIES FROM ROAD TRAFFIC COLLISIONS THAT ARE KILLED & SERIOUSLY INJURED

				HAM & RICH SNC	2019-2020	% diff Same Period '18				~		9	œ
		_	ASI			-17.79% 5.43%	rt.	5	5	1	SCAR & RYE SNC	2019-2020	% diff Same Period '18
	1		N	lissing Person	259	8.37%		5			ASB	5200	
	-{		C	oncern Safety	2349	-0.80%					PSW	18296	<b>6</b> -2.16%
	$\mathcal{P}^{-}$		D	omestic Inc	558	-4.78%		mi			Missing Person	671	2.29%
<	Q		KSI		285	1.42%		< 50			Concern Safety	4496	-5.35%
	2							1. L			Domestic Inc	1194	-16.91%
	3							1	0	~	KSI	303	-9.82%
~~~~~~~~~~~~~~~~~~~~~~~~~~~~~~~~~~~~~~~	بر 20	19 19 19			2	M		YORK SNC	2019-2020	% diff Same Period '18		~	5
CRAVEN SNC	2019-2020	% diff Same Period '18	20				1	ASB	5936	-15.41%		12	- T
	201	Per		1			x,	PSW	20652	1.19%			
ASB	796	-23.75%		HARROGATE	2019- 2020	% diff Same	SL' DOIY94	Missing Person	572	-11.32%	1000		
PSW	4136	-0.07%		HARROGATE	20 20	Sal	erio	Concern Safety	4682	-8.96%	5	•	
Missing Person Concern Safety Domestic Inc	89 955 177	2.30% -6.28% -11.06%		ASB PSW	3617 14466	-8.89% 3.24%	6	Domestic Inc KSI	1049 426	-17.47% -4.27%	SELBY SNC	2019-2020	% diff Same Period '18
KSI	132	-19.02%		Missing Person	514 3044	-14.33 -5.23%	- Personal di	Some .			ASB	1857	-14.58%
		<u> </u>		Concern Safety Domestic Inc	5044 745	-9.48%		N. N.	- 6		PSW	7391	-2.25%
		3	لس	KSI	325	-3.27%		1 m	~?		Missing Person	174	0.00%
				KJI	525	-3.277	0				Concern Safety	1593	-6.07%
								7	- 3		Domestic Inc	516	-9.31%
								5			KSI	156	0.65%
	lents co	ntinue to	be the	all SNCs long term increas cident type occurr	-		ing	12.5	~~~~~~~~~~~~~~~~~~~~~~~~~~~~~~~~~~~~~~~	3			

across all SNCs. However, Domestic Incident type occurrences are long term decreases in volume

#### Proactivity: How has proactive policing contributed to control strategies? (February 2020)



#### **Rural Task Force**

#### Caring for the Vulnerable

"Down on the Farm" developed in collaboration with NHS Tees, Esk, Wear Valley Trust, Yorkshire Agricultural Society, NFU, NYCC, to increase self-referrals and awareness of mental health support and intervention available to those suffering with mental health issues in rural communities.

Rural Vulnerability forum being developed to address concerns about various aspects of vulnerability in the rural community, and how support can be given to rural victims who fall short of the threshold for support by Victim Support.

Training around domestic abuse was delivered to RSPCA partners and was well received. This may lead to a roll out of similar training; nationally to the RSPCA, to other relevant partners, and on other areas of vulnerability.

Vulnerable victims have recently been identified and appropriate referrals have been made.

Property Marking Events are regularly held to provide reassurance and a deterrent against theft.

#### Ambitious Collaboration

Operation Checkpoint was held on 11<sup>th</sup> February and was a great success with 4 arrests, 4 vehicles seized and 3 people dispersed from the county.

Local meetings with neighbouring forces occur monthly between PC's / PCSO's on area, and neighbouring force NPT's, to share intelligence and operational activity. Op Owl raising awareness of bird crime. PS512 Grainger coordinated this nationally which involved 26 forces last year, resulting in over 7.5million social media

interactions over the weekend. Dates for Op Owl for 2020 are agreed, the first weekend is on 18<sup>th</sup> and 19<sup>th</sup> of April. We currently have 33 forces signed up.

Members of the team have been working with the Environment Agency conducting a warrant at a commercial premises investigating illegal dumping of waste.

Work ongoing with partners to disrupt criminal activity of OCG's especially Existence, involving National Food Crime Unit and Trading Standards.

The team has been working with the RSPB, Natural England and the laboratories at FERA in York and SASA in Edinburgh over the last few weeks.

#### **Reinforcing Local Policing**

Identify and support local priorities including proactive patrol, in particular in response to recent issues of fox hunting in the Selby area.

Op Extractor is an ongoing OCG management into group committing rural burglaries in the north of county. A file is currently with the CPS and early reports are looking like there will be multiple charges for multiple offenders.

Op Existence investigation into livestock theft and subsequent sale, OCG management and working with partners such as NFCU and Environmental Health to tackle OCG. Recent arrests have been made in regards to this group and extensive enquiries are ongoing.

Further arrests have been made in Cleveland, South Yorkshire and West Yorkshire recently, with officers proactively following up enquiries rather than waiting for neighbouring forces to act on information. This has also resulted in stolen property including quad bikes and agricultural equipment being returned to owners.

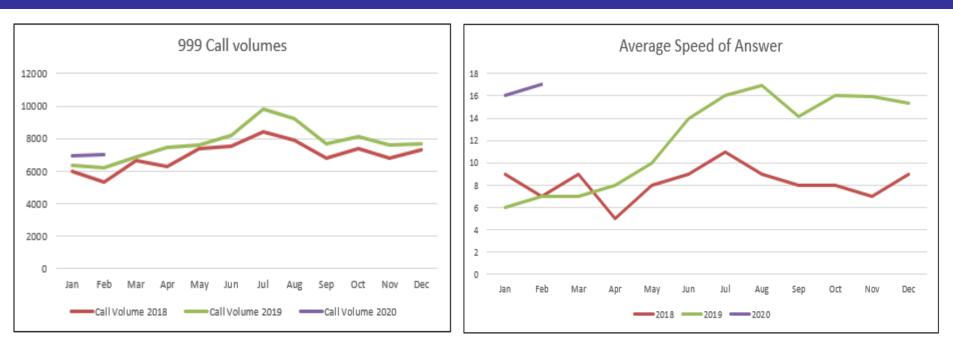
Members of the team have been down into Humberside on several occasions recently, arresting suspects for a series of thefts from cars in rural locations. We are currently entering a bid for the Safer Streets Fund to try to obtain additional funding for our prevention work.

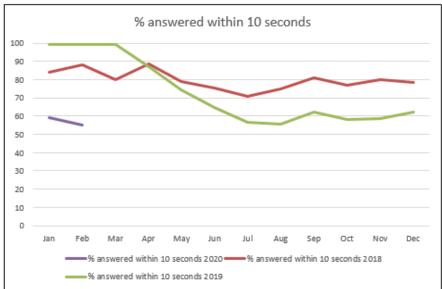
#### Enhancing Customer Experience

Mobile Rural Watches are now established in all districts of North Yorkshire, their activity being collated under Op Harvester. An event was held in Thirsk to train and update some of the 200+ mobile rural watch PSV's. WhatsApp is being used very successfully to support these groups and has been pioneering in both gathering intelligence and providing reassurance to communities. This will soon be across all Watch schemes. There are 3 new watch schemes being set up. The latest being in Thixendale.

Numerous local events are still being attended on area, ranging from shows, to local marts, to farm open days, enabling contact, engagement with, and information flow between the team and rural public. Recent events attended include Farm Open days, Ripon Farm Services event at the GY showground and York Agri Mart. Internal SharePoint and Intranet sites are up and running to communicate the work of RTF to police colleagues.

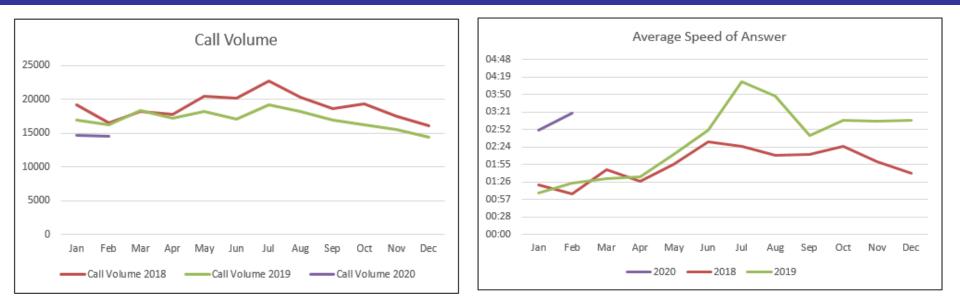
#### **Initial Contact – 999**

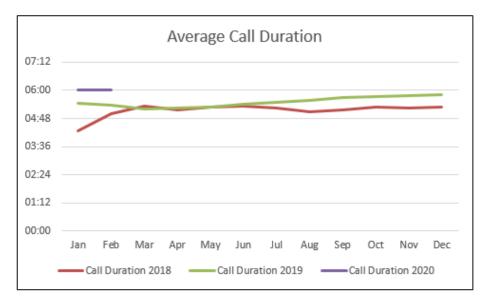




- 0.77% Increase in call volume compared to January 2020
- 32.27% increase in calls compared to February 2018
- Increase in volume follows national trend
- 13.45% increase in calls compared to February 2019

#### **Initial Contact - 101**





- Slight decrease in volume of 1.51% compared to January 2020
- 11.22% decrease in calls compared to February 2019

### Local Policing – Police and Crime Plan 2017-2021

Hambleton	2018/2019	2019/2020	Diff
Burglary	347	279	-19.60%
Road	4912	4037	-17.81%
 Mental Health	1344	1856	38.10%

Richmondshire	2018/2019	2019/2020	Diff
Drug Offences 🚽	23	53	130.43%
Burglary	112	139	24.11%
ASB	848	726	-14.39%

		200		
×	Scarborough	2018/2019	2019/2020	Diff
r	Burglary	541	495	-8.50%
ξ.	Drug Offences	337	338	0.30%
	ASB	5266	4373	-16.32%

- 10 h

	Ryedale	2018/2019	2019/2020	Diff
	Burglary	155	137	-11.61%
٩.,	Drug Offences	66	40	-39.39%
	ASB	910	826	-9.23%
	Road	3042	2617	-13.97%

and the second se			
Harrogate	2018/2019	2019/2020	Diff
Burglary	830	789	-4.94%
ASB	3970	3615	-8.94%
Road	8199	6418	-21.72%
Cyber	141	367	160.28%

Craven	2018/2019	2019/2020	Diff
Burglary	320	307	-4.06%
Road	2322	2107	-9.26%
Crime	2214	2554	15.36%

	1	and the second sec		
	York	2018/2019	2019/2020	Diff
	Violence	3976	3924	3.37%
	Burglary	935	804	-14.01%
	ASB	7017	5928	-15.52%
<u></u>	Cyber	220	532	141.82%

Selby	2018/2019	2019/2020	Diff
Drug Offences	133	126	-5.26%
Burglary	415	470	13.25%
ASB	2174	1850	-14.90%
Cyber	94	203	115.96%

#### GLOSSARY

#### Glossary

- ASB = <u>A</u>nti-<u>S</u>ocial <u>B</u>ehaviour
- CMS = Community Messaging System
- Concern Safety = Concern for Safety includes all occurrences where there is a concern for an individuals safety or welfare
- Fraud Offences = These are not included in the crime statistics as they are not reported by forces to the Home Office. Instead these crimes are passed to Action Fraud and statistics are collated by that agency
- FSU = Firearms Support Unit
- I Grade = priority assigned by control room for an incident requiring Immediate police response
- KSI = A casualty Killed or Seriously Injured as a result of a Road Traffic Collision on a public road
- MCU = <u>Major C</u>rime <u>U</u>nit
- Miss Pers = Missing Person
- MO = <u>M</u>odus <u>O</u>perandi
- NPS = <u>New P</u>sychoactive <u>Substances</u> is the official term for Legal Highs
- NTE = <u>N</u>ight <u>T</u>ime <u>E</u>conomy
- OCG = Organised Crime Group
- OSU = Operational <u>Support Unit a specialist unit which is deployed around the force through tactical bidding process</u>
- OPL = Over Prescribed Limit typically the term used to describe failing a breath test
- PCSO = <u>P</u>olice <u>C</u>ommunity <u>S</u>upport <u>O</u>fficer
- PSW = Personal Safety and Welfare
- Resolved Outcome = A crime where an offender has been dealt with through sanction or restorative justice.
- RPG = <u>R</u>oads <u>P</u>olicing <u>T</u>eam
- RTF = Rural Task Force
- SNC = Safer Neighbourhood Command Area of Policing attributed to
- Sus Circs = Suspicious Circumstances includes Insecure premises and Vehicles
- TIC = Taken Into Consideration is typically where an offender admits to further offences to avoid potentially being pursued for these at a later date.

# **Public Accountability Board**

Part b) People



Reporting Period: As at end of February 2020



BE SAFE FEEL SAFE



#### Police Officers

Police Officer											-		
	Apr-19	May-19	Jun-19	Jul-19	Aug-19	Sep-19	Oct-19	Nov-19	Dec-19	Jan-20	Feb-20	Mar-20	Apr-20
Officer Long-term FTE Target	1450	1450	1450	1450	1450	1450	1450	1450	1450	1450	1450	1450	1450
Actual/ Projected Officer Numbers (includes recruitment)	1,380.88	1,378.60	1,394.28	1,414.90	1,408.81	1416.93	1434.38	1432.15	1455.66	1449.58	1460.70	1485.15	1502.15

The above figures have been amended to include the Officer FTE Budget for the month after vacancy factor and also what the projected numbers are for the rest of the financial year (figures in shaded boxes).

The actual number of Officers has increased by 20 FTE from the previous month. The 8.89 FTE leavers are broken down to 6 retirements and 1.89 resignations and 1 transfer to another Force. The number of starters is the same as projected but different in makeup. (23 student officer and 3 transferees, rather than 28 student officers projected). The number of leavers is slightly less than that projected.

The next intake of Student Officers is planned for March 2020. Student Officer intakes have been amended as part of Operation Uplift. There are further intakes of transferees throughout the year.

#### PCSO

PCSO													
	Apr-19	May-19	Jun-19	Jul-19	Aug-19	Sep-19	Oct-19	Nov-19	Dec-19	Jan-20	Feb-20	Mar-20	Apr-20
PCSO Long-term FTE Target	200	220	220	220	220	220	220	220	220	220	220	220	220
Actual/Projected PCSO Numbers (includes recruitment)	183.37	183.39	178.33	188.31	186.00	184.04	176.26	203.28	197.81	194.28	214.45	221.86	219.86

The actual number of PCSOs has decreased by 4.16 FTE. 4 PSCOs resigned, 1 of with transferred to another force and 1 became an NYP Student Officer.

The next intake of PCSOs is scheduled for March 2020.

#### <u>Staff</u>

BUDGET:	Apr-19	May-19	Jun-19	Jul-19	Aug-19	Sep-19	Oct-19	Nov-19	Dec-19	Jan-20	Feb-20	Mar-20	Apr-20
OPFCC	11.00												
Project Staff (incl Agency)	3.00												
Commissioned Services	11.8												
Corporate Services	202.8												
Chief Constable	920.8												
Total Staff FTE Budget for the month (after vacancy factor)	1149.5												
ACTUAL:													
OPFCC	12.10	12.10	11.10	11.10	9.61	7.60	7.61	9.60	9.60	9.61	13.60	15.61	
Project Staff (incl Agency)	6.00	6.00	6.00	6.00	6.00	7.00	9.00	5.00	5.00	5.00	4.00	4.00	
Commissioned Services	13.63	13.41	13.41	13.03	12.45	13.44	15.45	14.94	14.05	14.05	13.86	12.55	
Corporate Services	187.97	185.39	176.53	178.48	176.47	182.80	183.15						
Chief Constable	879.92	875.01	870.03	864.18	858.99	819.91	815.47	1018.16	1015.82	1013.02	1008.65	1011.11	
Total Staff against budget FTE	1099.62	1091.91	1077.07	1072.79	1063.51	1030.75	1030.68	1047.70	1044.47	1041.69	1040.11	1043.27	
Permanent Staff FTE	1039.46	1029.98	1016.05	1008.01	1006.71	979.74	978.06	990.44	986.59	981.18	981.20	984.51	
Temporary Staff FTE (not including agency)	53.67	54.45	53.53	58.28	49.31	44.51	44.12	44.51	43.72	46.36	44.37	44.23	
Agency Staff FTE	6.49	7.49	7.49	6.49	7.49	6.49	8.49	12.74	14.15	14.15	14.53	14.53	
Total Staff against budget FTE	1099.62	1091.92	1077.07	1072.78	1063.51	1030.74	1030.67	1047.69	1044.47	1041.69	1040.10	1043.27	

The Staff Budget has been adjusted for 2017/2018. The budget is managed on a monthly basis depending upon business requirements and therefore is likely to change during the financial year.

The projections remain static as the majority of current recruitment is internal; therefore we are unlikely to see a significant increase in staff numbers over all.

Corporate Services has now been added into Chief Constable. All rows include Agency staff unless stated.

OPCC figures do not include the PCC / DPCC. The total number of actual Staff has increased by 3.17 FTE from the previous month.

No agency staffs are in supernumerary posts.

14.53 x agency staff are backfill or interim postings against established posts (includes part time agency staff).

	Apr-19	May-19	Jun-19	Jul-19	Aug-19	Sep-19	Oct-19	Nov-19	Dec-19	Jan-20	Feb-20	Mar-20	Apr-20
Total Budget of all Officers, PCSO and Staff	2722.5												
Total Actual Number of all Officers, PCSO and Staff	2657.38	2646.39	2642.17	2669.50	2650.84	2625.22	2632.82	2670.38	2683.78	2671.40	2700.72	2719.75	

**Citizens in Policing** 

Citizens in Policing													
	Apr-19	May-19	Jun-19	Jul-19	Aug-19	Sep-19	Oct-19	Nov-19	Dec-19	Jan-20	Feb-20	Mar-20	Apr-20
Specials long-term FTE Target	286.00												
Actual Specials FTE	114.00	125.00	122.00	117.00	110.00	109.00	104.00	110.00	105.00	105.00	104.00	99.00	
Actual Volunteers (including Police Cadets)	331.00	331.00	308.00	308.00	308.00	296.00	295.00	302.00	303.00	303.00	300.00	300.00	

The actual number of Special Constables has reduced by 5 from the previous month.

We currently have 300 volunteers in the following roles;

Volunteer Advisors

Front Counter Support

Safer Neighbourhood Support

Rural Watch Patrol

Tape and information facilitator

Police Cadets

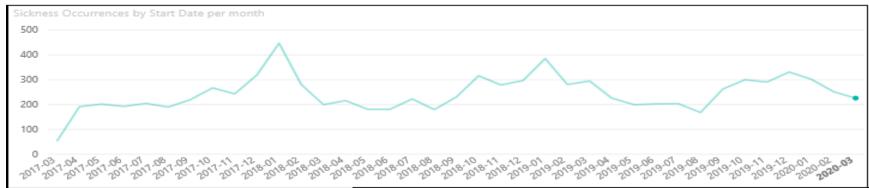
Police Cadet Leaders

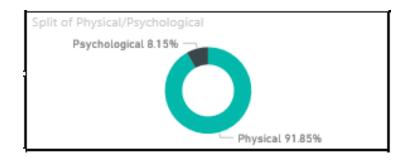
PSV Driver

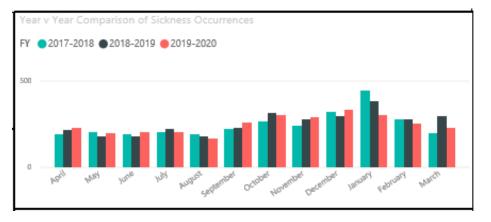
Neighbourhood Support Volunteer

Vehicle Checker

#### Sickness Data







#### **Current initiatives**

- Launch of e series platforms and on line toolkits to support 24/7 access and enhanced self-service options for individuals, managers and leaders.
- Enhancements to policies, procedures and guidance to reduce bureaucracy and ensure they are efficient and effective as possible.
- Targeted action and review of our long term sickness cases.
- Continued support and delivery of our Well-being approach and Well-being passports

## **Absence – National vs NYP**

(days lost on average per employee as at 31<sup>st</sup> March 2019)

