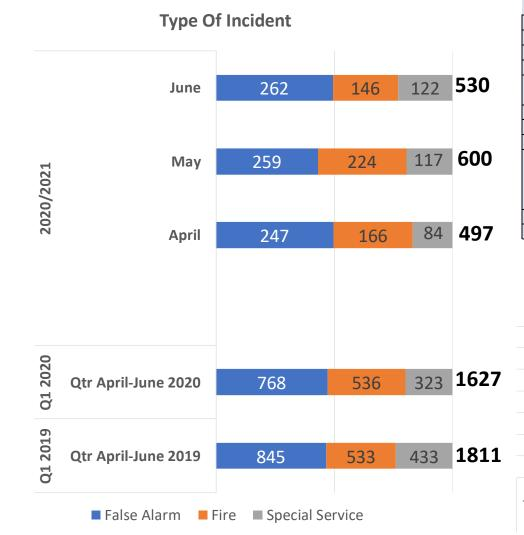


Performance Summary

June 2020







Rank	Top 10 Incidents	June 2020	Qtr: April-June 2020	Qtr: April-June 2019
1	Misc - False Alarm From Automatic Fire Alarm	206	543	639
2	Fire - In Open - Small	71	284	254
3	Misc - False Alarm Good Intent	64	248	184
4	Residential Fire	15	65	73
5	Fire - Vehicle Small	13	30	34
Э	Rescue - Persons Trapped Non Emergency	13	37	39
6	Fire - Building Other	12	30	25
7	Persons Locked Out/In	10	26	16
8	Road Traffic Collision Scene Safety	9	19	52
	Flooding - Inside Premises	8	19	21
9	Assist Ambulance - Gain Entry	8	25	19
	Rescue - Animal Small	8	14	10
	Fire - Chimney (Occupier)	8	25	24
10	Rescue - Animal Large	7	14	10
	Overall	452	1379	1400

False Alarm From Automatic Fire Alarms - July 2018 - June 2020



Jul Aug Sep Oct Nov DecJan Feb Mar Apr May Jun Jul Aug Sep Oct Nov DecJan Feb Mar Apr May Jun201820192020



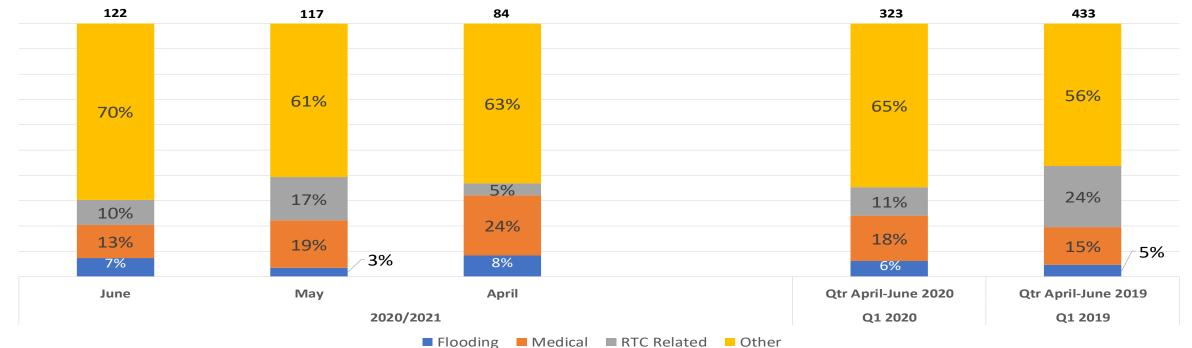
Special Service Breakdown & Road Traffic Collisions Fatalities

Special Services		Jun-20	Qtr: April- June 2020	Qtr: April- June 2019
Flooding	Flooding - Inside Premises	8	19	20
Flooding	Flooding - In Open	1	1	0
	Assist Ambulance - Gain Entry	8	25	19
Medical	Assist Other Agency - Emergency	3	18	28
Wiedicai	Assist Police - Gain Entry - Medical	2	11	12
	Person Collapsed	3	4	6
Road Traffic Collisions	RTC Related Incidents	12	36	104
Flooding, Medical and Road Traffic Collisions		37	114	189
	Other	85	209	244
	Total Special Service Incidents	122	323	433

Category	June	Qtr: April- June 2020	Qtr: April- June 2019
Total No Of Reported Fatalities By NYFRS	3	8	16
Total No Of Reported Road Traffic Collision Fatalities By NYFRS	2	2	4

Special Service incidents are incidents that aren't Fire related, this is RTC's, assisting with Dangerous Structures, Rescues of People from Water, Flooding, Animal Rescues, Ring Removals, Gaining Entry, Hazardous Material Incs, MTA, Civil Disturbance etc.

Incident type as % of all Special Services





Fires Overview

Primary Fires are generally more serious fires that harm people or cause damage to property, meeting one of the following conditions: building fires, vehicle fire or some outdoor structure; any fire involving fatalities, casualties or rescues; or fire attended by at least 5 pumping appliances.

Secondary Fires are generally small outdoor fires, not involving people or property, refuse fires, grassland fires and fires in derelict buildings or vehicles.

Chimney Fire

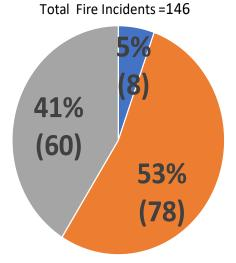
Primary Fire

Secondary Fire

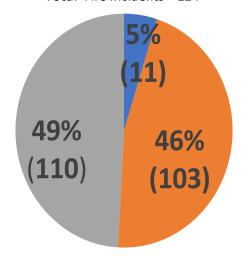
Category	June 2020	Qtr: April- June 2020	Qtr: April- June 2019
Total No Of Reported Accidental Fires	77	280	272
Total No Of Reported Of Deliberate Fires	49	198	222

Type Of Fires May

Total Fire Incidents = 224



Type Of Fires June



Category June 2020 Qtr: AprilJune 2019 Number of Accidental Dwelling Fires 20 87 104

			l
	June 2020	Qtr: April- June 2020	Qtr: April- June 2019
Number Of Reported Fire Injuries By NYFRS	0	3	15
Accidental	0	3	14
Deliberate	0	0	1

Type Of Fires April

Total Fire Incidents = 166

