Public Accountability Board

Meeting Date: 26th January 2021





Agenda

999



Caring About the Vulnerable

Mental Health s136 Detentions



Ambitious Collaboration



Reinforcing Local Policing



101

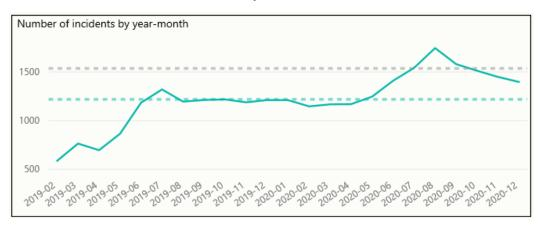
Local Priorities



Enhancing the Customer **Experience**

Mental Health

Occurrences with a mental health qualifier



- There has been a dip in Mental Health related incidents this month. As a result of the extended use of the auto tag facility used by the FCR, this has increased the number of mental health qualifiers applied since May 2020.
- Incidents with a Mental Health tag have accounted for 17.33% of all incidents in the last 23 months and have accounted for 20.97% of all incidents in December 2020.

Incidents with highest number of Mental Health Tag (01st February '19 - 31st December '20)

| Description | Volume with mental health tag | % of All Type of Incidents |
|-------------------|-------------------------------|----------------------------|
| CONCERN SAFETY | 10992 | 39.21% |
| MISSING PERSON | 1833 | 6.54% |
| DOMESTIC INCIDENT | 2902 | 10.35% |
| VIOLENCE | 3939 | 14.05% |
| ASB NUISANCE | 1553 | 5.54% |

Incident data (left) relates to the initial police response where Mental health presented and was tagged on the incident

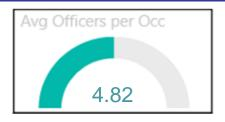
Use of police custody as a place of safety

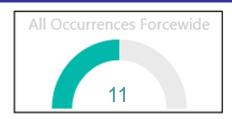
Police custody must only be used for s136 MHA detainees in highly exceptional circumstances, e.g. genuinely unmanageable risks of resistance, aggression, violence or escape, or if also detained for an offence. We scrutinise every use of custody in these circumstances.

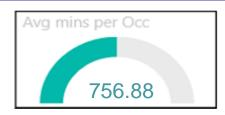
The below volumes have been reviewed and changed. Previously any s136 detention that occurred in custody has been counted, however, all but the below incidents, custody was not actually used as a place of safety. The incident occurred whilst in custody before the individual was transferred to a recognised Health Based Place of Safety and as such custody was never used as a Place of Safety. In these cases, the mental ill-health of the detainee was identified after their arrival at a custody suite.

| s136 Detentions (Police Custody) | Mar-20 | Apr-20 | May-20 | Jun-20 | Jul-20 | Aug-20 | Sep-20 | Oct-20 | Nov-20 | Dec-20 |
|--|--------|--------|--------|--------|--------|--------|--------|--------|--------|--------|
| Under 18 | 0 | 0 | 0 | 0 | 0 | 0 | 0 | 0 | 0 | 0 |
| Aged 18 or Over | 1 | 0 | 0 | 0 | 0 | 0 | 0 | 0 | 0 | 0 |
| Total | 1 | 0 | 0 | 0 | 0 | 0 | 0 | 0 | 0 | 0 |
| Presented whilst in Custody and taken to HBPoS | 3 | 8 | 6 | 2 | 4 | 2 | 2 | 2 | 2 | 4 |

s136 - December 2020







By Occurrence Type

| Type of Occ | Total |
|---------------------------|-------|
| Crime Related | 2 |
| Personal Safety/Welfare | 7 |
| Police Generated Activity | 1 |
| Road Related | 1 |
| Total | 11 |

- December 2020 is significantly lower in volume than the average incident volume levels previously seen.
- 0 detainees required to be taken out of the county this month
- 5 incidents required Police transportation:
 2 following Risk assessment
- 27.27% of detentions resulted in Admission

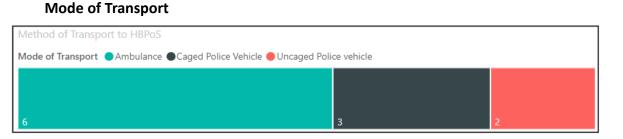
Gender/Age Breakdown and Repeat Nominals

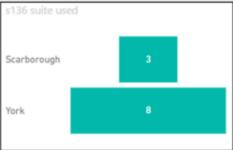


Outcomes

| Outcome Group | Occurrences | % of Total |
|---------------------------|-------------|------------|
| Returned to the Community | 8 | 72.73% |
| Admitted | 3 | 27.27% |
| Total | 11 | 100.00% |

18 or Over Female 18 or Over Male Under 18 Female





Force Levels (Incidents and Crimes Committed December 2020)

Count of all Incidents and type

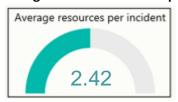
Count of Incidents

6668

Total Crimes Committed

3118

Average Officers and Time Spent

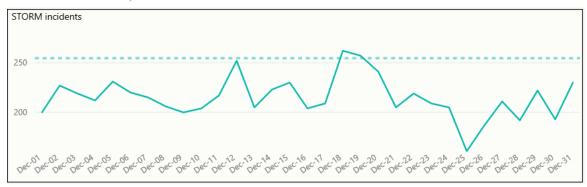




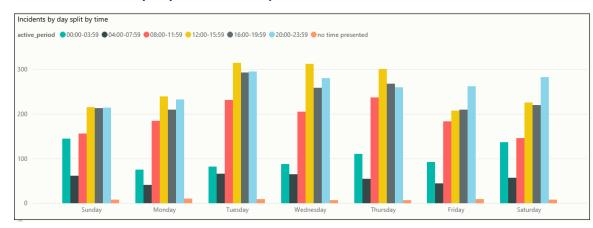
Highest Wards by volume of Crime

| Guildhall Inner (NY | Heworth | Clifton | Eastfield | Skelton, | Selby |
|---------------------|-----------------|---------|-------------|------------|----------|
| 151 | 89 | | Woodlands | Fishergate | Starbeck |
| Castle 144 | Westfield 83 | Low Har | Selby South | Micklega | Northa |

Incident Volumes by Date



Incident Volumes by Day and Time Group



| Crime | 2020-12 | Total ▼ |
|-----------------------------|---------|------------|
| Violence Against The Person | 1063 | 1063 |
| Theft | 517 | 517 |
| Arson & Criminal Damage | 419 | 419 |
| Fraud | 356 | 356 |
| Public Order Offences | 228 | 228 |
| Burglary | 195 | 195 |
| Drug Offences | 126 | 126 |
| Vehicle Offences | 98 | 98 |
| Sexual Offences | 48 | 48 |
| Misc Crimes Against Society | 41 | 41 |
| Possession Of Weapons | 18 | 18 |
| Robbery | 9 | 9 |
| Total | 3118 | 3118 |

City Command (Incidents and Crimes Committed December 2020 – York and Selby)

Count of all Incidents and type

Count of Incidents

2517

Total Crimes Committed


1237

Average Officers and Time Spent

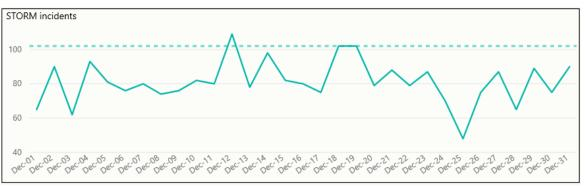




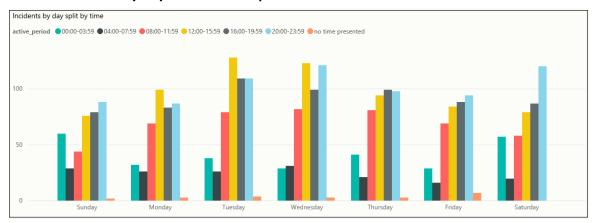
Highest Wards by Crime Volume



Incident Volumes by Date



Incident Volumes by Day and Time Group



| Crime | 2020-12 | Total ▼ |
|-----------------------------|---------|------------|
| Violence Against The Person | 391 | 391 |
| Theft | 274 | 274 |
| Arson & Criminal Damage | 154 | 154 |
| Fraud | 124 | 124 |
| Public Order Offences | 88 | 88 |
| Burglary | 73 | 73 |
| Drug Offences | 47 | 47 |
| Vehicle Offences | 36 | 36 |
| Sexual Offences | 24 | 24 |
| Misc Crimes Against Society | 16 | 16 |
| Possession Of Weapons | 5 | 5 |
| Robbery | 5 | 5 |
| Total | 1237 | 1237 |

Coastal Command (Incidents and Crimes Committed December 2020 – Scarborough and Ryedale)

Count of all Incidents and type

Count of Incidents

1616

Total Crimes Committed

796

Average Officers and Time Spent





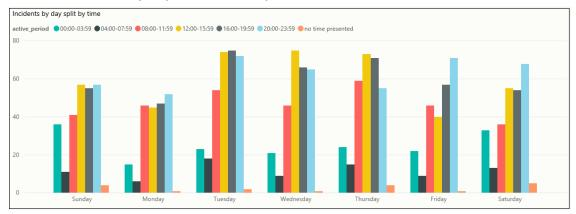
Highest Wards by Crime Volume



Incident Volumes by Date



Incident Volumes by Day and Time Group



| Crime | 2020-12 | Total ▼ |
|-----------------------------|---------|------------|
| Violence Against The Person | 335 | 335 |
| Arson & Criminal Damage | 103 | 103 |
| Theft | 94 | 94 |
| Fraud | 86 | 86 |
| Public Order Offences | 66 | 66 |
| Drug Offences | 40 | 40 |
| Burglary | 30 | 30 |
| Vehicle Offences | 16 | 16 |
| Sexual Offences | 12 | 12 |
| Misc Crimes Against Society | 8 | 8 |
| Possession Of Weapons | 5 | 5 |
| Robbery | - 1 | 1 |
| Total | 796 | 796 |

County Command (Incidents and Crimes Committed December 2020 – Hamb, Rich, H'gate and Craven)

Count of all Incidents and type

Count of Incidents

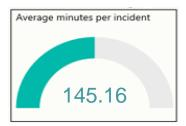
2511

Total Crimes Committed

1082

Average Officers and Time Spent





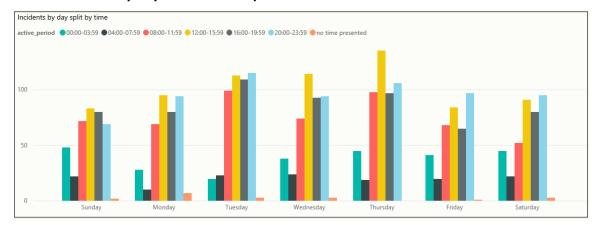
Highest Wards by Crime Volume



Incident Volumes by Date



Incident Volumes by Day and Time Group

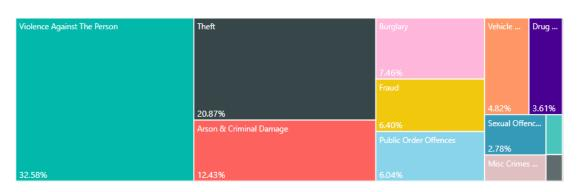


| Crime | 2020-12 | Total ▼ |
|-----------------------------|---------|------------|
| Violence Against The Person | 337 | 337 |
| Arson & Criminal Damage | 161 | 161 |
| Γheft | 148 | 148 |
| raud | 146 | 146 |
| Burglary | 92 | 92 |
| Public Order Offences | 74 | 74 |
| Vehicle Offences | 46 | 46 |
| Orug Offences | 39 | 39 |
| Misc Crimes Against Society | 17 | 17 |
| Sexual Offences | 12 | 12 |
| Possession Of Weapons | 7 | 7 |
| Robbery | 3 | 3 |
| Total | 1082 | 1082 |

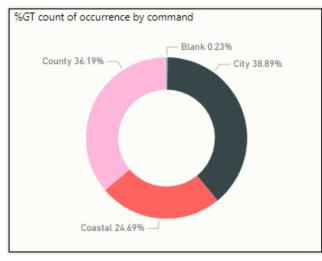
CRIME – Financial Year to Date Comparison (Crimes by Committed Date)

| | 2018/2019 | 2019/2020 | 2020/2021 | % Diff (19/20 compared 20/21) |
|-----------------------------|-----------|-----------|-----------|-------------------------------|
| Arson & Criminal Damage | 4688 | 4327 | 3802 | -12.13% |
| Burglary | 3006 | 2869 | 1759 | -38.69% |
| Drug Offences | 1220 | 1272 | 1335 | 4.95% |
| Misc Crimes Against Society | 573 | 728 | 512 | -29.67% |
| Possession Of Weapons | 228 | 267 | 293 | 9.74% |
| Public Order Offences | 1768 | 2381 | 2532 | 6.34% |
| Robbery | 173 | 174 | 151 | -13.22% |
| Sexual Offences | 995 | 1077 | 623 | -42.15% |
| Theft: All Other Theft | 3664 | 3373 | 2179 | -35.40% |
| Theft: Bicycle Theft | 1000 | 848 | 629 | -25.83% |
| Theft: Shoplifting | 3358 | 3417 | 1950 | -42.93% |
| Theft: Theft From Person | 395 | 381 | 103 | -72.97% |
| Vehicle Offences | 1831 | 1752 | 1195 | -31.79% |
| Violence Against The Person | 10793 | 12742 | 10609 | -16.74% |
| Grand Total | 33692 | 35608 | 27672 | -22.29% |

% Split of Crime Types



% split of all crimes by Command



CRIME FOCUS – Financial Year To Date

| HAM & RICH | 2020/2021 | % diff Same Period '19 |
|--------------------|-----------|---------------------------|
| CRIME | 4124 | -15.14% |
| Burglary | 231 | -32.65% |
| Theft: Other | 332 | -30.08% |
| Theft: Shoplifting | 236 | -28.48% |
| Criminal Damage | 546 | -7.61% |
| Drug Offences | 132 | -3.65% |
| Violence Offences | 1369 | -16.58% |

| SCAR & RYE | 2020/2021 | % diff Same Period '19 |
|--------------------|-----------|---------------------------|
| CRIME | 7933 | -17.75% |
| Burglary | 341 | -34.92% |
| Theft: Other | 574 | -25.36% |
| Theft: Shoplifting | 359 | -52.26% |
| Criminal Damage | 1031 | -11.58% |
| Drug Offences | 387 | 17.99% |
| Violence Offences | 2954 | -18.89% |
| | | |

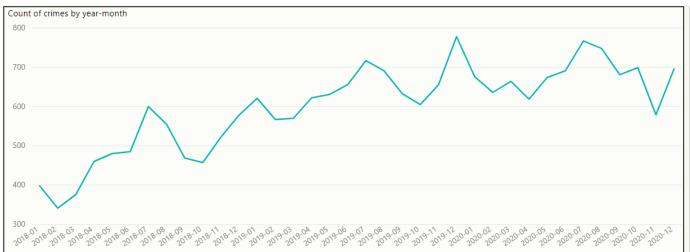
| CRAVEN | 2020/2021 | % diff Same Period '19 |
|--------------------|-----------|---------------------------|
| CRIME | 1597 | -17.55% |
| Burglary | 182 | -27.78% |
| Theft: Other | 126 | -29.61% |
| Theft: Shoplifting | 55 | -63.09% |
| Criminal Damage | 166 | -12.17% |
| Drug Offences | 86 | 45.76% |
| Violence Offences | 473 | -16.28% |
| | | |

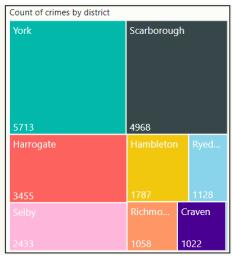
| 7% | | |
|--------------------|-----------|---------------------------|
| HARROGATE | 2020/2021 | % diff Same Period '19 |
| CRIME | 5734 | -19.87% |
| Burglary | 405 | -38.54% |
| Theft: Other | 403 | -40.74% |
| Theft: Shoplifting | 377 | -37.17% |
| Criminal Damage | 728 | -16.99% |
| Drug Offences | 242 | 1.63% |
| Violence Offences | 1805 | -15.73% |

| | YORK | 2020/20 | % diff Same Period ' |
|---|--------------------|---------|----------------------------|
| | CRIME | 8552 | -22.66% |
| ĺ | Burglary | 384 | -42.17% |
| | Theft: Other | 543 | -43.79% |
| | Theft: Shoplifting | 761 | -43.38% |
| | Criminal Damage | 953 | -13.76% |
| | Drug Offences | 341 | -11.20% |
| | Violence Offences | 2851 | -17.60% |
| | | | |

| SELBY | 2020/2021 | % diff Same Period '19 |
|--------------------|-----------|---------------------------|
| CRIME | 3229 | -13.43% |
| Burglary | 216 | -48.69% |
| Theft: Other | 197 | -33.22% |
| Theft: Shoplifting | 162 | -31.36% |
| Criminal Damage | 375 | -5.06% |
| Drug Offences | 142 | 23.48% |
| Violence Offences | 1152 | -8.93% |

CRIME FOCUS – Domestic Abuse (Last 3 years)





- There has been a year on year increase in the volume of Domestic Abuse related recorded crimes since 2016/17. There was a 21.03% increase in the volume of Domestic Abuse recorded crimes between 2018/19 and 2019/20, from 6,351 to 8,043.
- Cases spike at weekends and in the summer months. The majority of reports consist of violence, either with or without injury. Increases are being seen across most age groups but most noticeably in the 16-18 range and also child on parent offending. The changes to the definition and scope of domestic abuse have in part contributed to the increase. For example, the reduction of the lower age limit from 18 to 16, and the introduction of offences of controlling or coercive behaviour have affected recording levels.
- Domestic abuse related stalking and harassment is also prevalent with continued frequent contact by telephone or online continuing the controlling elements of the former relationship after it has ended. Increases are also being noted in the reporting of non-recent offending in a domestic setting but this remains less than 10%. There is no longer a time limit on abuse evidence, which previously stood at five years. Additionally, the range of documents accepted as evidence of abuse has been widened to include statements from domestic violence support organisations and housing support officers. It has been noted that investigations are tending to deal with multiple crime reports as non-recent crimes are increasingly reported as part of current investigations.

ANTI SOCIAL BEHAVIOUR, PUBLIC SAFETY & WELFARE AND CASUALTIES FROM ROAD TRAFFIC COLLISIONS THAT ARE KILLED & SERIOUSLY INJURED

| | HAM & RICH | 2020-202 | % diff Same Period '19/20 |
|------|--------------------|----------|---------------------------|
| | ASB | 3353 | 79.30% |
| eth. | Cov-19 Related Tag | 3128 | |
| | PSW | 9250 | -3.75% |
| | Missing Person | 181 | -16.20% |
| | Concern Safety | 1911 | -4.31% |
| | Domestic Inc | 529 | -3.99% |
| | KSI | 372 | -23.77% |
| | | | |

| | 1 | | |
|---|--------------------|-----------|------------------------------------|
| | YORK | 2020-2021 | % diff Same Period '19/20 |
| | ASB | 7187 | 43.63% |
| | Cov-19 Related Tag | 6524 | |
| | PSW | 14827 | -15.34% |
| | Missing Person | 449 | -9.29% |
| | Concern Safety | 3468 | -13.52% |
| | Domestic Inc | 1062 | 8.37% |
| ı | KSI | 468 | -31.98% |

| SCAR & RYE | 2020-202 | % diff Same Period |
|--------------------|----------|--------------------------|
| ASB | 6792 | 50.63% |
| Cov-19 Related Tag | 6399 | |
| PSW | 14357 | -7.90% |
| Missing Person | 379 | -35.87% |
| Concern Safety | 3534 | -8.06% |
| Domestic Inc | 1121 | 9.37% |
| KSI | 474 | -7.06% |
| | | 7 |

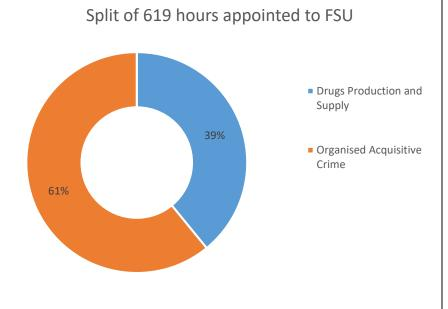
| SELBY | 2020-2021 | % diff Same Period |
|--------------------|-----------|--------------------------|
| ASB | 2572 | 60.55% |
| Cov-19 Related Tag | 2446 | |
| PSW | 5806 | -6.70% |
| Missing Person | 106 | -32.05% |
| Concern Safety | 1235 | -8.45% |
| Domestic Inc | 468 | -3.31% |
| KSI | 245 | 1.24% |

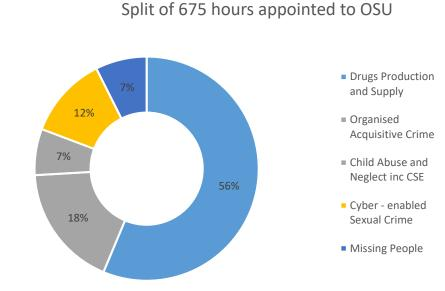
| CRAVEN | 2020-202 | % diff Same Period '19/20 |
|--------------------|----------|------------------------------------|
| ASB | 1493 | 126.90% |
| Cov-19 Related Tag | 1432 | |
| PSW | 4010 | 17.05% |
| Missing Person | 45 | -40.79% |
| Concern Safety | 752 | -4.33% |
| Domestic Inc | 145 | -3.33% |
| KSI | 172 | -11.79% |
| | | |

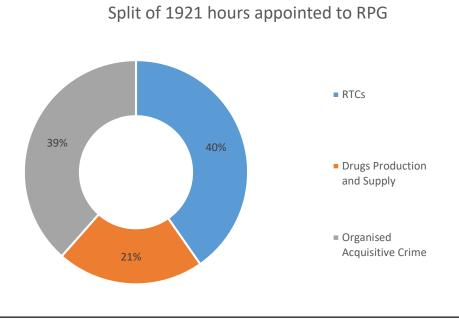
| The state of the s | | |
|--|-----------|------------------------------------|
| HARROGATE | 2020-2021 | % diff Same Period '19/20 |
| ASB | 4016 | 29.01% |
| Cov-19 Related Tag | 3818 | |
| PSW | 11500 | -4.95% |
| Missing Person | 283 | -32.30% |
| Concern Safety | 2223 | -14.43% |
| Domestic Inc | 656 | 1.23% |
| KSI | 424 | -22.49% |
| | | |

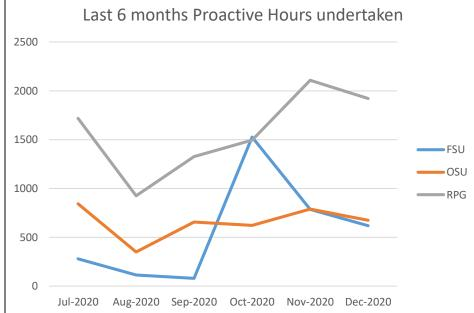
- ➤ ASB incidents have seen a significant increase in all areas. Cov19 related Incidents have all been recorded as ASB which may explain the increase.
- > PSW type incidents have significantly decreased across all areas which may be attributed to the current pandemic.

Proactivity: How has proactive policing contributed to control strategies? (December 2020)









FSU = Firearms Support Unit OSU = Operational Support Unit RPG = Roads Policing Group

Rural Task Force

This report is made with the caveat that we have tried to maintain as normal a service as possible but like everyone in the country the Rural Taskforce and our partners have been affected to some degree by the Coronavirus restrictions.

Caring for the Vulnerable (Previously Reported)

We continue to offer mental health support and signpost the interventions available to those suffering with mental health issues in rural communities.

Rural Vulnerability Forum being developed to address concerns about various aspects of vulnerability in the rural community, and how support can be given to rural victims who fall short of the threshold for support by Victim Support. There is due to be the roll out of a Pilot scheme in The Dales.

We are working through a series of mini masterclasses designed so the whole Proactive Policing department can help deliver the Domestic Abuse strand of the Control Strategy.

Property Marking events are regularly held to provide reassurance and a deterrent against theft and we are purchasing another machine to increase capacity.

Ambitious Collaboration (Previously Reported)

We are currently in the planning phase for our regular activities in 2021 such as Operation Checkpoint.

We have developed a new problem solving plan for poaching, Operation Figaro, which is being rolled out involving community protection warnings and notices.

We have had a very successful Op Galaxy working cross-border with Humberside to target cross border criminality.

We have also been working successfully with West Yorkshire to arrest rural burglars and recover stolen vehicles in Ryedale and Craven.

Operation Eyeball in October has seen us work with the local council enforcement and the Environment Agency supporting the National Metal crime week of action.

Operation Seabird is a collaboration between us, Humberside police, RSPCA, RNLI and others highlighting the issues caused by leisure craft disturbing seabird colonies on the east coast and disturbing mammals such as whales, dolphins and seals.

The team continues to work with the RSPB, Natural England and the laboratories at FERA in York and SASA in Edinburgh investigating raptor persecution.

Reinforcing Local Policing (Previously Reported)

Identify and support local priorities including proactive patrol, in particular in response to recent issues of raptor persecution across the force and rural burglaries in the Hinderwell area near Whitby.

Op Existence investigation into livestock theft and subsequent sale, OCG management and working with partners such as NFU and Environmental Health to tackle OCG. Recent arrests have been made in regards to this group and extensive enquiries are ongoing, the principal offender is back in court in April.

Members of the team have been down into Humberside on several occasions recently, arresting suspects for a series of thefts from cars in rural locations.

There has been a successful bid to the Safer Streets Fund to obtain over £500,000 for burglary prevention work initially in the Whitley Ward which we have just expanded in to the Eggborough and Kellington areas.

Reinforcing Local Policing (New)

We are working with local teams in the Helmsley and Stokesley areas along with rural watches and Cleveland police to target cross-border rural crime.

Enhancing Customer Experience (Previously Reported)

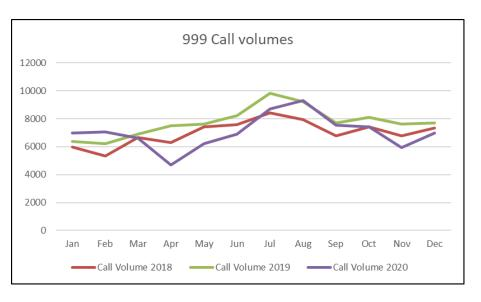
Mobile Rural Watches (MRW) are now established in all districts of North Yorkshire, their activity being collated under Op Harvester. WhatsApp is being used very successfully to support these groups and has been pioneering in both gathering intelligence and providing reassurance to communities, there are now 25 groups.

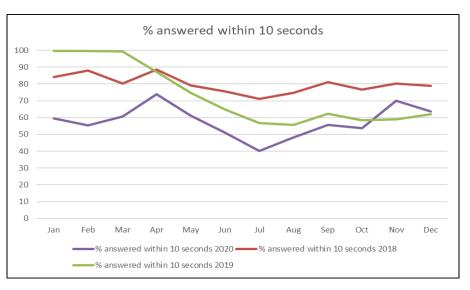
Recent successes when working with the MRW have included the discovery of a quad thief from Cleveland in the back of a van in Helmsley and the arrest of a gang of quad thieves from West Yorkshire in Wharfedale and the recovery of a quad bike in Ryedale. Internal SharePoint and Intranet sites are up and running to communicate the work of RTF to police colleagues.

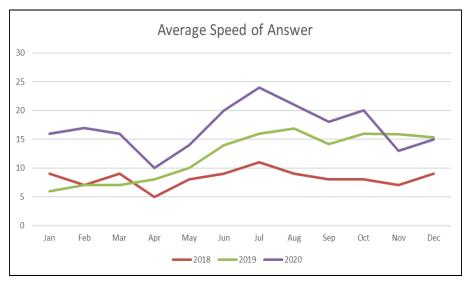
Enhancing Customer Experience (New)

We have been working with the control room to try to provide an appropriate response at the time an incident of rural crime is reported.

Initial Contact – 999

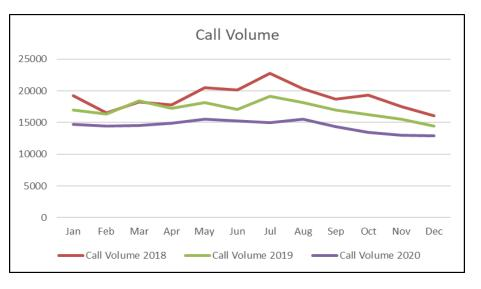


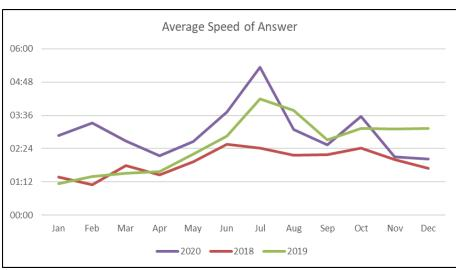


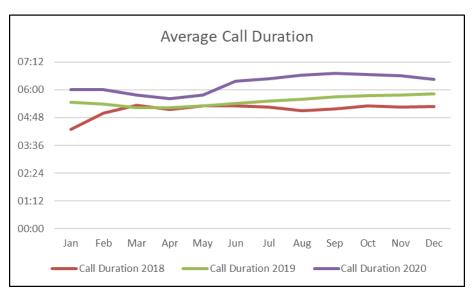


- 4.81% decrease in calls compared to December 2018
- 9.30% decrease in calls compared to December 2019

Initial Contact - 101







- 9.54% decrease in call volume compared to December 2018
- 10.64% decrease in call volume compared to December 2019

Local Policing – Police and Crime Plan 2017-2021

| Hambleton | 2019/2020 | 2020/2021 | Diff |
|---------------|-----------|-----------|---------|
| Burglary | 221 | 165 | -25.34% |
| Road | 3780 | 3000 | -20.63% |
| Mental Health | 1585 | 2200 | 38.80% |

| Richmondshire | 2019/2020 | 2020/2021 | Diff |
|---------------|-----------|-----------|---------|
| Drug Offences | 44 | 37 | -15.91% |
| Burglary | 122 | 66 | -45.90% |
| ASB | 608 | 1186 | 95.07% |

| | | | | | 7. | |
|---------------------------------------|-----------|---------|---------------|-----------|-----------|---------|
| · · · · · · · · · · · · · · · · · · · | | | Ryedale | 2019/2020 | 2020/2021 | Diff |
| A-A | | 1 | Burglary | 104 | 69 | -33.65% |
| 1 | | Shering | Drug Offences | 31 | 54 | 74.19% |
| 20/2021 | 2021 Diff | | ASB | 697 | 1218 | 74.75% |
| .0/2021 DIII | | | Road | 2493 | 1902 | -23 71% |

Scarborough

Burglary

Drug Offences

ASB

2019/2020

420

297

3812

2020/2021

272

333

5574

Diff

-35.24%

12.12%

46.22%

| Harrogate | 2019/2020 | 2020/2021 | Diff |
|-----------|-----------|-----------|---------|
| Burglary | 659 | 405 | -38.54% |
| ASB | 3113 | 4016 | 29.01% |
| Road | 5928 | 4718 | -20.41% |
| Cvber | 384 | 757 | 102.15% |

| Craven | 2019/2020 | 2020/2021 | Diff |
|----------|-----------|-----------|---------|
| Burglary | 252 | 182 | -27.78% |
| Road | 1961 | 1931 | -1.53% |
| Crime | 2481 | 2335 | -5.88% |

| York | 2019/2020 | 2020/2021 | Diff |
|----------|-----------|-----------|---------|
| Violence | 3460 | 2851 | -17.60% |
| Burglary | 664 | 384 | -42.17% |
| ASB | 5004 | 7187 | 43.63% |
| Cyber | 557 | 961 | 72.53% |

| > A | SB incidents have seen a significant increase in |
|-----|--|
| al | ll areas. Please see Slide 12 for this |
| bı | reakdown. |

| Selby | 2019/2020 | 2020/2021 | Diff |
|---------------|-----------|-----------|---------|
| Drug Offences | 115 | 142 | 23.48% |
| Burglary | 421 | 216 | -48.69% |
| ASB | 1602 | 2575 | 60.55% |
| Cyber | 206 | 428 | 107.77% |

GLOSSARY

Glossary

- ASB = <u>Anti-Social Behaviour</u>
- CMS = Community Messaging System
- Concern Safety = Concern for Safety includes all occurrences where there is a concern for an individuals safety or welfare
- Fraud Offences = These are not included in the crime statistics as they are not reported by forces to the Home Office. Instead these crimes are passed to Action Fraud and statistics are collated by that agency
- FSU = Firearms Support Unit
- I Grade = priority assigned by control room for an incident requiring Immediate police response
- KSI = A casualty Killed or Seriously Injured as a result of a Road Traffic Collision on a public road
- MCU = Major Crime Unit
- MHA = Mental Health Act
- Miss Pers = Missing Person
- MO = Modus Operandi
- NPS = New Psychoactive Substances is the official term for Legal Highs
- NTE = Night Time Economy
- OCG = Organised Crime Group
- OSU = Operational Support Unit a specialist unit which is deployed around the force through tactical bidding process
- OPL = Over Prescribed Limit typically the term used to describe failing a breath test
- PCSO = Police Community Support Officer
- PSW = Personal Safety and Welfare
- Resolved Outcome = A crime where an offender has been dealt with through sanction or restorative justice.
- RPG = Roads Policing Team
- RTF = Rural Task Force
- Sus Circs = Suspicious Circumstances includes Insecure premises and Vehicles
- TIC = <u>Taken Into Consideration</u> is typically where an offender admits to further offences to avoid potentially being pursued for these at a later date.

Public Accountability Board

Part b) People

Reporting Period: As at end of December 2020

NB: Statistics remain provisional and subject to change





Police Officers

| Police Officer | | | | | | | | | | | | | |
|---|---------|---------|---------|---------|---------|---------|---------|---------|---------|---------|---------|---------|------------------|
| | Apr-20 | May-20 | Jun-20 | Jul-20 | Aug-20 | Sep-20 | Oct-20 | Nov-20 | Dec-20 | Jan-21 | Feb-21 | Mar-21 | 20-21 Average |
| Officer Long-term FTE Target | 1508 | 1508 | 1508 | 1508 | 1508 | 1508 | 1508 | 1508 | 1508 | 1508 | 1508 | 1508 | 1508 |
| | | | | | | | | | | | | | |
| Actual/ Projected Officer Numbers (includes recruitment) | 1493.73 | 1491.25 | 1482.55 | 1505.96 | 1514.55 | 1515.43 | 1517.70 | 1504.92 | 1505.34 | 1498.74 | 1492.35 | 1509.35 | 1502.55 |

The Officer Long-term FTE Target of 1508 is the target for March 2021; therefore, work will continue to reach the target by March 2021. *The officer FTE budget was built using the 1451 baseline for 19-20 and adding in the phased recruitment of 58 officers for Phase 1 of Op Uplift. Due to the planned intake dates for 20-21 linked to Uplift this equated to an additional average FTE of 54.34.

The actual number of Officers has decreased by 6.60 FTE from the previous month. The number of leavers was less than projected; there were less retirees and less resignations than projected.

The next intake of Student Officers is planned for February 2021; again students will take part in the Police Constable Degree Apprenticeship (PCDA). Student Officer intakes have been amended as part of Operation Uplift. There are further officer intakes via our other routes (transferees, rejoiners and potentially officer retired/retiring returners) planned throughout the year. Whilst these are the recruitment plans, it is acknowledged that they exceed the budget. The first review has taken place, amending intakes throughout the financial year. Regular reviews will continue to take place throughout the year with affordability being one of the factors for consideration. The figures are currently 6.60 FTE below the FTE Budget.

PCSO

| PCSO | | | | | | | | | | | | | |
|--|--------|--------|--------|--------|--------|--------|--------|--------|--------|--------|--------|--------|------------------|
| | Apr-20 | May-20 | Jun-20 | Jul-20 | Aug-20 | Sep-20 | Oct-20 | Nov-20 | Dec-20 | Jan-21 | Feb-21 | Mar-21 | 20-21 Average |
| PCSO Long-term FTE Target | 223.5 | 223.5 | 223.5 | 223.5 | 223.5 | 223.5 | 223.5 | 223.5 | 223.5 | 223.5 | 223.5 | 223.5 | 223.5 |
| | | | | | | | | | | | | | |
| Actual/Projected PCSO Numbers (includes recruitment) | 228.52 | 227.49 | 227.75 | 238.56 | 236.70 | 237.72 | 233.40 | 233.25 | 230.69 | 229.81 | 240.82 | 237.82 | 233.26 |

^{*}The PCSO Long term Target & budget includes the FTE for a pilot with NYFRS for two Public Safety Officers in this financial year. The budget is yet to be amended to reflect this but will likely equate to a reduction in PCSO FTE of 3.5 (Salaries & associated delivery costs).

The actual number of PCSOs has decreased by 0.88 FTE. There was 1 leaver this month, the same as projected.

The next intake of PCSOs is scheduled for January 2021. As with Police Officer recruitment it is acknowledged that the PCSO projections exceed the budget. The first review of recruitment plans has taken place, amending intakes throughout the financial year. Reviews will continue to take place throughout the year with affordability being one of the factors for consideration. For example the intake number for January 2021 has the potential to be amended. The number of PCSOs looking to become student officers is another factor. This will continue to be reviewed and acted upon as the number of PCSO becoming Police Officers has increased markedly over the last 3 years. The figures are currently 6.31 FTE over the FTE budget.

<u>Staff</u>

| BUDGET: | Apr-20 | May-20 | Jun-20 | Jul-20 | Aug-20 | Sep-20 | Oct-20 | Nov-20 | Dec-20 | Jan-21 | Feb-21 | Mar-21 |
|---|---------|-------------|---------|---------|-------------|-------------|-------------|---------|-------------|---------|--------|--------|
| OPFCC | | | | | | | | | | | | |
| Project Staff (incl Agency) | | | | | | | | | | | | |
| Commissioned Services | | | | | | | | | | | | |
| Corporate Services | | | | | | | | | | | | |
| Chief Constable | | | | | | | | | | | | |
| Total Staff FTE Budget for the month (after vacancy factor) | | | | | | | | | | | | |
| ACTUAL: | | | | | | | | | | | | |
| OPFCC | 15.61 | 15.61 | 17.60 | 16.61 | 16.61 | 15.61 | 16.61 | 17.61 | 18.61 | 17.61 | | |
| Project Staff (incl Agency) | 5.00 | 3.00 | 3.00 | 3.00 | 2.00 | 1.00 | 1.41 | 1.41 | 1.00 | 1.00 | | |
| Commissioned Services | 12.55 | 11.74 | 13.24 | 13.24 | 13.24 | 13.24 | 13.24 | 13.24 | 12.97 | 13.05 | | |
| Chief Constable | 992.27 | 1009.97 | 1014.90 | 1016.77 | 1033.17 | 1038.83 | 1038.14 | 1049.62 | 1061.78 | 1060.87 | | |
| Total Staff against budget FTE | 1025.43 | 1040.3 2 | 1048.74 | 1049.62 | 1065.0 2 | 1068.6 8 | 1069.4 0 | 1081.88 | 1094.3 6 | 1092.53 | | |
| | | | | | | | | | | | | |
| Permanent Staff FTE | 973.50 | 986.20 | 995.62 | 991.78 | 1004.18 | 1008.84 | 1014.03 | 1033.03 | 1037.66 | 1034.83 | | |
| Temporary Staff FTE (not including agency) | 37.40 | 37.59 | 36.59 | 42.31 | 43.31 | 42.31 | 39.84 | 38.84 | 48.24 | 46.24 | | |
| Agency Staff FTE | 14.53 | 16.53 | 16.53 | 15.53 | 17.53 | 17.53 | 15.53 | 10.00 | 8.46 | 11.46 | | |
| Total Staff FTE | 1025.43 | 1040.3 2 | 1048.74 | 1049.62 | 1065.0 2 | 1068.6 8 | 1069.4 0 | 1081.88 | 1094.3 6 | 1092.53 | | |

Corporate Services has now been added into Chief Constable. All rows include Agency Staff unless stated.

OPFCC figures do not include the PCC/DPCC. The total number of actual Staff has increased by 1.83 FTE from the previous month.

Two agency staff is on a supernumerary post. 9 x agency staff are backfill or interim postings against established posts (includes part time agency staff).

Citizens in Policing

| Citizens in Policing | | | | | | | | | | | | |
|---|--------|--------|--------|--------|--------|--------|--------|--------|--------|--------|--------|--------|
| | Apr-20 | May-20 | Jun-20 | Jul-20 | Aug-20 | Sep-20 | Oct-20 | Nov-20 | Dec-20 | Jan-21 | Feb-21 | Mar-21 |
| Specials long-term FTE Target | | | | | | | | | | | | |
| Actual Specials FTE | 99.00 | 99.00 | 113.00 | 99.00 | 98.00 | 111.00 | 110.00 | 108.00 | 102.00 | 101.00 | | |
| | | | | | | | | | | | | |
| | | | | | | | | | | | | |
| | | | | | | | | | | | | |
| Actual Volunteers (including Police Cadets) | 300.00 | 300.00 | 301.00 | 301.00 | 301.00 | 299.00 | 277.00 | 271.00 | 274.00 | 268.00 | | |
| | | | | | | | | | | | | |

The actual number of Special Constables has decreased by 1 from last month, an intake took place in August

We currently have 268 volunteers in the following roles;

Volunteer Advisors

Front Counter Support

Safer Neighbourhood Support

Rural Watch Patrol

Tape and information Facilitator

Police Cadets

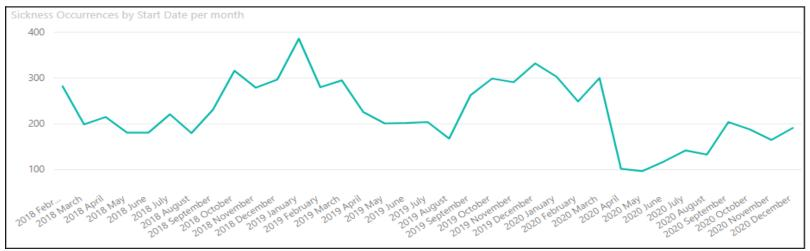
Police Cadet Leaders

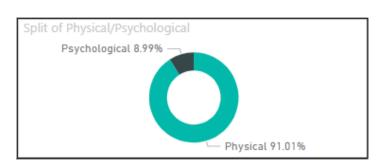
PSV Driver

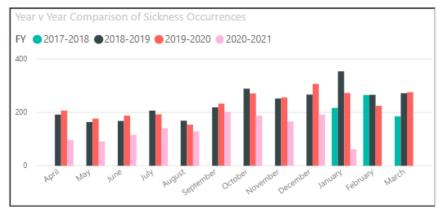
Neighbourhood Support Volunteer

Vehicle Checker

Sickness Data







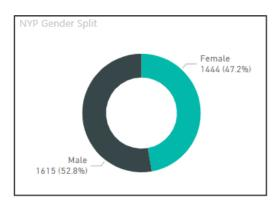
Current initiatives

- Launch of e series platforms and on line toolkits to support 24/7 access and enhanced self-service options for individuals, managers and leaders.
- Enhancements to policies, procedures and guidance to reduce bureaucracy and ensure they are efficient and effective as possible.
- Targeted action and review of our long term sickness cases.
- Continued support and delivery of our Well-being approach and Well-being passports

WORKFORCE DIVERSITY DATA

Data in the graphs below refer to all Police Officers, Specials, PCSO & Police Staff.

Gender Data



| Rank | Male | Female |
|-----------------|--------|--------|
| Constable | 61.59% | 38.41% |
| Sergeant | 72.46% | 27.54% |
| Inspector | 74.71% | 25.29% |
| Chief Inspector | 55.00% | 45.00% |
| Superintendent | 56.25% | 43.75% |
| Specials | 68.32% | 31.68% |
| PCSO | 48.40% | 51.60% |
| Police Staff | 39.41% | 60.59% |

Self-Defined Ethnicity (SDE) Data

| SDE | % of Total |
|------------|------------|
| White | 95.74% |
| BAME | 3.54% |
| Not Stated | 0.72% |
| Total | 100.00% |

| Rank | White | BAME | Not Stated |
|-----------------|---------|-------|------------|
| Constable | 95.38% | 3.80% | 0.82% |
| Sergeant | 96.19% | 3.39% | 0.42% |
| Inspector | 96.55% | 3.45% | 0.00% |
| Chief Inspector | 100.00% | 0.00% | 0.00% |
| Superintendent | 93.75% | 6.25% | 0.00% |
| Specials | 90.10% | 6.93% | 2.97% |
| PCSO | 97.20% | 2.80% | 0.00% |
| Police Staff | 96.29% | 3.04% | 0.68% |

Data below provides a breakdown on Police Officer SDE (Constable – Superintendent)

| SDE | % of Total |
|------------|------------|
| White | 95.46% |
| BAME | 3.82% |
| Not Stated | 0.72% |
| Total | 100.00% |

Table below shows the North Yorkshire 2011 Census Population Data

