

Public Accountability Meeting

July 2021

Reporting (April – June 2021)

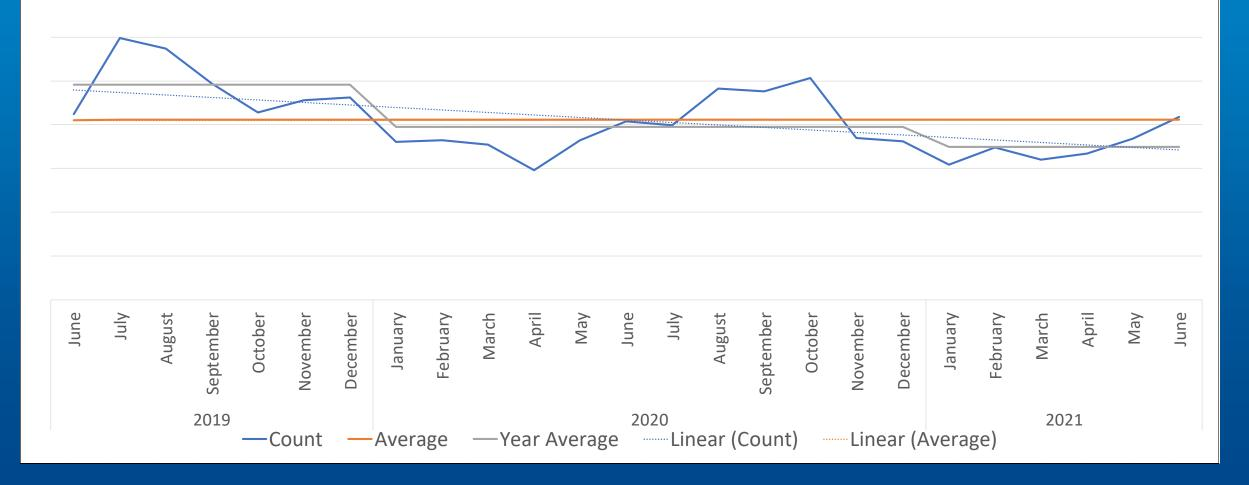


Incidents Overview							
	Type Of Incident		Rank	Top 10 Incidents	June	Qtr 2021: April- June	Qtr 2020: April- June
2020/2021			1	Misc - False Alarm From Automatic Fire Alarm	209	560	534
	June	280 119 175 574	2	Misc - False Alarm Good Intent	65	223	249
			3	Fire - In Open - Small	56	252	284
			4	Assist Ambulance - Gain Entry	21	43	25
			5	Rescue - Persons Trapped Non Emergency	18	54	37
	Мау		6	Road Traffic Collision Scene Safety	15	41	19
		242 128 169 <mark>539</mark>		Persons Locked Out/In	15	31	26
			7	Residential Fire	14	41	65
	April		8	Fire - Building Other	13	23	30
		259 233 147 639	9	Rescue - Lift	11	25	8
			10	Flooding - Inside Premises	10	28	19
				Overall	447	1321	1296
Qtr 2020 Qtr 2021	Qtr 2021: April - June	781	*Furthe	r information relating to False Alarms fr 480 491 1	om Automate 1752	ed Fire Alarms is include	d on the following slide
Qtr 20	Qtr 2020: April - June	780 False Alarm Fire	Spec	550 342 1672 cial Service	2		



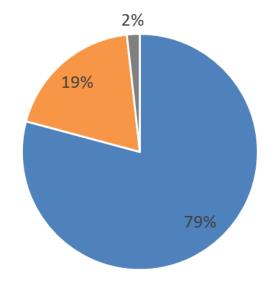
False Alarm Overview

Total False Alarms From False Alarm Apparatus (Auto Fire detection systems) 1 June 2019 - 30 June 2021



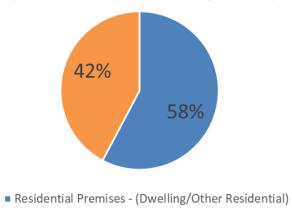


Breakdown of False Alarms (30 June 2020 - 30 June 2021)



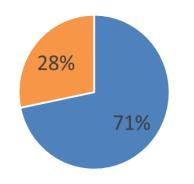
- FAAP -False Alarm Apparatus (Auto Fire Detection Systems)
- FAGI False Alarm Good Intent
- FAM False Alarm Malicious

FAAP - False Alarm Apparatus (Auto Fire Detection Systems)



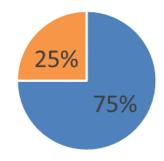
Non Residential Premises - (Non Residential)

FAGI - False Alarm Good Intent



- Residential Premises (Dwelling/Other Residential)
- Non Residential Premises (Non Residential)

FAM - False Alarm Malicious



Residential Premises - (Dwelling/Other Residential)

Non Residential Premises - (Non Residential)

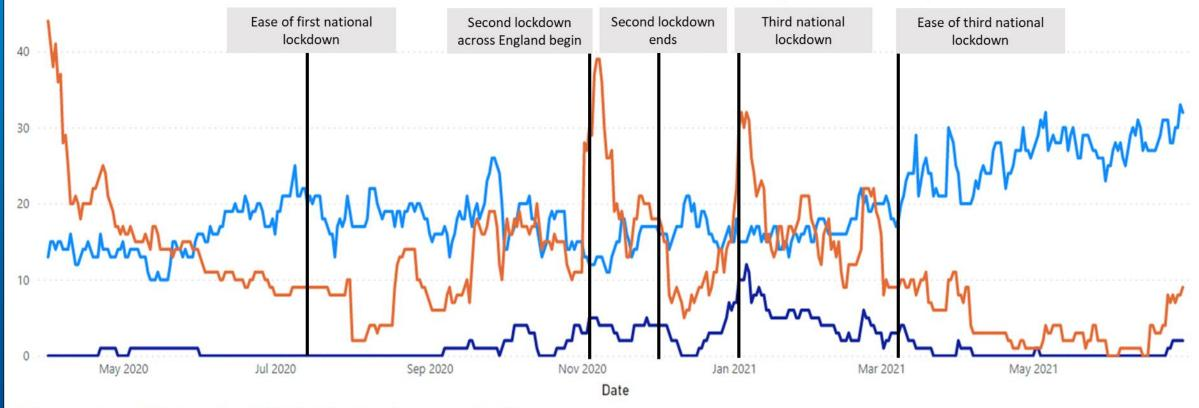




Absence Levels Overview

Data Range 1 April 2020 - 30 June 2021

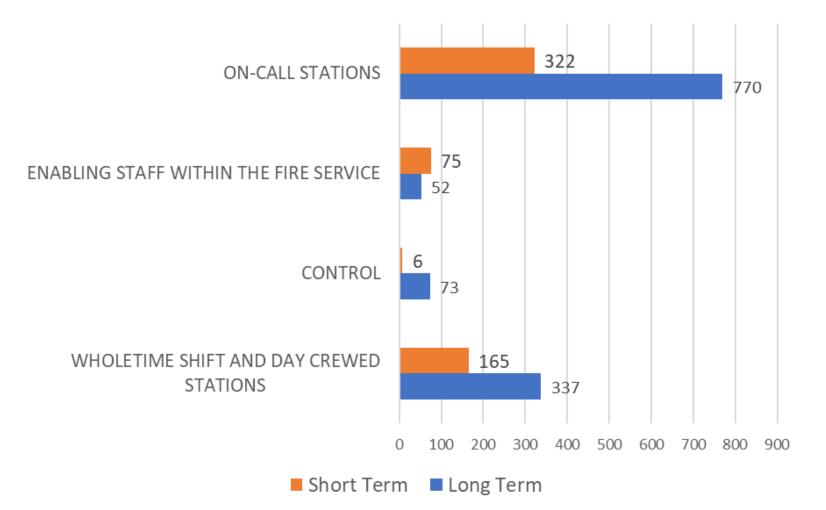
All sickness absence, Confirmed Cases and COVID - Self Isolation (Including Confirmed Cases) by Date



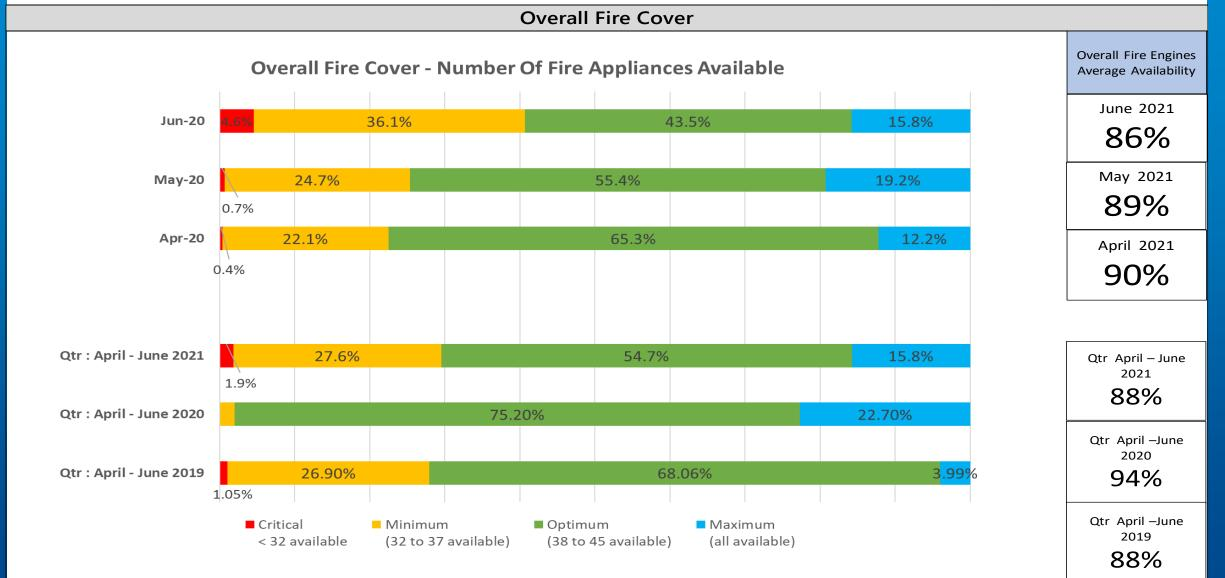
● All sickness absence ● Confirmed Cases ● COVID - Self Isolation (Including Confirmed Cases)



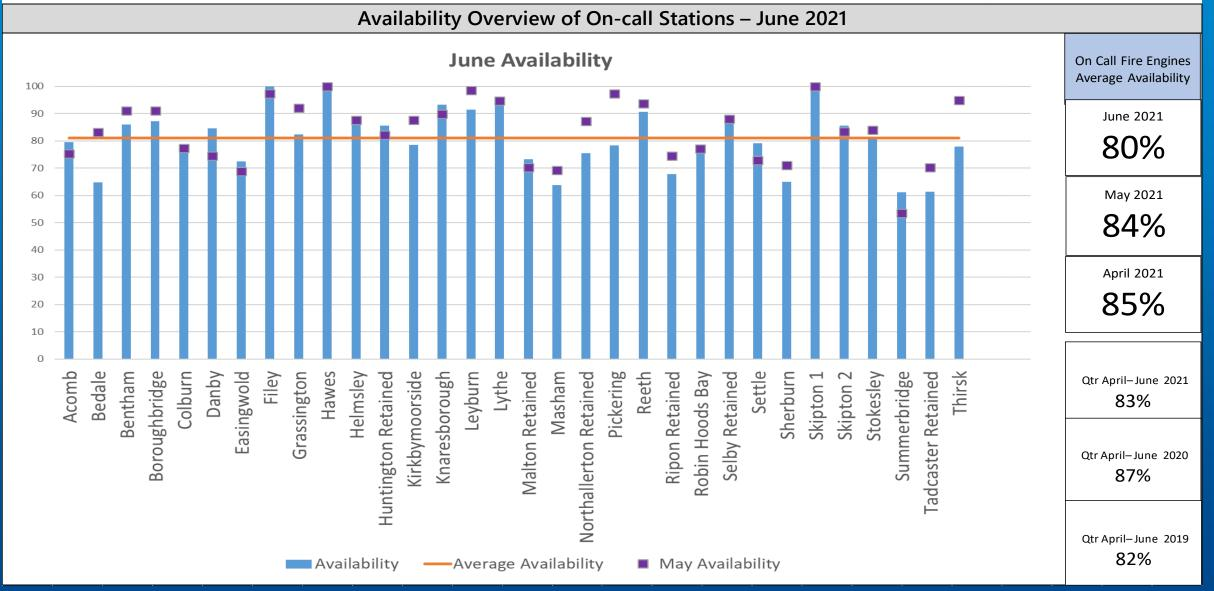
Absence 2021 - April - June





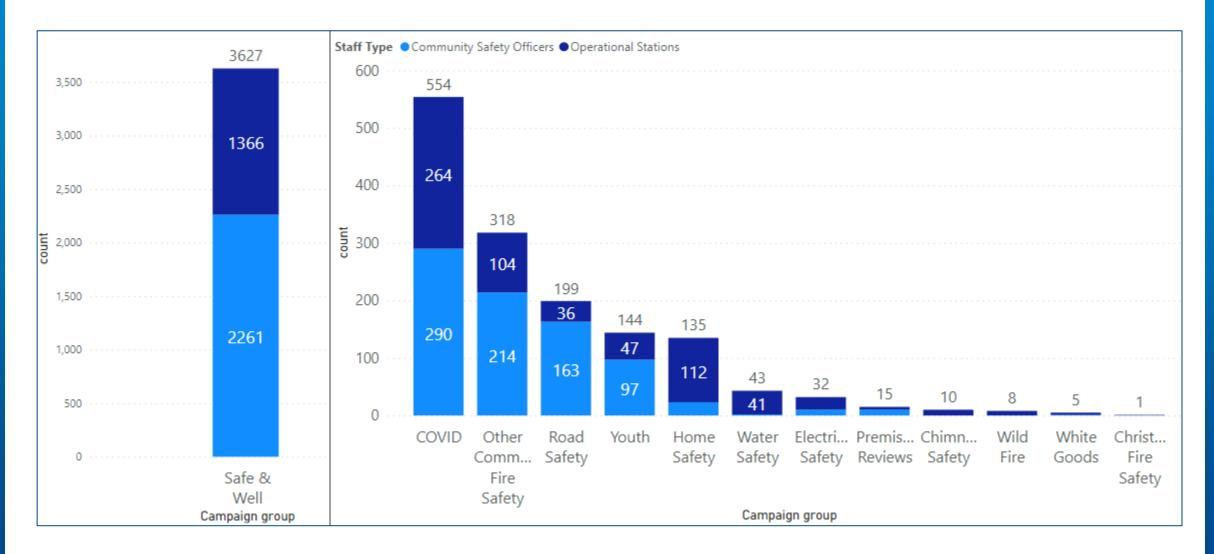






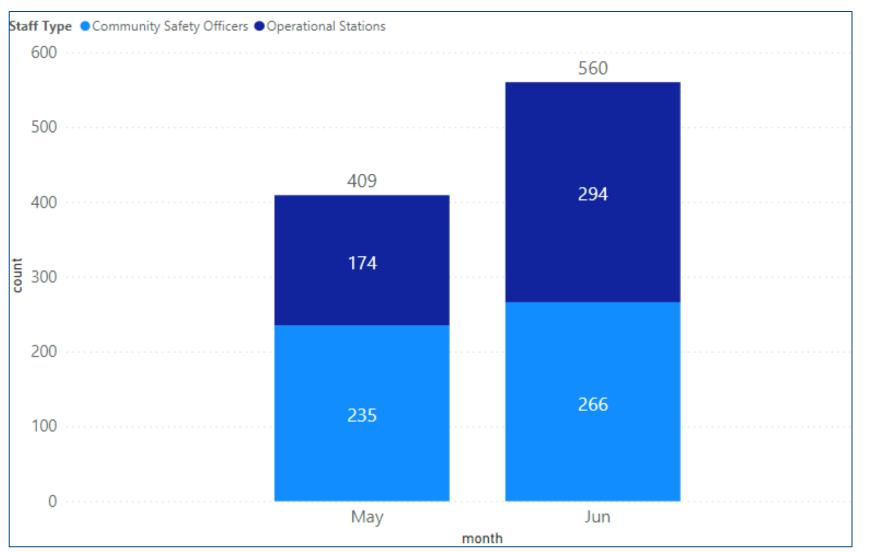
Prevention Activity 1 July 2020 – 30 June 2021

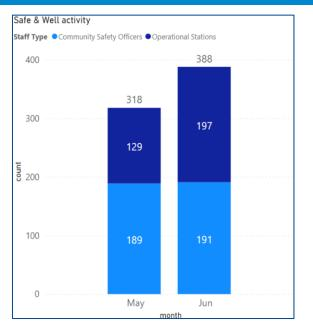


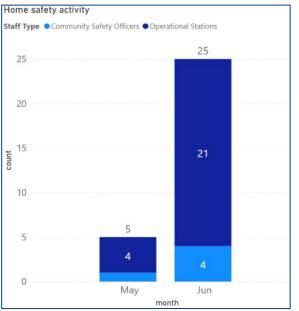


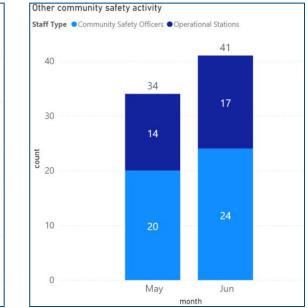
Prevention Activity May vs June



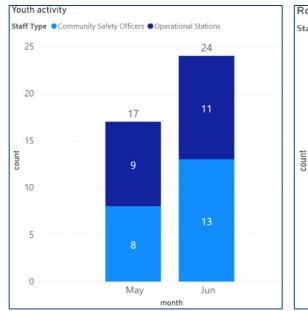


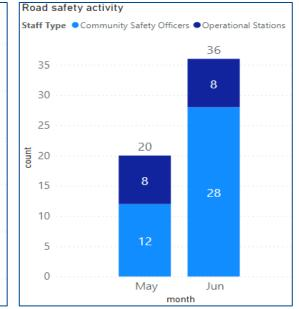


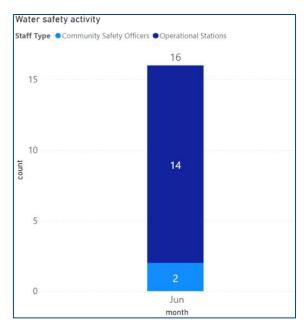






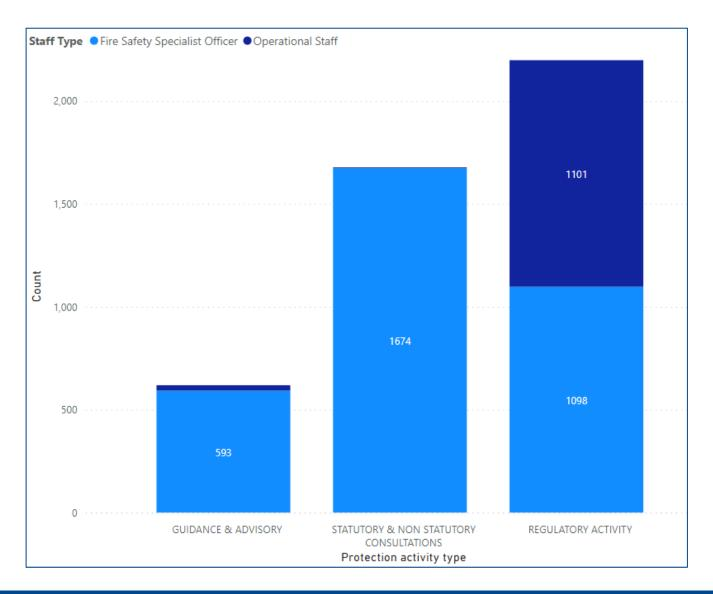






Protection Activity 1 July 2020 – 30 June 2021





Protection Activity May vs June



