

Public Accountability Meeting

April 2022

Reporting (January – March 2022)

Data refreshed: 21st April 2022





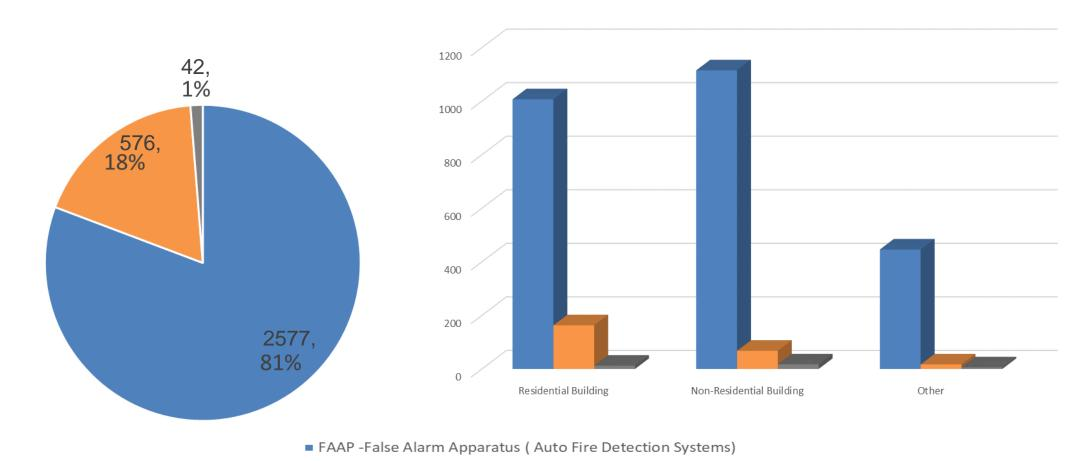
Data refreshed: 21st April 2022



Breakdown of False Alarms April 2021 – March 2022

■ FAGI - False Alarm Good Intent

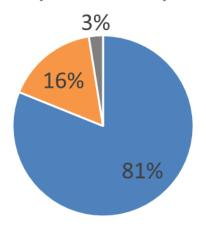
■ FAM - False Alarm Malicious



Data refreshed: 21st April 2022

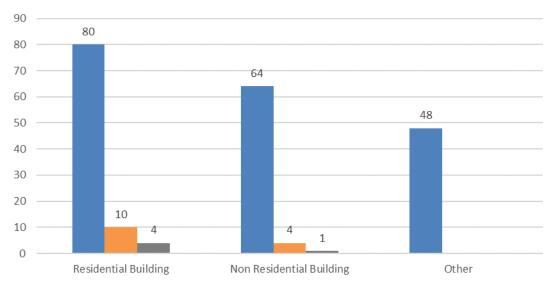


Breakdown of False Alarms (March 2022)



- FAAP -False Alarm Apparatus (Auto Fire Detection Systems)
- FAGI False Alarm Good Intent
- FAM False Alarm Malicious

March 2022

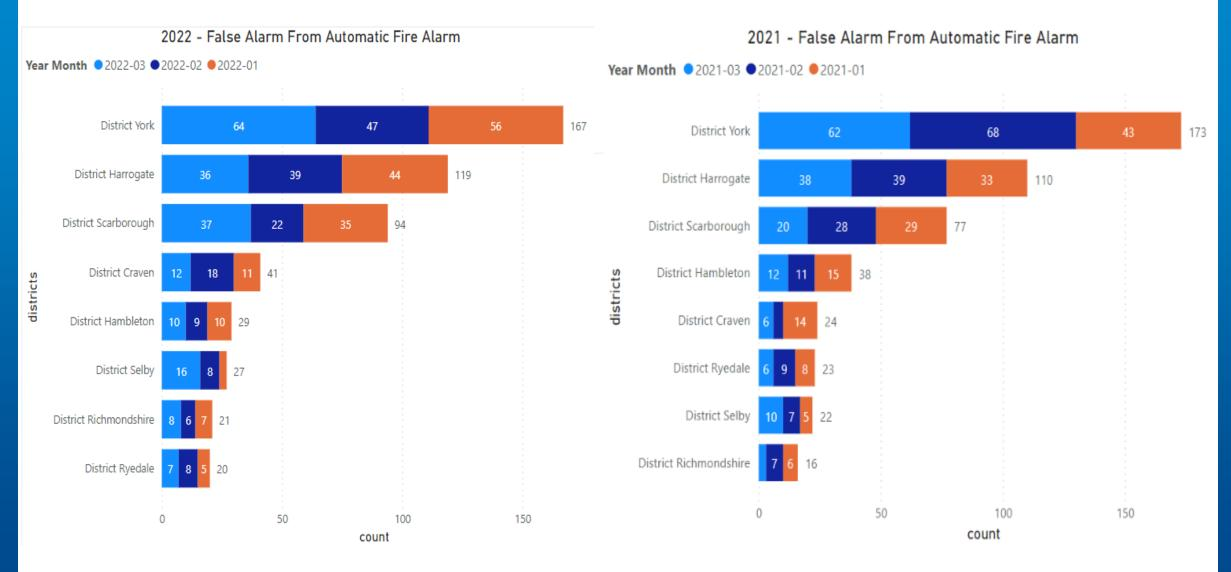


■ FAAP: False Alarm Apparatus (Fire Detection ■ FAGI: False Alarm Good Intent

■ FAM: False Alarm Malicious

Data refreshed: 21st April 2022



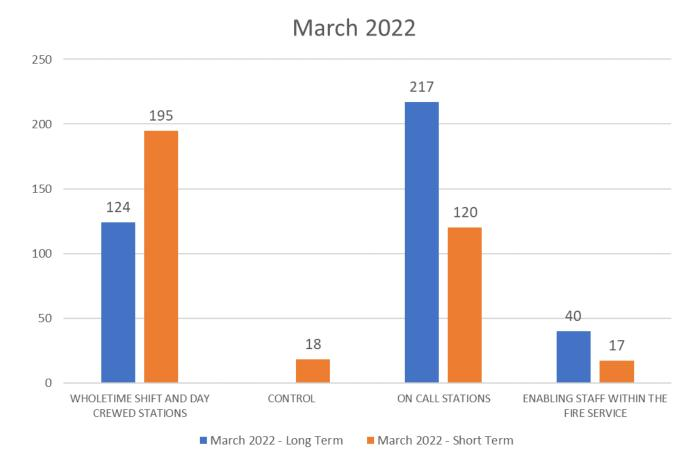


Data source: Sickness statistics spreadsheet

Data refreshed: 08th April 2022



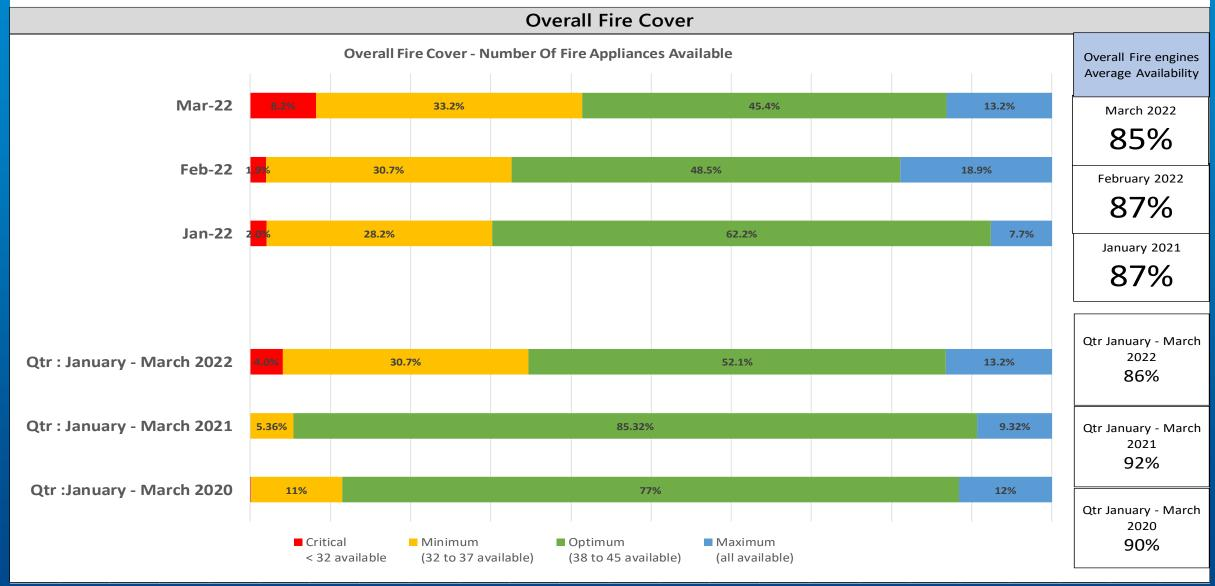




Data source: Availability Data Spreadsheet

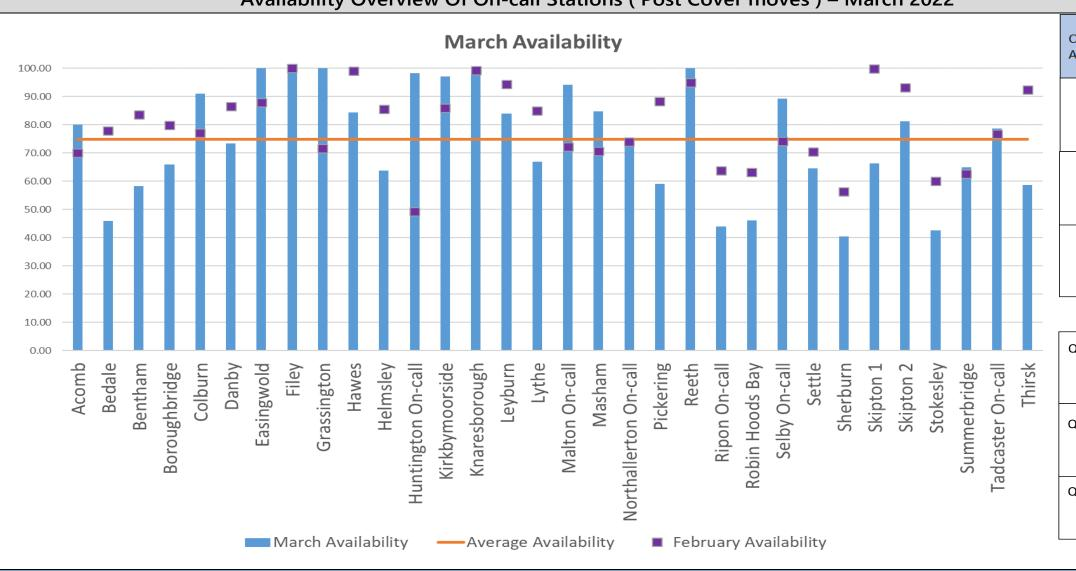
Data refreshed 4th April 2022







Availability Overview Of On-call Stations (Post Cover moves) – March 2022



On Call Fire Engines Average Availability

March 2022

75%

February 2022

80%

January 2022

82%

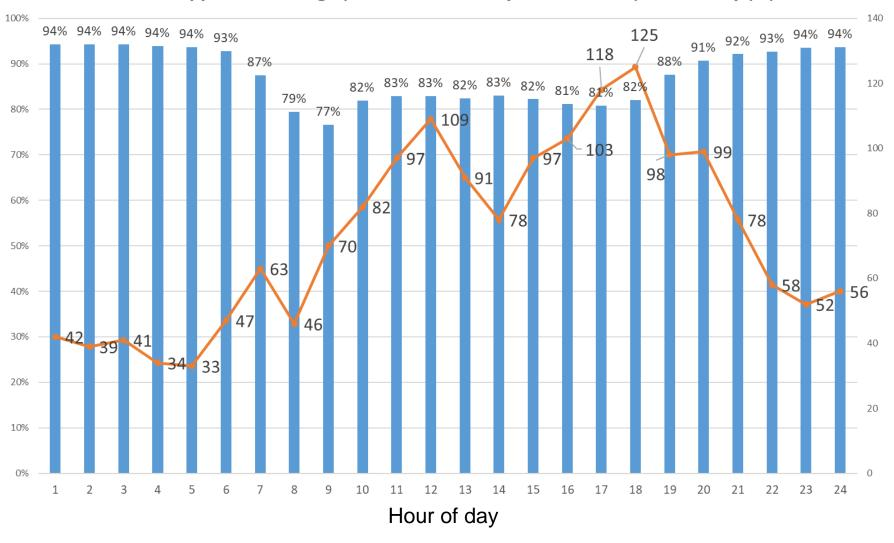
Qtr January - March 2022 79%

Qtr January - March 2021 89%

Qtr January - March 2020 87%



On-call appliance average (3 months - January - March 2022) Availability (%)



*Count of incidents (IRS)

Data source: CFRMIS

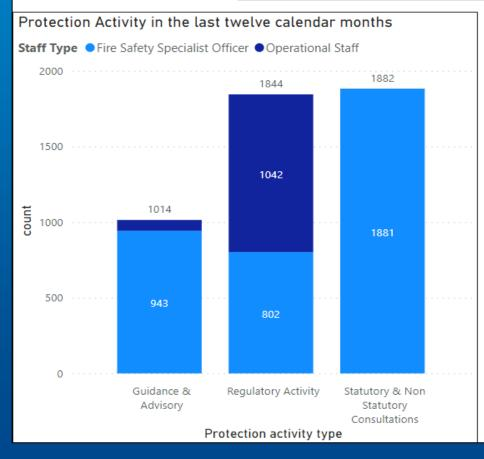
(Community Fire Risk Management Information System) database

Data refreshed: 21st April 2022

Protection Activity Completed Jobs



Regulatory Activity twelve calend	lar months				
ProtectionGroup	Craven and Harrogate	Hambleton and Richmondshire	Scarborough and Ryedale	York and Selby	Total ▼
Statutory & Non Statutory Consultations	643	121	665	453	1882
Regulatory Activity	399	216	555	674	1844
Guidance & Advisory	505	161	223	125	1014
Total	1547	498	1443	1252	4740











Data source: CFRMIS

(Community Fire Risk Management Information System) database

Data refreshed: 21st April 2022

Prevention Activity Completed Jobs



Prevention Activity in the last twelve months									
Campaign group	Craven and Harrogate	Hambleton and Richmondshire	Scarborough and Ryedale	York and Selby	Total ▼				
Safe & Well	1202	824	1399	973	4398				
Home Safety	118	110	240	134	602				
Road Safety	203	70	195	69	537				
Youth	71	110	80	93	354				
Water Safety	47	41	40	129	257				
Electrical Safety	5	4	2	2	13				
Total	1646	1159	1956	1400	6161				

