

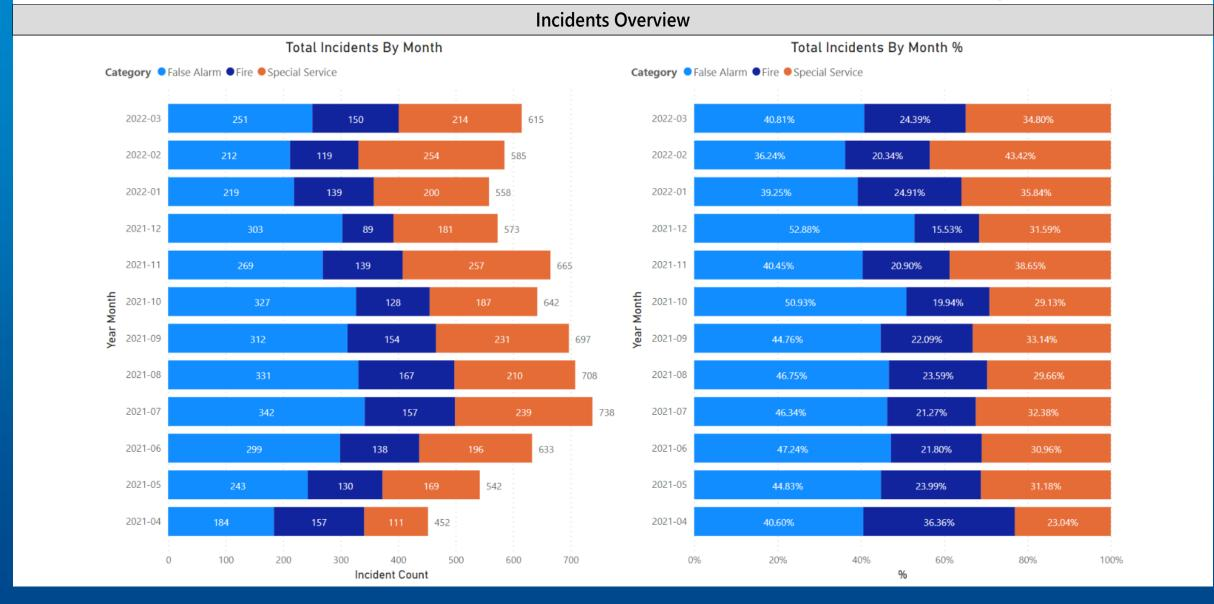
Public Accountability Meeting

May 2022

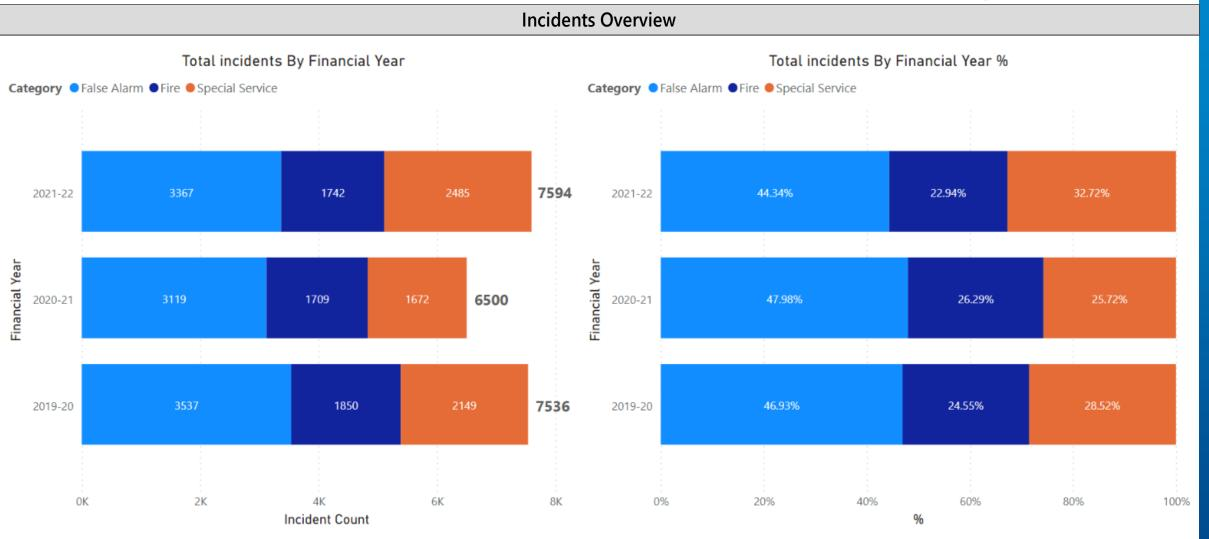
Reporting (Financial Years)

- 2021 2022
- 2020 2021
- 2019 2020









- **FAAP**: False Alarm Apparatus (Fire Detection)
- FAGI: False Alarm Good Intent
- FAM: False Alarm Malicious
- SS: Special Service
- **OTB:** Over The Border

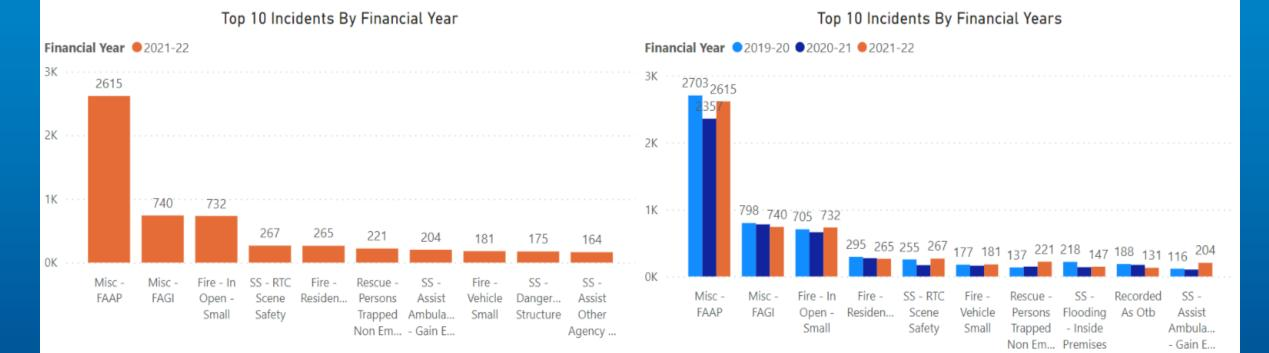


Top 10 Incidents By Financial Year

Incident Type	Financial Year -2021-2022	2022/21 Compared to 2020/21 diff %	Financial Year -2020-2021	2020/21 Compared to 2019/20 diff %	Financial Year -2019-2020	2022/21 Compared to 2019/20 diff %
Misc - FAAP	2615	10.95%	2357	-12.80%	2703	-3.26%
Misc - FAGI	740	-5.01%	779	-2.38%	798	-7.27%
Fire - In Open - Small	732	10.57%	662	-6.10%	705	3.83%
Fire - Residential	264	-2.94%	272	-5.88%	289	-8.65%
SS - RTC Scene Safety	240	52.87%	157	-29.60%	223	7.62%
Rescue - Persons Trapped Non Emergency	217	50.69%	144	7.46%	134	61.94%
Fire - Vehicle Small	178	11.25%	160	-8.05%	174	2.30%
SS - Flooding - Inside Premises	146	5.80%	138	-36.11%	216	-32.41%
Recorded As Otb	131	-24.71%	174	-6.95%	187	-29.95%
	1	-87.50%	8	Infinity		Infinity
Total	5264	8.51%	4851	-10.65%	5429	-3.04%



Top 10 Incident Types



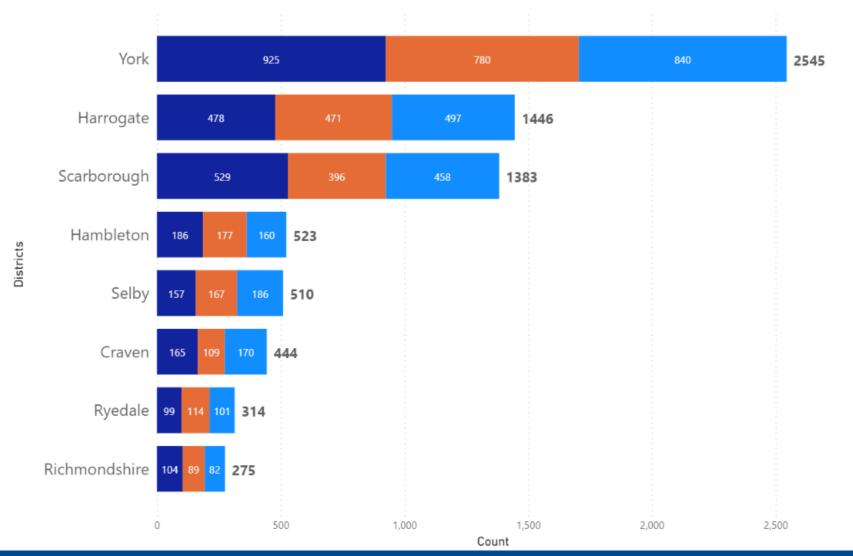
Data totals for the financial year 2021-2022

Data totals for the 3 financial years 2019-2020, 2020-2021 and 2021-2022



Financial Years - False Alarm From Automatic Fire Alarms

Financial Year • 2019-20 • 2020-21 • 2021-22



False Alarm From Automatic Fire Alarm

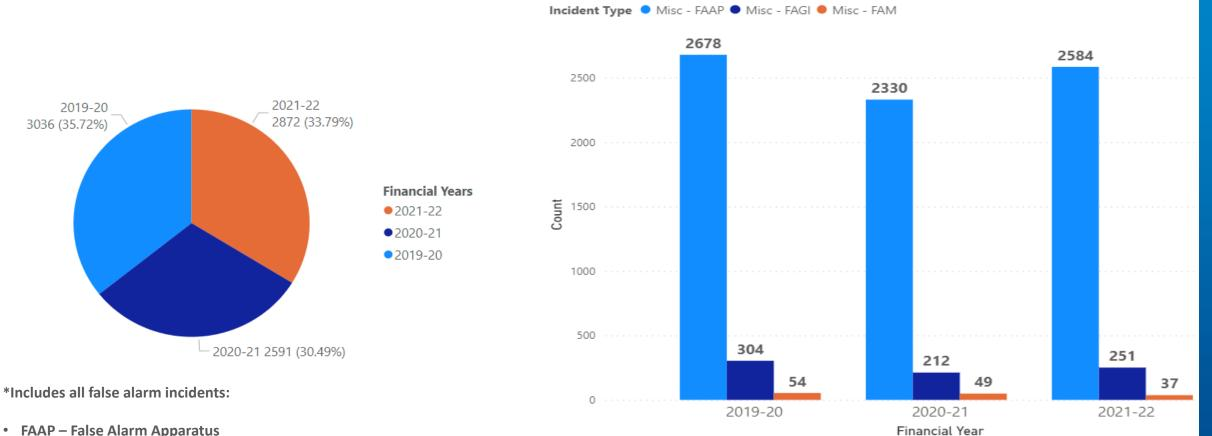


Total False Alarms From False Alarm Apparatus (Auto Fire Detection Systems) 1 April 2019 - 31 March 2022



Breakdown of False Alarms By Financial Years





- FAAP False Alarm Apparatus •
- FAGI False Alarm Good Intent
- FAM False Alarm Malicious

FAM - False Alarm Malicious

FAGI - False Alarm Good Intent

FAAP - False Alarm Apparatus (Auto Fire Detection Systems)

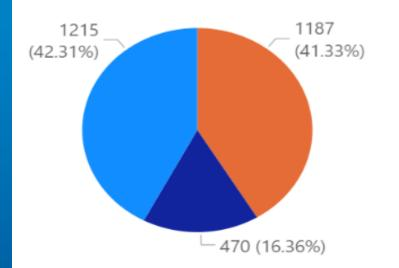
Breakdown of False Alarms April 2021 – March 2022 Broken Down By Property Category

Property Category

Other Residential

Residential



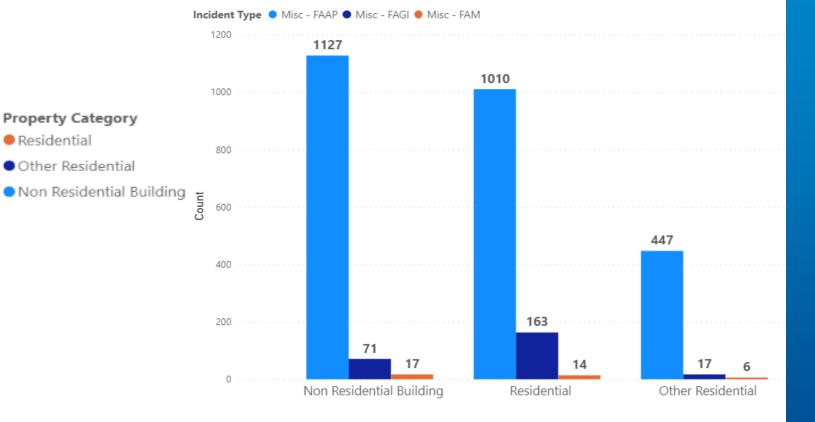


*Total 2872: 2021 – 2022 Financial Year:

Residential Total = 1187 Non-Residential = 1215 Other Residential = 470

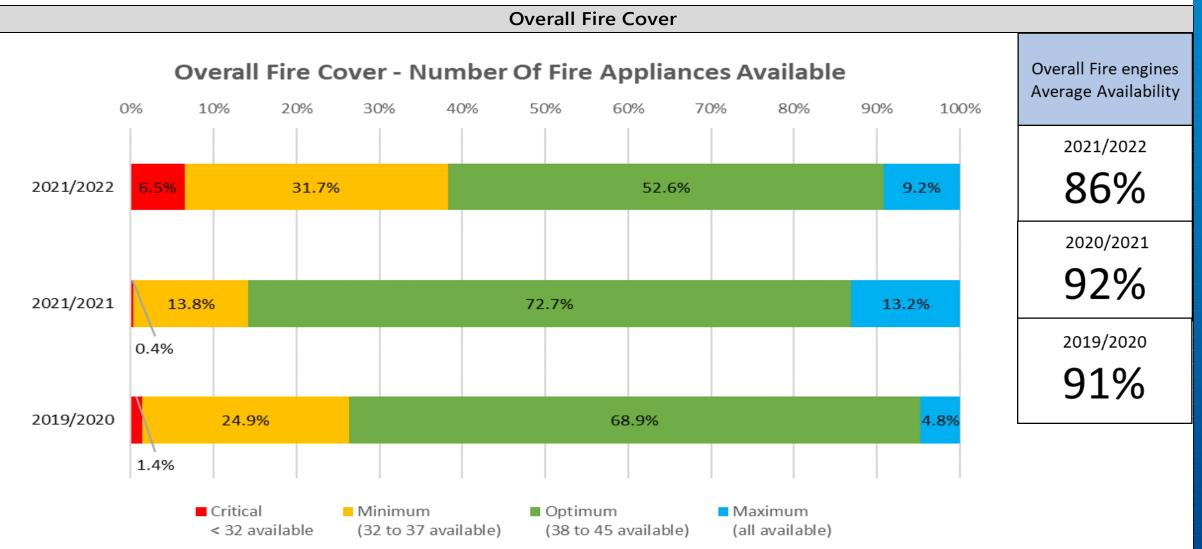
*Includes all false alarm incidents:

- FAAP False Alarm Apparatus
- FAGI False Alarm Good Intent
- FAM False Alarm Malicious



FAAP - False Alarm Apparatus (Auto Fire Detection Systems) FAGI - False Alarm Good Intent FAM - False Alarm Malicious







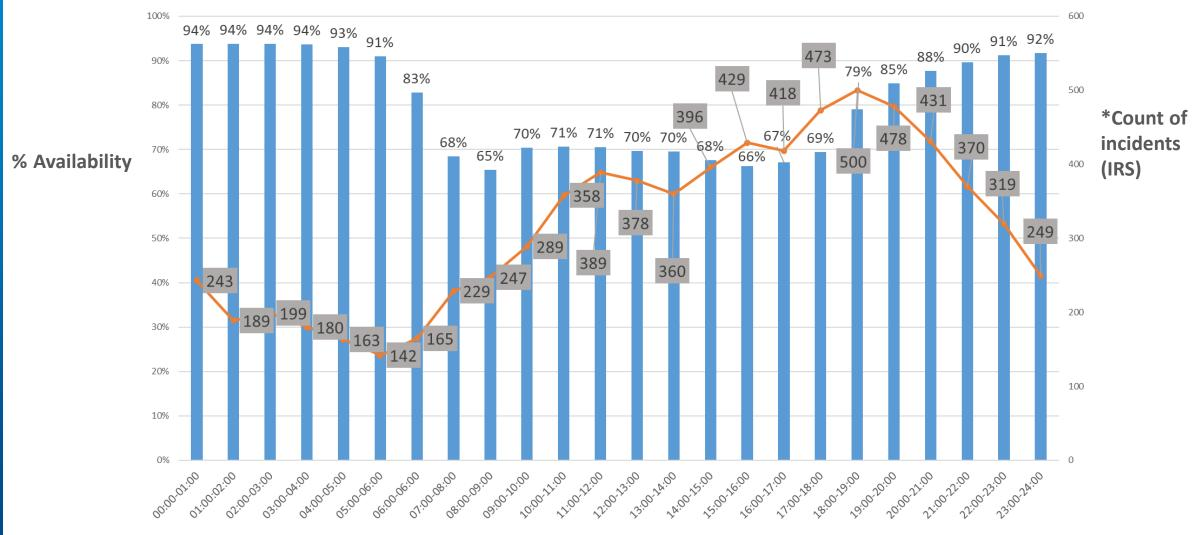
					A	vai	lab	ility	y O	ver	vie	w C	Of C)n-o	call	St	atic	ons	(P	ost	Со	vei	r m	ove	es)	-	Fina	anc	ial	Yea	ars				
Yearly /	Aver	age /	Availa	abilit	:y (%	6)	•		•			Availa	ability	/ 21/	22	<i>f</i>	Avera	ige A	vaila	bility	21/2	22	• Pr	revio	us Av	/erag	ge Av	ailab	ility 2	20/22	1)n Call Fir verage A		
90.00		•					_	•				•		•					•				•	•			•	•				_	2021/	/2022	
80.00				•						•	•						•				•	•		_	•					•	•		79	%	
60.00 — · 50.00 — ·																													•				2020/ 86		
30.00 — 1 20.00 — 1 10.00 — 1																																	2019/ 82	/2020 %	
Acomb	Bedale	Bentham	Boroughbridge	Colburn	Danby	Easingwold	Filey	Grassington	Hawes	Helmsley	Huntington On-Call	Kirkbymoorside	Knaresborough	Leyburn	Lythe	Malton On-Call	Masham	Northallerton On-Call	Pickering	Reeth	Ripon On-Call	Robin Hoods Bay	Selby On-Call	Settle	Sherburn	Skipton 1	Skipton 2	Stokesley	Summerbridge	Tadcaster On-Call	Thirsk				

Data source: Availability Data Spreadsheet and IRS (Incident reporting system)

Data refreshed 9th May 2022

On-Call Appliance Average (Financial Year 2021-2022) Availability %





Hour of day

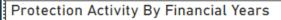
Data source: CFRMIS (Community Fire Risk Management Information System) database Data refreshed: 6th May 2022

Protection Activity Completed Jobs

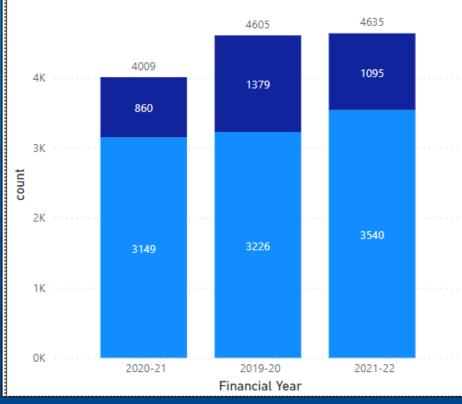


NORTH YORKSHIRE FIRE & RESCUE SERVICE

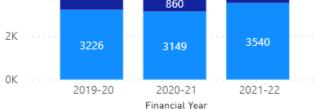
Regulatory Activity twelve calendar months											
ProtectionGroup	Craven and Harrogate	Hambleton and Richmondshire	Scarborough and Ryedale	York and Selby	Total						
Regulatory Activity	1406	607	1873	2068	5954						
Statutory & Non Statutory Consultations	1904	249	1737	1280	5170						
Guidance & Advisory	985	261	489	390	2125						
Total	4295	1117	4099	3738	13249						



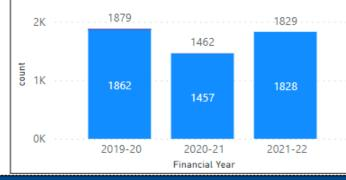








Statutory & Non Statutory By Financial Years Staff Type • Fire Safety Specialist Officer • Operational Staff





Regulatory Activity By Financial Years

Staff Type
Fire Safety Specialist Officer
Operational Staff



Data source: CFRMIS (Community Fire Risk Management Information System) database Data refreshed: 18th May 2022

Prevention Activity Completed Jobs



