

Public Accountability Meeting

October 2022

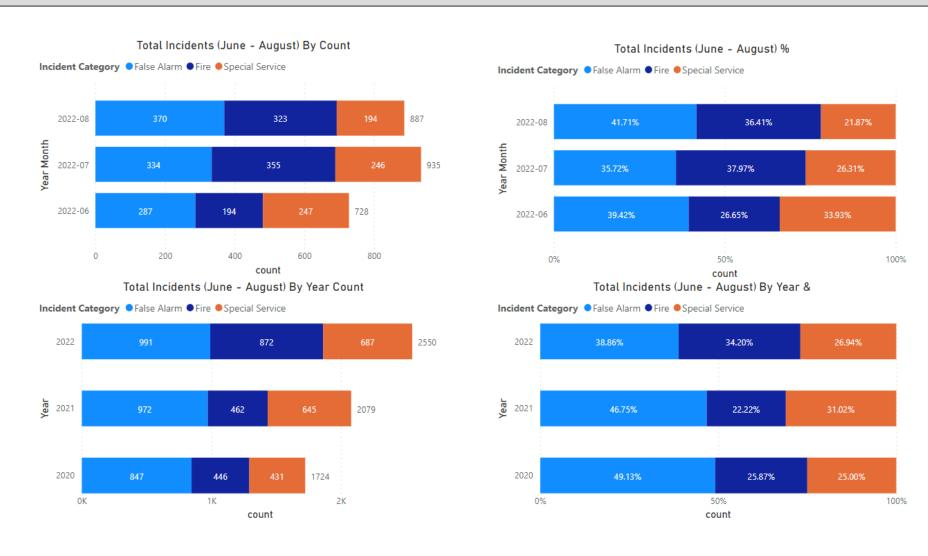
Reporting (2022 - June – August)

Data source: IRS (Incident reporting system)

Data refreshed: 10th October 2022



Incidents Overview

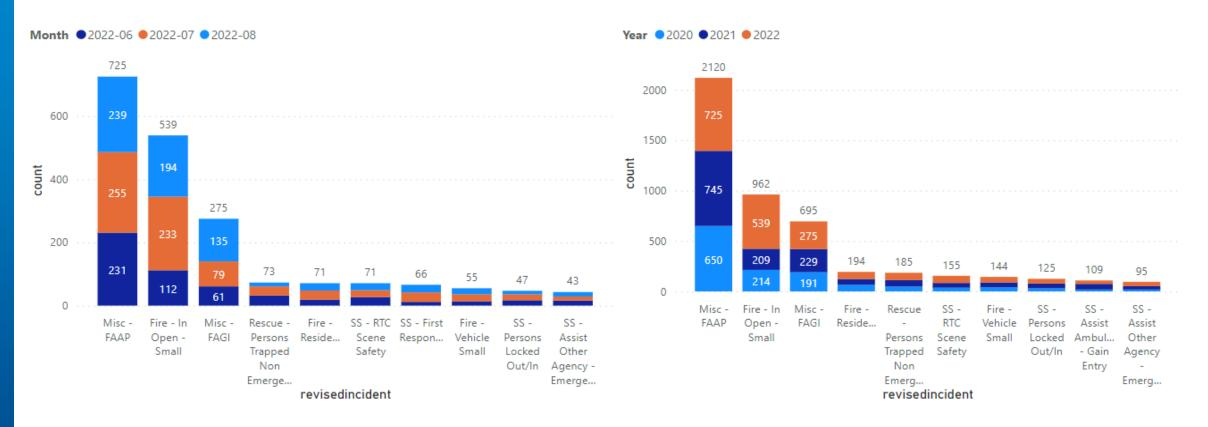


Data source: IRS (Incident reporting system)

Data refreshed: 10th October 2022



Top 10 Incident Types



Data totals for June – August 2022

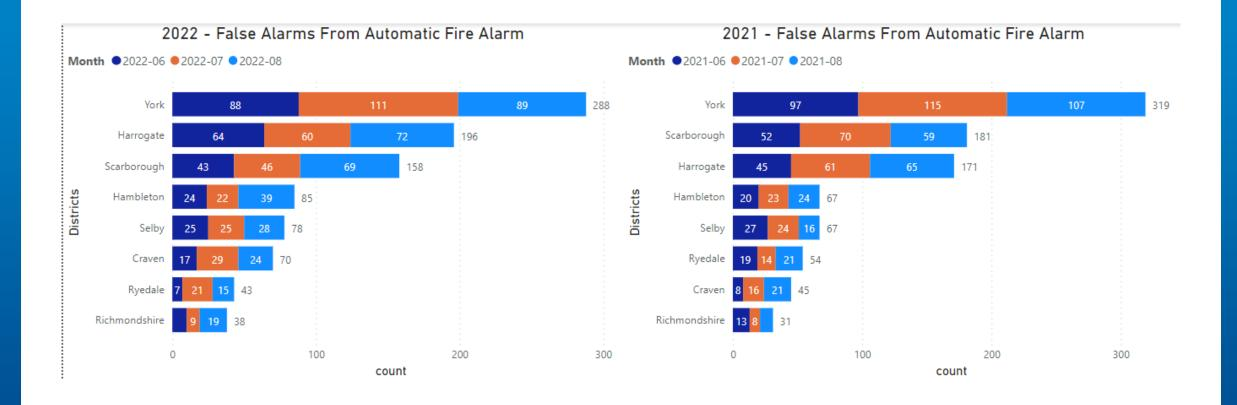
Data totals for June – August 2020, 2021 and 2022

Data source: IRS (Incident reporting system)

Data refreshed: 10th October 2022

False Alarm From Automatic Fire Alarm





Data source: IRS (Incident reporting system)
Data refreshed: 10th October 2022

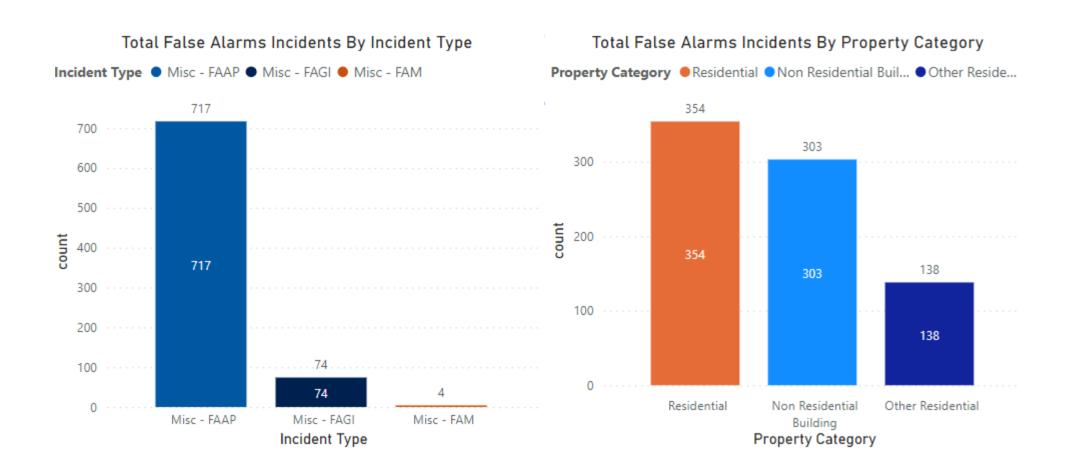
Incident date range – From 1st June 2022 To 31st August 2022 **Breakdown of False Alarms – Month View**



FAAP - False Alarm Apparatus (Auto Fire Detection System)

FAGI - False Alarm Good Intent

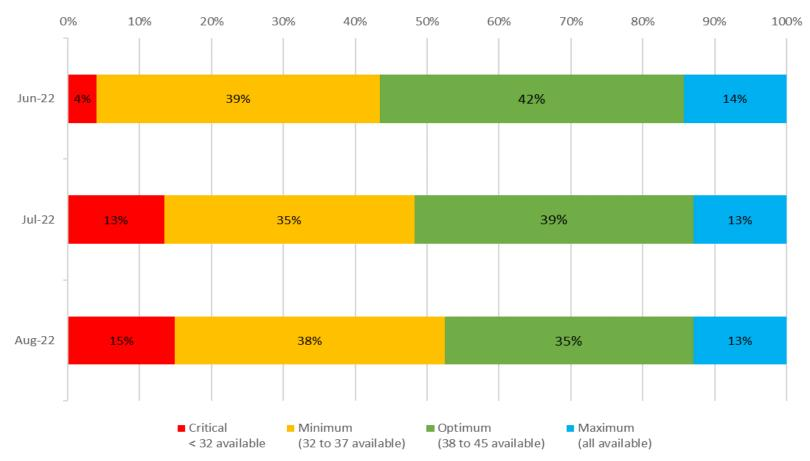
FAM - False Alarm Malicious





Overall Fire Cover





On Call Fire Engines Average Availability

June 2022

75%

July 2022

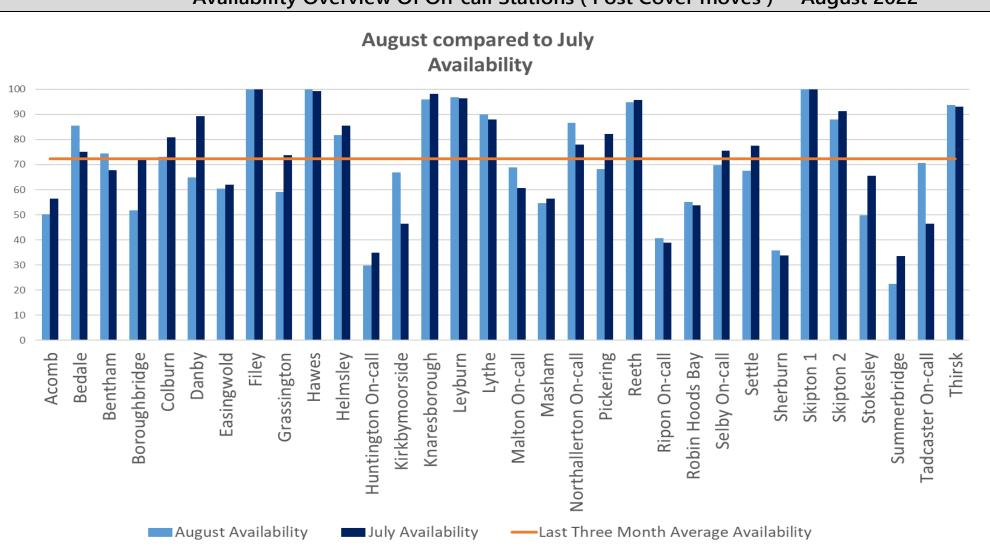
72%

August 2022

70%



Availability Overview Of On-call Stations (Post Cover moves) – August 2022



On Call Fire Engines Average Availability

June 2022

75%

July 2022

72%

August 2022

70%

Data source: CFRMIS

(Community Fire Risk Management Information System) database

Data refreshed: 10th October 2022

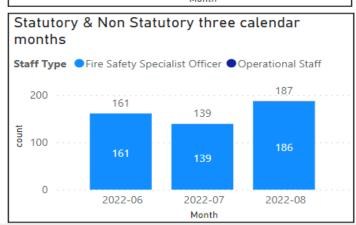
Protection Activity Completed Jobs



Protection Activity Three calendar months								
Craven and Harrogate	Hambleton and Richmondshire	Scarborough and Ryedale	York and Selby	Total ▼				
199	109	166	228	702				
197	41	141	108	487				
71	34	67	22	194				
467	184	374	358	1383				
	Craven and Harrogate 199 197 71	Craven and Harrogate Hambleton and Richmondshire 199 109 197 41 71 34	Craven and Harrogate Hambleton and Richmondshire Scarborough and Ryedale 199 109 166 197 41 141 71 34 67	Craven and Harrogate Hambleton and Richmondshire Scarborough and Ryedale York and Selby 199 109 166 228 197 41 141 108 71 34 67 22				











Data source: CFRMIS

(Community Fire Risk Management Information System) database

Data refreshed: 10th October 2022

Prevention Activity Completed Jobs



Prevention Activity In The last Three Calendar Months								
Campaign Group	Craven and Harrogate	Hambleton and Richmondshire	Scarborough and Ryedale	York and Selby	Total ▼			
Safe & Well	333	209	327	342	1211			
Home Safety	65	64	55	238	422			
Youth	65	42	23	50	180			
Water Safety	68	17	15	13	113			
Road Safety	45	17	20	15	97			
Wild Fire	20	7	14	6	47			
Electrical Safety	3				3			
Total	599	356	454	664	2073			

