

Public Accountability Meeting

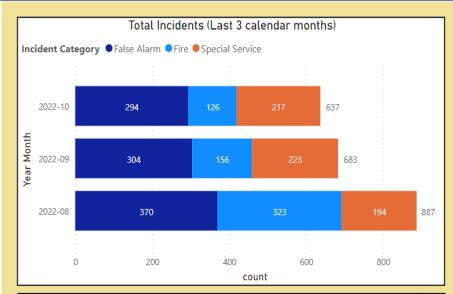
December 2022

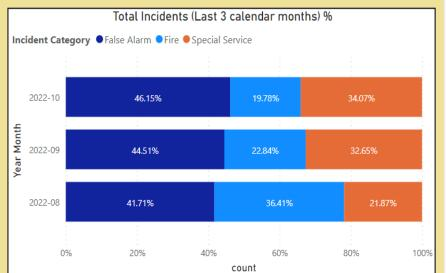
Reporting (2022 - August – October)

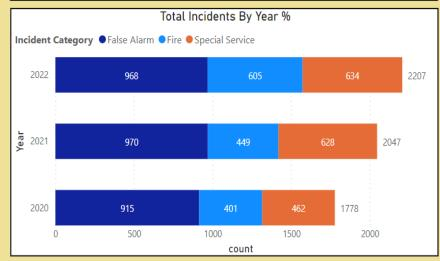
Data refreshed: 8th December 2022

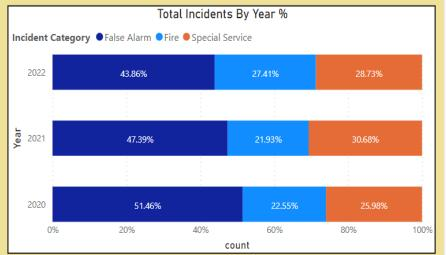


Incidents Overview





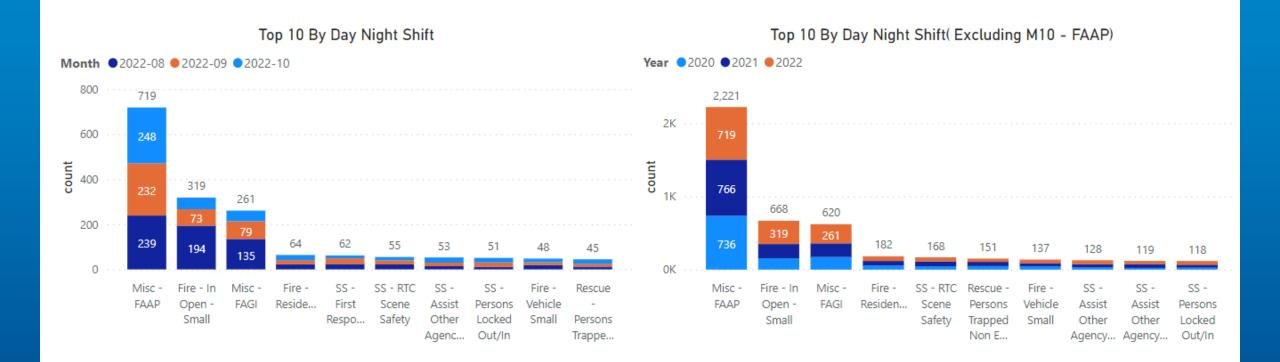




Data refreshed: 16th December 2022



Top 10 Incident Types



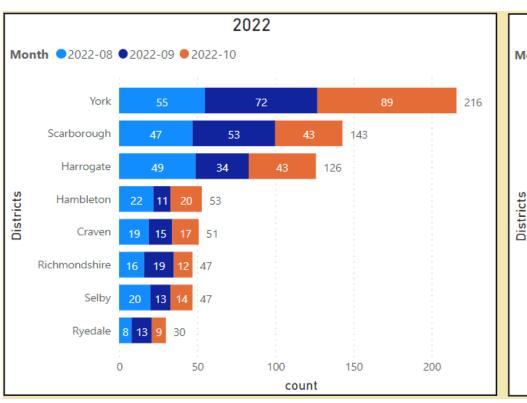
Data totals for August – October 2022

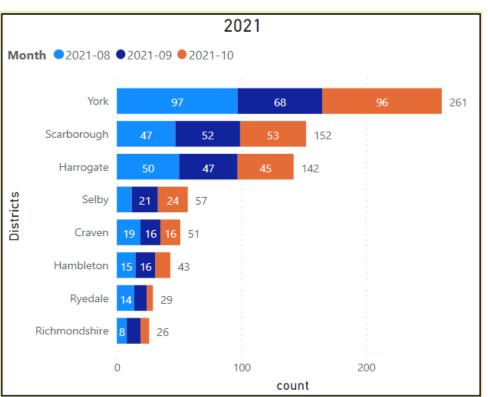
Data totals for August – October 2020, 2021 and 2022

Data refreshed: 8th December 2022

False Alarm From Automatic Fire Alarm





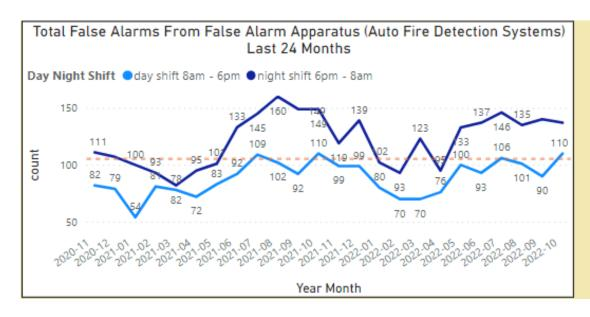


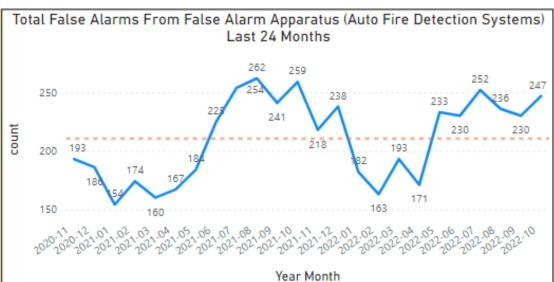
Incident category – False Alarm Revised Incident Type – False Alarm Apparatus

Data refreshed: 16th December 2022



False Alarm From Automatic Fire Alarms





Incident category – False Alarm Revised Incident Type – False Alarm Apparatus Data source: IRS (Incident reporting system)
Data refreshed: 16th December 2022

Incident date range – From 1st August 2022 To 30th October 2022 **Breakdown of False Alarms**



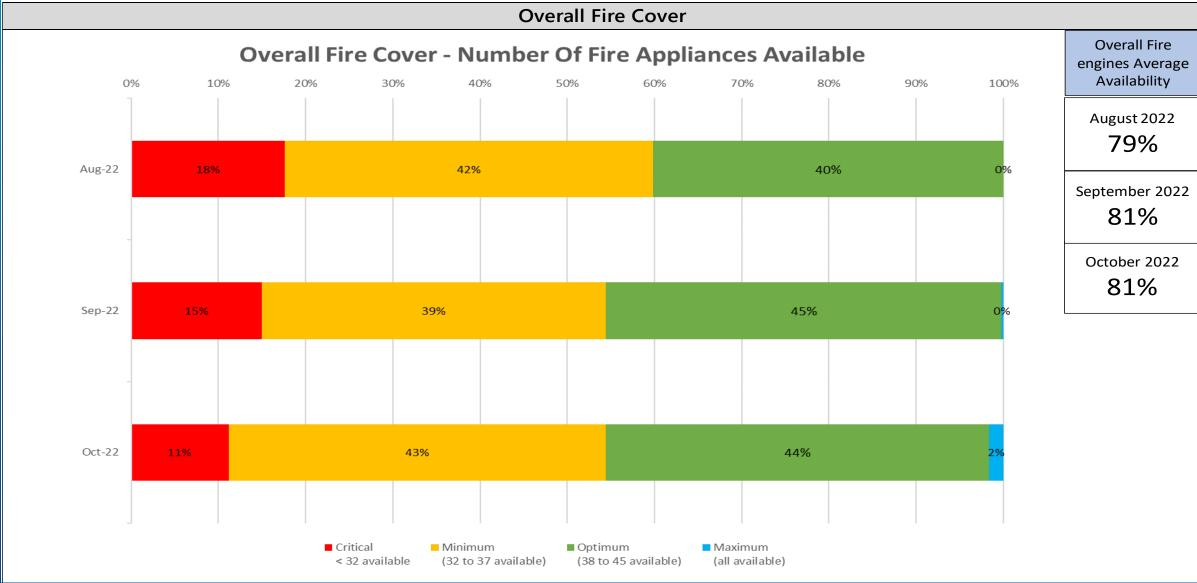
FAAP - False Alarm Apparatus (Auto Fire Detection System)

FAGI - False Alarm Good Intent

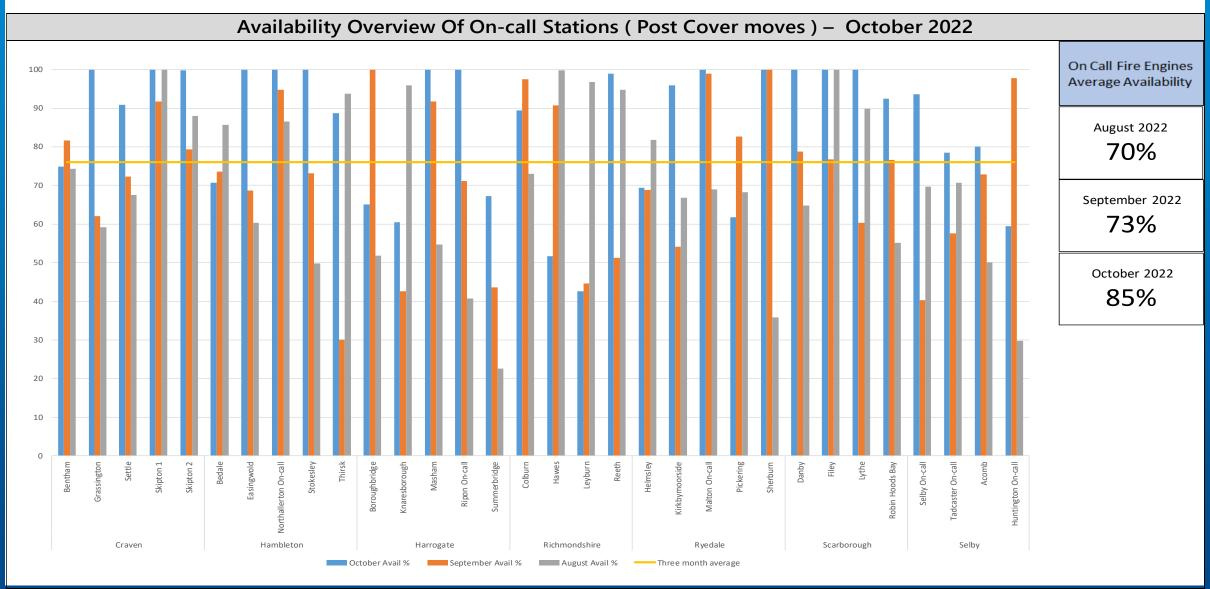
FAM - False Alarm Malicious





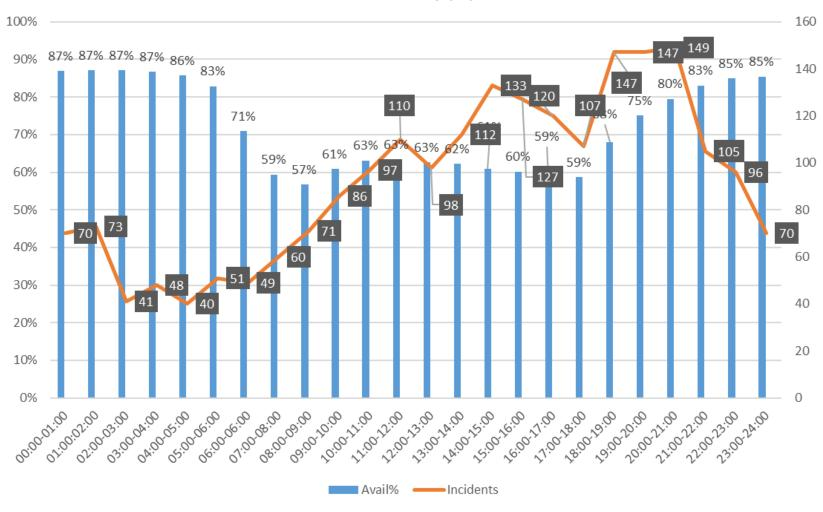








On-call appliance average (2022 - From 1st August To 31st October) Availability (%)



Data source: CFRMIS

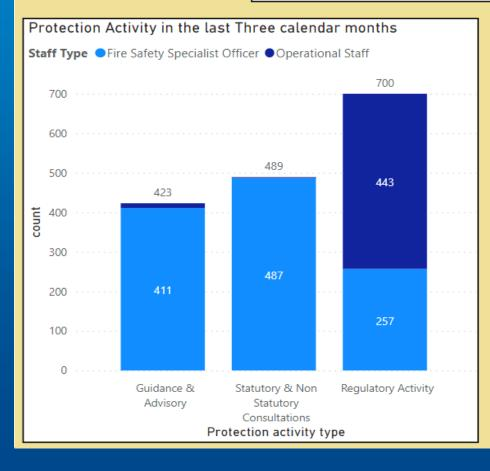
(Community Fire Risk Management Information System) database

Data refreshed: 8th December 2022


Protection Activity Completed Jobs

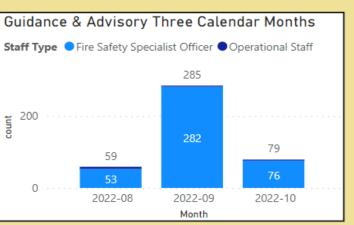


Protection Activity Three Calendar Months									
ProtectionGroup	Craven and Harrogate	Hambleton and Richmondshire	Scarborough and Ryedale	York and Selby	Total ▼				
Regulatory Activity	167	93	189	251	700				
Statutory & Non Statutory Consultations	156	74	169	90	489				
Guidance & Advisory	126	69	178	50	423				
Total	449	236	536	391	1612				











Data source: CFRMIS

(Community Fire Risk Management Information System) database

Data refreshed: 8th December 2022

Prevention Activity Completed Jobs



Prevention Activity In The last Three Calendar Months								
Campaign Group	Craven and Harrogate	Hambleton and Richmondshire	Scarborough and Ryedale	York and Selby	Total ▼			
Safe & Well	356	259	315	255	1185			
Youth	83	30	21	32	166			
Road Safety	64	23	28	6	121			
Water Safety	20	9	11	11	51			
Wild Fire	8	4	2	3	17			
Electrical Safety	6				6			
Total	537	325	377	307	1546			

